

# Agenda CAC

Citizens Advisory Committee GMD Planning & Regulation Conf. Room 609/610 2800 N. Horseshoe Drive Naples, FL 34104

# This is an in-person meeting

April 25, 2022, 2:00 PM

- 1. Call to Order
- 2. Roll Call
- 3. Approval of the Agenda
- 4. Approval of the March 28, 2022 Meeting Minutes
- 5. Open to Public for Comments Items Not on the Agenda
- 6. Agency Updates
  - A. FDOT
  - B. MPO Executive Director
- 7. Committee Action
  - A. Endorse FY 2022/23- 2023/24 Unified Planning Work Program (UPWP)
  - B. Endorse Updated SUN Trail
    Alignment for the Florida Greenways
    and Trails System Map

### 8. Reports & Presentations\*

- A. Everglades City Sidewalk & SR 90 at Oasis Visitor Center Project Presentation
- B. Update on Draft 2022 TRIP Priorities
- C. Update on Draft FY 2023-2027 Transportation Improvement Program (TIP)
- 9. Member Comments
- 10. Distribution Items
  - A. Administrative Modification #4 to the FY2022-2026 TIP
- 11. Next Meeting Date

May 23, 2022

12. Adjournment

\*May Require Committee Action

#### **PLEASE NOTE:**

The meetings of the advisory committees of the Collier Metropolitan Planning Organization (MPO) are open to the public and citizen input is encouraged. Any person wishing to speak on any scheduled item may do so upon recognition of the Chairperson. Any person desiring to have an item placed on the agenda should contact the MPO Director at least 14 days prior to the meeting date. Any person who decides to appeal a decision of the advisory committee will need a record of the proceedings pertaining thereto, and therefore may need to ensure that a verbatim record of the proceeding is made, which record includes the testimony and evidence upon which the appeal is to be based. In accordance with the Americans with Disabilities Act, any person requiring special accommodations to participate in this meeting should contact the Collier Metropolitan Planning Organization 72 hours prior to the meeting by calling (239) 252-5814. The MPO's planning process is conducted in accordance with Title VI of the Civil Rights Act of 1964 and Related Statutes. Any person or beneficiary who believes that within the MPO's planning process they have been discriminated against because of race, color, religion, sex, age, national origin, disability, or familial status may file a complaint with the Collier MPO Title VI Specialist Ms. Anne McLaughlin (239) 252-5884 or by email at: anne.mclaughlin@colliercountyfl.gov, or in writing to the Collier MPO, attention: Ms. McLaughlin, at 2885 South Horseshoe Dr., Naples, FL 34104.

# CITIZENS ADVISORY COMMITTEE of the COLLIER METROPOLITAN PLANNING ORGANIZATION MEETING MINUTES

March 28, 2022 2:00 p.m.

#### 1. Call to Order

Ms. Middelstaedt called the meeting to order at 2:00 p.m.

#### 2. Roll Call

Ms. Bates called the roll and confirmed a quorum was present.

#### **CAC Members Present**

Neal Gelfand Karen Homiak Dennis DiDonna Fred Sasser Elaine Middelstaedt Rick Hart [arrived 6A] Josh Rincon [arrived 6B]

#### **CAC Members Absent**

Robert Phelan Katelyn Harrington

#### **MPO Staff**

Anne McLaughlin, Executive Director Brandy Otero, Principal Planner Scott Philips, Principal Planner Danielle Bates, Administrative Assistant

#### **Others Present**

Wally Blain, Benesch Lorraine Lantz, Collier County Transportation Planning Michael Tisch, Collier County Transportation Planning Alex Showalter, PTNE Jacob Stauffer, MV Transit Victoria Peters, FDOT

#### 3. Approval of the Agenda

Ms. Homiak moved to approve the agenda. Mr. Gelfand seconded. Carried unanimously.

#### 4. Approval of the February 28, 2022 Meeting Minutes

Ms. Homiak: Add Lorraine Lantz to the others present list.

*Mr. Sasser* moved to approve the February 28, 2022 meeting minutes as amended. *Mr. Gelfand* seconded. Carried unanimously.

#### 5. Public Comments for Items not on the Agenda

None.

#### 6. Agency Updates

#### A. FDOT

**Ms. Peters:** We're working on the Collier joint certification. The MPO and FDOT get jointly certified each year on following processes, statutes, invoices, and it puts out a risk assessment. Collier MPO did great, and the risk level was low, they always meet deadlines. They are working on the SR 29 and SR 82 Roundabout, one more section to complete. Looking to have it completed by the end of the summer. Old 41 runs along the boundary line of Lee and Collier Counties and they are doing a PD&E study for the widening. Public meeting will be held on April 14. Will send meeting information to committee.

**Mr. DiDonna:** Will they notify or send out a mailer or put up a sign? That's important to us. That whole corridor and Veterans Memorial Parkways that cuts across Old 41 and connects to US 41. We want to go east that's what we want to accomplish. Old 41 is a mess, it backs up significantly.

**Ms. Peters:** They normally do notify, I'll circle back to the people who do that. Bonita is interested in this section. There are some alternatives they can look at, and they've spent a long time discussing this. It is always good to go to the meetings. The displays are informative. You are welcome to contact the Project Manager.

#### **B. MPO Executive Director**

**Ms. McLaughlin:** We will send that flyer to all the CAC members; it is important to note it is an FDOT led project that does include Lee MPO and us.

#### 7. Committee Action

#### 7.A. Endorse Congestion Management Process (CMP) 2022 Update

**Ms. Otero:** Our consultant is here, Wally Blain, with Benesch (formerly Tindale Oliver). They were hired to update the Congestion Management Process (CMP) Update. The Congestion Management Committee (CMC) is the main driving force, and they have endorsed it. This folded in the Trans System Performance Report.

**Mr. Blain:** Presented PowerPoint in the agenda packet. Those of you on the Committee a couple years ago would remember the Transportation System Performance Report (TSPR) which had some suggestions and updates. We are looking for you to endorse this document. We have met with the CMC several times. We've also discussed next steps with the CMC. The CMP is an 8-step process set by the Federal Highway Administration. We want to look at all strategies not just roadway widening. We've tried to mimic each of those steps in the Update. In 2017 the CMP was last updated. There was one overarching goal, driven by volume versus capacity. There are also other measures that we can use to

address congestion. Do we have places around schools? Are there places that are congested but reliable or are there places that are unreliable. We've integrated those items and reliability measures. We did not update the data, when it is updated next there will be consistency. We used the 8-steps to guide the document. This is planned for the MPO Board in April. When the baseline conditions were done, we looked at the top locations for congestion. We want to talk about what causes the congestion, what are potential strategies, and what are activities already underway to mitigate that congestion. We presented some of the data to the CMC. We are working through the fact sheets for the 10 corridors. We are also looking to do a County-wide origin-destination study that should have final result in July.

**Mr. Gelfand:** We live in a highly seasonal area, do you sample at different points in the year, how is congestion/when is congestion defined?

**Mr. Blain:** Traditionally it is the average demand in a year, many months out of the year the system can handle off season traffic, it is efficient. We are using those measures, what is the traditional capacity-based congestion. We're also looking at average travel speeds, you have differences on the road itself too. One of the things we're adding is where specific bottlenecks occur. This uses data that has the month and day grid to see averages that change seasonally and hourly. It is difficult but we're going to present and report on it.

Mr. DiDonna: Is there a thought that when you do a traffic study in and out of season?

**Mr. Blain:** Collier County traffic counts are taken 4 times a year, those are used to create an average. Collier County makes sure they have studies from peaks and off peak more than other communities. Everything we do in planning is an average condition. We cannot afford to adjust it to the worst 15 minutes of the year.

Mr. DiDonna: The average lowers the situation we have in January.

Mr. Gelfand: Are there any communities that shoot for the 75<sup>th</sup> percentile instead of the average?

Mr. Blain: There are many planning factors, we use the K Factor. There are permanent counters that run all year. And they find the  $100^{th}$  highest hour and that's what we shoot for.

**Mr. Rincon:** The one lane at the roundabout at SR 29 and SR 82 in Immokalee has made traffic worse.

**Ms. Peters:** The backup is due to the construction of the roundabout. It will get better as construction completes. General congestions will be alleviated when it's completed. The project should be done end of summer or earlier.

**Mr. Blain:** During the System Performance Report analysis corridors were identified in tiers. As we moved forward, we consolidated them into 10 corridors. Some of them are longer like Immokalee Road. There are things the County is already doing to alleviate pressure on these roads. We want it to be informative and say this is what is causing congestions but also what options are there that can be prioritized for funding and letting the public know about some of the studies that have already been done. We want it to be concise. The CMC talked about some of the metrics to include. We have methodology

for the cost of delay. We also talked about how to show that data with the CMC. We will take draft fact sheets in May, take it back in July, and then you will see it in August. We ask for an endorsement.

**Mr. Sasser:** In one of the tables a project set up in the past, preemption at signals in Naples, is that ambulances?

**Ms. Peters:** Yes, firetrucks, ambulances, etc.

*Mr. Rincon* moved to Congestion Management Process (CMP) 2022 Update. *Mr. Hart* seconded. Carried unanimously.

# 7.B. Review & Comment on the Draft FY 2023-27 Transportation Improvement Program (TIP) Narrative

**Ms. McLaughlin:** We have been revising the narrative to the TIP and updating it for fiscal years 2023-2027. It is revised every year to update dates and annual reporting, newly adopted plans, project evaluation criteria, and we pull the prior year's priority lists, and new state and federal guidance. We moved the acronyms to the front. Mr. Philips included an executive summary and a description of the new federal appropriation bill, the Bi-Partisan Infrastructure Law. We have grouped funding categories. We also deleted extraneous text. There is a brief description of the consolidation planning grant and we removed mention of joint Collier and Lee SIS priorities. The proposed changes are provided in a strikethrough-underline copy. We will bring the entire TIP to the April meeting. We expect to take it to the Board for review in May and adoption in June. There is no action required.

**Ms. Homiak:** Page 72 of the packet, "the legislation introduced new competitive that require further" something?

**Mr. Philips:** We will add the details in, it should be guidance.

**Ms. Homiak:** Page 77, 18 of the documents, the listing there, it would be better to name the street than the apartments.

Ms. Peters: FDOT tends to use roadways not landmarks.

**Ms.** McLaughlin: We will investigate it.

**Mr. Philips:** That is how it was described in the work program, but we can work with FDOT to change the name to the street name.

Ms. Homiak: Page 51 of the document, 4th bullet fiscal year has an extra digit.

**Ms. Middelstaedt:** There was a waking line not a walking line, I think on page 37.

**Mr. Sasser:** Page 94, there are two projects listed for 2036, two connector roads, what other new interchange is being planned? I know about Everglades but I'm not sure what the other one would be.

**Ms. Middelstaedt:** Didn't we look at an interchange at Vanderbilt?

**Ms. McLaughlin:** FDOT tends not to approve partial interchange, but it was something we looked at once, it is in the unfunded needs list. If we ever did the Everglades extension we would need a connecting road to the next major road, we did not want to say it would be Everglades Boulevard, it would be done in two locations. Send your comments to Ms. McLaughlin:

#### 7.C. Endorse 2022 Transit Priorities

**Ms. Otero:** These priorities were drafted by PTNE, they are consistent with 2021 priorities, but they include the addition of the new Immokalee Transfer Facility Building and the new Maintenance Facility building. This is in accordance with transit asset management. It will be provided to FDOT, however the list is not just for SU funding, any time they have funding for transits projects they pull form this list.

**Mr. DiDonna:** Is there ever available to the public information like ridership and load factor? If its low, they could use smaller busses.

Ms. Otero: Buses may appear empty, but it changes, they may have just dropped people off.

**Mr. Showalter:** We have the ridership information, it's not on the website, but we can pull it. There is a server developed by IT that has ridership in different tabs so once that it fleshed out, we can release that. We don't have it laid out for load factor yet.

**Mr. Gelfand:** At a meeting a few years ago, they had that data and compared it to Lee and other systems. They have it but how easy is it to access?

**Mr. Showalter:** It takes flushing out for the ridership data and time of day.

**Mr. DiDonna:** Is the load factor higher in the winter than in the summer?

**Mr. Showalter:** There is not a big difference in ridership in and out of season.

**Ms. Otero:** We can request a presentation on the system, but we can't ask them to start with brand-new data. I'll see what data they have available.

Ms. Homiak moved to endorse 2022 Transit Priorities. Mr. Hart seconded. Passed unanimously.

#### 7.D. Endorse 2022 Bike-Ped Project Priorities

**Mr. Philips:** Requesting the committee endorse these projects, the BPAC endorsed these in January. There are consistent with the LRTP and the Bike-Ped Master Plan, and the total cost is \$7.4 million.

**Ms. McLaughlin:** Wanted these presentations to show what thought went into these priorities. The BPAC spent a significant amount of time on this.

Mr. Tisch: Presented PowerPoint. We put together a project for each Commissioner District. District 1 is the Naples Manor area, we've identified 2 streets, Confederate Drive and McCarthy Street. These add to the existing sidewalk network in Naples Manor, address safety needs. Each project in every district was chosen because it's located within environmental justice communities, these projects address safety, provide connectivity, and are close to schools and parks. In District 2, in the Naples Park area, a sidewalk is proposed on 111th Street. In Naples Park, Collier County Utilities is replacing water and sewer lines and leaving a 5'-wide flat surface for sidewalks, which saves money. Additionally, sidewalks are proposed on 106th, 108th, and 109th. We've done a number of these in the past to fill in sidewalks in this community. There were several pedestrian and cyclist crashes in the area. The last project is on Vanderbilt Beach Road; there are existing facilities, but because this area has a high utilization volume, we're looking to expand the 6-foot sidewalk to a 10-foot multiuse pathway. In District 3 we used the [Golden Gate] Community Walkability Study done there; sidewalks are proposed on 23<sup>rd</sup> Street and 45<sup>th</sup> Street to connect to existing sidewalks. They are in-fill projects to expand the network for the residents, there are also parks and schools nearby. For District 4, we worked with the Bayshore Community Redevelopment Agency (CRA) to see what they needed most [based on their master plan]. The projects provide infill for existing sidewalks and greater walking opportunities. In District 5 we worked with the Immokalee CRA to identify locations; there is high utilization of people walking but there are not sidewalks. There is a great need here.

Mr. Sasser: Does the sidewalk on McCarthy cross the road to have fewer interruptions?

**Mr. Tisch:** Yes, we look at the constructability and chose cheaper options especially with drainage and the like.

Mr. Gelfand: The Naples Parks ones are ones that don't have any sidewalks now, right?

Mr. Tisch: Correct.

**Mr. Gelfand:** What justifies having a sidewalk on both sides on Vanderbilt Drive?

**Mr. Tisch:** It's the high utilization, I've been doing bike-ped for 20 years and this is the most utilization I've seen.

Mr. DiDonna: Are you going to put cross walks in? There are none until you get to 111th.

**Mr. Tisch:** Because of Right-of-Way (ROW) restrictions it will likely end at 108<sup>th</sup>/109<sup>th</sup> and there will be a crosswalk there, and may be something like a hybrid pedestrian beacon, and we intend to enhance the pedestrian crossing on Bluebill Avenue.

**Mr. Gelfand:** Are all these sidewalks on public, County ROW or private?

**Mr. Tisch:** It must be done within County owned ROW; the funds cannot be spent to acquire ROW.

Mr. DiDonna: Are there statistics of crashes on those streets.

**Mr. Tisch:** That is part of the backup provided to Ms. McLaughlin. There have been close to 20 rashes with bikes and pedestrians with crashes in Naples Park for the past few years.

**Mr. Hart:** What are the pedestrian crosswalks? They aren't lights, are they?

Mr. Tisch: It depends but it would be at intersections.

**Mr. Hart:** Is it just striping?

Mr. Tisch: Yes?

**Mr Hart:** If it is at a signal would those be audible crosswalks.

**Mr. Tisch:** That would have to go through Traffic Ops. In Naples Park there would be a panel that lights up and illuminated the area.

**Ms. McLaughlin:** His advocacy the MPO will chip in a pay for an audible signal, to assist the visually impaired.

**Mr. Tisch:** If we're told there is a blind resident, we make more of an effort.

**Mr. Hart:** I know at least two blind people live in Naples Park. I know the best time to install them when they're building.

**Mr. Tisch:** This is just a midblock crossing that has the Rectangular Rapid-Flashing Beacons (RFFB).

Ms. McLaughlin: So much of the work for Everglades City is done by volunteers. Dayna Fendrick did a lot of work for these. I want to say on their behalf is that Everglades City is working on Phase 4 of their Bike-Ped improvements in the Bike-Ped Master Plan. The way the Bike-Ped Master Plan works is if a local government has approved a plan we incorporate it into our Bike-Ped Master Plan. How does an MPO weigh the relative merits of sidewalk projects in such a huge county area. So, we did a first cut of underserved services, proximity to schools and transit routes, we also look at timeliness for constructability, along with safety and connectivity. Both Camelia and Datura connect to the school. In additional to these two streets there is filling in a gap in sidewalks on CR 29 and the roundabout near City Hall.

**Ms. Middelstaedt:** These are close to my heart; I am very impressed with the volunteers. They put a lot of thought into this application. We were named a Trail Town a couple years ago which has led

to economic opportunities. We have a lot of visitors especially biking tourists. This will help the city. We have drainage projects which are why some are expensive, but we have the larger dotted line on the map and FDOT is extending that to the new Chokoloskee Bridge. It helps with safety for the kids. We are also a golf cart community, and they are not allowed on the larger streets. I've been on Marco Island and they're putting a 10-foot pathway on San Marco Road.

*Mr. Rincon* moved to endorse 2022 Bike-Ped Project Priorities. *Ms. Homiak* seconded. Passed unanimously.

#### 7.E. Endorse Amendment #5 to FY2022-2026 TIP and Authorizing Resolution

**Ms. McLaughlin:** This is an amendment for the TIP we are currently under. The TAC did endorse this morning. FDOT made the request to delete the 16<sup>th</sup> Street Bridge from Golden Gate Boulevard to Randall Boulevard, which is currently programed for construction in fiscal year 2022. It is important. It was assumed the project could use a design-build process, but FDOT changed their policy when they decided Local Area Projects could not use design-build. There's been a lot of work to try to keep it on the timeline. Part of the project is federal aid eligible, and some parts are not. It cannot enter in construction in 2022. The request from FDOT is to delete and re-requested. Secretary Nandam said they would program it when the work program opens for changes, and it would be funded in 2024 with SU funds. It is very critical for connectivity. We are asking the committee to endorse the amendment to delete the project for the time being.

**Ms. Middelstaedt:** We have an important project but until the funding people have their ducks in a row it must be deleted.

**Mr. Hart:** How do they get the funding in the future?

**Ms. McLaughlin:** It is an assurance which speaks to their good faith to make sure we have SU funds available.

**Ms. Peters:** When you work for a public entity to give that assurance/promise it's like when we hope the roll-forward happens each year. The Secretary assuring we'll do everything we can, and I've had lots of internal meetings. I will be programming it.

*Mr. Rincon* moved to endorse Amendment #5 to FY2022-2026 TIP and Authorizing Resolution. *Ms. Homiak* seconded. Passed unanimously.

#### 8. Reports and Presentations

None.

#### 9. Member Comments

**Mr. DiDonna:** What district is Logan Boulevard in? I went to a meeting, and they annexed a bit. In conversation with friends, I love roundabout, they're putting one on Logan in front of Old Cypress but there's a lot of traffic on Logan to get to I-75.

Ms. McLaughan: It is the boarder of Commissioner Solis and Commissioner Saunders Districts.

#### 10. Distribution Items

None.

### 11. Next Meeting Date

Meeting was adjourned at 3:35 p.m.

# EXECUTIVE SUMMARY COMMITTEE ACTION ITEM 7A

#### Endorse the FY2022/23 – 2023/24 Unified Planning Work Program (UPWP)

**OBJECTIVE:** For the committee to endorse the FY 2022/23 – 2023/24 Unified Planning Work Program (UPWP).

<u>CONSIDERATIONS</u>: The MPO is required to develop and submit to the Federal Highway Administration (FHWA) and the Federal Transit Administration (FTA) a two-year Unified Planning Work Program (UPWP) which serves as the resource and budgeting document for the MPO for the coming fiscal years beginning July 1<sup>st</sup>, 2022.

The focus for the upcoming fiscal year will be updating documents prior to the adoption of the 2050 Long Range Transportation Plan (LRTP) and beginning the update of the 2050 LRTP. In addition, the MPO will be reviewing and responding to information related to 2020 census data. The UPWP is shown in **Attachment 1**.

Since the document was brought to the committee as a draft, the following changes have been made:

- Added Federal Aid Program # and Financial Management # to Cover Page
- Added Public Transit Grant Agreement (PTGA) Contract # to Cover Page
- Revised Cost Analysis Certification forms
- Revised soft match language
- Removed references to 5303 throughout the document and replaced with 5305
- Removed \$100,000 of SU funding in FY 23 and \$100,000 in FY 24 from Task 4
- Updated total funding to reflect revised PL allocations
- Revised Task 4 budget tables to reflect changes in funding
- Revised Task 6 budget tables to reflect changes in funding
- Updated summary tables with revised allocations and soft match
- Updated Appendix B to include I-75 Masterplan Study
- Added UPWP comments and responses to Appendix D

A strikethrough/underline version of the revised document is available upon request. Pursuant to the MPO's Public Participation Plan, the process outlined below has been followed for the UPWP:

- Posted for review by the TAC and CAC;
- Public comment period announced on the MPO website; and
- Distributed via e-mail to applicable list-serve(s).

The comment period began on April 18, 2022 and ends with the MPO Board meeting on May 13, 2022.

**STAFF RECOMMENDATION:** That the committee endorse the FY 2022/23 – 2023/24 Unified Planning Work Program (UPWP).

Prepared By: Brandy Otero, Collier MPO Principal Planner

# **ATTACHMENTS:**

1. FY 2022/23 – 2023/24 UPWP





# COLLIER METROPOLITAN PLANNING ORGANIZATION BONITA SPRINGS (NAPLES), FL UZA

# UNIFIED PLANNING WORK PROGRAM FISCAL YEARS (FY) 2022/23-2023/24 July 1, 2022-June 30, 2024

This document was approved and adopted by the Collier Metropolitan Planning Organization on May 13, 2022

Council Member Paul Perry, MPO Chair

2885 Horseshoe Drive S. Naples, FL 34104 (239) 252-5814 Fax: (239) 252-5815 Collier.mpo@colliercountyfl.gov http://www.colliermpo.com

Federal Planning Fund Federal Aid Program (FAP) - # 0313-060-M Financial Management (FM) - # 439314-4-14-01 & 439314-4-14-02 FDOT Contract #

Federal Transit Administration (FTA) Section 5305(d) Funds Financial Management (FM) - # 410113 1 14 Contract #G1J00 Contract #G1V40 Contract #G2594

Prepared by the staff and the participating agencies of the Collier Metropolitan Planning Organization. The preparation of this document has been financed in part through grants from the Federal Highway Administration (CFDA Number 20.205), the Federal Transit Administration (CFDA Number 20.505), the U.S. Department of Transportation, under the Metropolitan Planning Program, Section 104(f) of title 23, U.S. Code, and from Local funding provided by Collier County, the City of Naples, the City of Marco Island, and the City of Everglades City. The contents of this document do not necessarily reflect the official views or policy of the U.S. Department of Transportation.

The MPO does not discriminate against anyone on the basis of race, color, religion, sex, age, national origin, disability or family status. For more information on the MPO's commitment to equity and nondiscrimination, or to express concerns visit <a href="https://www.colliermpo.org/get-involved/civil-rights/">https://www.colliermpo.org/get-involved/civil-rights/</a>.

# **TABLE OF CONTENTS**

COST A	NALYSIS CERTIFICATION	4
INTROD	UCTION	5
DEFINIT	ON OF THE UPWP	5
OVERVI	EW AND STATUS OF CURRENT PLANNING ACTIVITIES	5
LOCAL A	ND REGIONAL PLANNING PRIORITIES	7
AIR QUA	LITY PLANNING ACTIVITIES	8
SOFT M	ATCH	8
CPG PAI	RTICIPATION STATEMENT	9
PUBLIC	NVOLVEMENT PROCESS	9
FEDERA	PLANNING FACTORS	10
TABL	1 – PLANNING FACTOR MATRIX	11
FEDERA	AND STATE PLANNING EMPHASIS AREAS	11
TABL	2 – PLANNING EMPHASIS AREAS	13
MPO RE	SOLUTION	13
ORGAN	ZATION AND MANAGEMENT	14
IDENTIF	CATION OF MPO PARTICIPANTS	14
OPERAT	IONAL PROCEDURES AND BYLAWS	15
EXECUT	ED AGREEMENTS	16
CERTIFIC	CATIONS AND ASSURANCES	16
UPWP T	ASK OVERVIEW	17
TASK 1	ADMINISTRATION	19
TASK 2	DATA COLLECTION / DEVELOPMENT	23
TASK 3	TIP MONITORING AND DEVELOPMENT	26
TASK 4	LONG RANGE PLANNING	28
TASK 5	SPECIAL PROJECTS AND SYSTEMS PLANNING	30
TASK 6	TRANSIT AND TRANSPORTATION DISADVANTAGED PLANNING	33
TASK 7	REGIONAL COORDINATION	37
TASK 8	LOCALLY FUNDED ACTIVITIES	40

SUMMARY TABLES	42
TABLE 3 – FY 2022/23 AGENCY PARTICIPATION	
TABLE 4 – FY 2022/23 FUNDING SOURCE	44
TABLE 5 – FY 2023/24 AGENCY PARTICIPATION	45
TABLE 6 – FY 2023/24 FUNDING SOURCE	46
APPENDICES	47
APPENDIX A – COMMONLY USED ACRONYMS	48
APPENDIX B – PLANNING STUDIES IN THE MPO AREA	51
APPENDIX C – STATEMENTS AND ASSURANCES	52
APPENDIX D – RESPONSE TO COMMENTS	59
APPENDIX F – MPO RESOLUTION	63

# **COST ANALYSIS CERTIFICATION**

525-010-06 POLICY PLANNING 02/19



RON DESANTIS GOVERNOR 605 Suwannee Street Tallahassee, FL 32399-0450 KEVIN J. THIBAULT, P.E. SECRETARY

~ 1		Laurence Street	~	1 . 100	4.
Cost	Ana	VSIS	Cer	tifica	ition

Collier MPO

**Unified Planning Work Program - FY 23-FY24** 

Adopted 5/13/2022

Revision Number: Initial Adoption

I hereby certify that the cost for each line item budget category has been evaluated and determined to be allowable, reasonable, and necessary, as required by <u>Section 216.3475, F.S.</u> Documentation is on file evidencing the methodology used and the conclusions reached.

Name: Victoria G Peters		
Liaison; FDOT District One		
Title and District		
	5/13/2022	
Signature		

www.fdot.gov

#### INTRODUCTION

#### **DEFINITION OF THE UPWP**

The Unified Planning Work Program (UPWP) for the Collier Metropolitan Planning Organization documents transportation planning and transportation planning related activities for the two year period starting July 1, 2022 (FY 2022/23-2023/24). The UPWP is the basis for allocating federal, state, and local funds for transportation planning purposes in the Collier Metropolitan Planning area. At a minimum, a UPWP includes a description of the work and resulting products, indicates who will perform the work, provides timeframes and deadlines for completing the work, includes the cost of the work and the source(s) of funds.

This Work Program is consistent with all federal and state requirements. All products and planning concepts and factors follow Federal and State guidelines. The Collier MPO complies with Title VI of the Civil Rights Act of 1964. Title VI prohibits discrimination on the basis of race, color, national origin, age, disability, religion or sex.

The objective of the Collier MPO is to provide for a Continuing, Comprehensive, and Cooperative approach to the planning process. The MPO performs a variety of tasks utilizing funds under Titles 23 and 49, and Title 49 Chapter 53, U.S.C. Those tasks include annual development of the Transportation Improvement Program (TIP); continually improving the Congestion Management Process; regular updates to the Transit Development Plan (TDP) and Transportation Disadvantaged Service Plan (TDSP); support of Bicycle and Pedestrian Planning activities; preparation of updates to the Long Range Transportation Plan (LRTP); periodically updating the Public Involvement Plan (PIP), expanding public outreach activities and implementing strategies to address environmental justice issues; and supporting FDOT District One and Collier County planning activities with emphasis on improving traffic modeling and Geographic Information Systems (GIS) capabilities. All eligible expenses will be reimbursed on an actual cost basis and therefore an indirect rate will not be utilized.

#### OVERVIEW AND STATUS OF CURRENT PLANNING ACTIVITIES

#### **Long Range Transportation Plan**

The LRTP is a critical tool in the MPO process. It is composed of a Needs Assessment, a Cost Feasible Plan, and several multi-modal transportation components. It is the primary document in which multi-modal components (such as pathways, transit, and other projects), land use data, and projected revenues are integrated in the long range planning process. The 2040 LRTP was adopted in December 2015. Three amendments to the plan were completed. The 2045 LRTP started in 2019 and was completed in December 2020. The development of the 2045 LRTP included coordination with member agencies and the Florida Department of Transportation.

The 2050 LRTP will be a focus for this UPWP. The MPO has started data collection to submit base year data for FDOT's District One Regional Planning Model. Next steps include obtaining a consultant to begin development of the 2050 LRTP. The document is required to be adopted by December 2025.

#### **INTRODUCTION (cont.)**

#### **Congestion Management Process (CMP)**

An operational Congestion Management System (CMS) plan was originally adopted in 1997 and was updated in 2006. The CMS was developed to reduce congestion by not adding travel lanes to existing highways, but by initiatives such as improving traffic signal timing, improving intersections (adding/lengthening turn lanes, etc.), and modifying medians. In 2008, the MPO updated the CMS and renamed it the Congestion Management Process (CMP). The CMP was updated in 2017. The 2017 update brought the document current with the 2040 LRTP and new federal legislation requiring performance-based, data driven planning. The 2017 update also adopted transportation performance measures and required project sponsors to establish baseline measures and report the results to the Congestion Management Committee and the MPO Board.

The CMP also recognized the need for a more extensive data analysis. This led to the completion of the first Transportation System Performance Report (TSPR). The TSPR called for updates to the CMP Goals, Objectives, and Performance Measures to be consistent with the analysis included in the report. An update to the CMP is underway and is expected to be completed in September 2022.

#### LOCAL AND REGIONAL PLANNING PRIORITIES

#### FY 2022/23 and FY 2023/24 UPWP Transportation Planning Priorities

Completing many technical plans and studies that support the development of the LRTP will be a focus of this UPWP. Additionally, the MPO will be updating the Environmental Justice analysis previously completed, by completing an Equity Analysis which will assist in the development of the LRTP and related technical plans.

#### **Transportation System Performance Report (TSPR)**

The first TSPR was approved in September 2020. The TSPR established a consistent methodology for identifying congested locations using a performance driven approach. The TSPR will be updated prior to the update of the 2050 LRTP and should be approved by June 2025. This is a supporting document of the LRTP.

#### **Transit Planning**

A major Transit Development Plan (TDP) update was completed in September 2020. The results of the TDP update were included in the transit element of the 2045 LRTP. A TDP update must be completed by June 2025 in order to coordinate with the 2050 LRTP. The Public Transit and Neighborhood Enhancement (PTNE) Department in coordination with the Collier MPO completes Annual Progress Reports to the TDP in-house.

A Regional Fares/Services study is being conducted to evaluate regional transit service and regional fares. The study will consist of information to guide analysis and decision making regarding potential cross-jurisdictional transit projects. This study is expected to be completed by May 2023.

The last Transportation Disadvantaged Service Plan (TDSP) major update was completed in 2018. The Collier MPO serves as the designated official planning agency and performs Transportation Disadvantaged Planning activities. A major TDSP update is required to be completed 120 days after reappointment of the Community Transportation Coordinator which will occur in 2023. This update must be completed and submitted to the Transportation Disadvantaged Commission by October 2023.

#### **Local Road Safety Plan**

The initial Local Roads Safety Plan (LRSP) was completed and approved on May 14, 2021. The plan, funded through the Congestion Management priority process, is a data driven, 5-year safety plan that will guide the MPO in identifying implementation efforts that support FDOT's "Vision Zero" goals. The update to the LRSP will be completed in house with an update to data and statistics prior to the 2050 LRTP update. This is a supporting document of the LRTP.

#### **Equity Analysis**

A preliminary identification of Environmental Justice Communities was conducted in 2016 and was further refined as part of the Existing Conditions analysis for the Bicycle and Pedestrian Master Plan. MPO Staff will prepare an updated Equity Analysis to assess changes throughout the community.

#### **Regional Transportation Planning Activities**

The Lee County and Collier MPOs meet annually to discuss regional issues and projects which may have a joint impact on the area. The Collier MPO participates in the Lee MPO's Technical Advisory

Committee (TAC) and the Lee MPO participates in the Collier TAC. The MPOs will continue to work together to endorse and adopt regional priorities for enhancements, TRIP, highway, and transit projects.

In addition, the Collier MPO participates in meetings of the Coordinated Urban Transportation Systems (CUTS), the Metropolitan Planning Organization Advisory Council (MPOAC), and in district and state-wide meetings with FDOT.

#### AIR QUALITY PLANNING ACTIVITIES

The Collier MPO is in an air quality attainment area and does not anticipate completing any non-attainment planning activities at this time; however, the MPO planning area's air quality continues to be monitored and staff participates in training as needed.

#### **SOFT MATCH**

Section 120 of Title 23, U.S.C, permits a state to use certain toll revenue expenditures as a credit toward the non-federal matching share of all programs authorized by Title 23, (with the exception of Emergency Relief Programs) and for transit programs authorized by Chapter 53 of Title 49, U.S.C. This is in essence a "soft-match" provision that allows the federal share to be increased up to 100% to the extent credits are available. The "soft match" amount being utilized to match the FHWA funding in this UPWP is 18.07% of FHWA program funds for a total of \$195,046 in FY 2022/23 and \$178,422 in FY 2023/24 for a total of \$373,468. The "soft match" amount being utilized to match carryover 5305(d) funding in this UPWP is 20% of FTA funds for a total of \$32,007 in FY 2020/21 and \$31,179 in FY 2021/22 for a total of \$63,186.

#### **FDOT District One Planning Activities**

Florida Department of Transportation- District One District Wide Planning activities for FY22/23-FY23/24 include the following:

- GIS Application Development and System Maintenance
- Systems Planning and Reviews
- Interchange Reviews
- Travel Demand Model Development
- ETDM/Community Impact Assessment
- Statistics
- Federal Functional Classification
- Traffic Counts Program
- Modal Development Technical Support
- Transportation Alternatives Program Development
- Commuter Services
- State Highway System Corridor Studies
- Growth Management Impact Reviews
- Complete Streets Studies
- Freight Mobility Support

 Promoting and coordinating Safety for all modes of transportation, including bicycle and pedestrian

As part of the 3 "C" planning process, District staff coordinate planning activities with the MPO. MPO Board and Advisory Committee members are notified of project meetings within the MPO area. FDOT staff present status reports to the MPO Board and Advisory Committees to solicit feedback on planning activities and to ensure that District planning studies and MPO planning activities are coordinated.

#### **CPG PARTICIPATION STATEMENT**

"The FDOT and the Collier Metropolitan Planning Organization participate in the Consolidated Grant Program (CPG). The CPG enables FDOT, in cooperation with the MPO, FHWA, and FTA, to annually consolidate Florida's FHWA PL and FTA 5305(d) metropolitan planning fund allocations into a single grant that is administered by the FHWA's Florida Division. These funds are annually apportioned to FDOT as the direct recipient and allocated to the MPO by FDOT utilizing formulas approved by the MPO, FDOT, FHWA, and FTA in accordance with 23 CFR 420.109 and 49 U.S.C. Chapter 53. The FDOT is fulfilling the CPG's required 18.07% non-federal share (match) using Transportation Development Credits as permitted by 23 CFR 120(j) and FTA C 8100.1D."

#### PUBLIC INVOLVEMENT PROCESS

The development of the UPWP has been subject to public review and comment and is consistent with the Collier MPO's adopted Public Participation Plan (PPP). The draft is sent to the TAC and CAC for review, announced on the Collier MPO website and sent to interested parties via email to the MPO's listsery on the date the TAC/CAC agenda packets are posted and distributed.

MPO staff responds in writing to input received from the public and all comments received from the public, advisory committee members and Board members are memorialized and addressed in this document. All comments received, including from FHWA, FTA, and FDOT have been addressed and incorporated into Appendix D of the final document.

A draft of this UPWP was endorsed by the Citizens and Technical Advisory Committees on February 28, 2022 and reviewed by the MPO Board on April 8, 2022. The final document was endorsed by the Citizens and Technical Advisory Committee on April 25, 2022 and approved by the MPO Board on May 15, 2022.

#### FEDERAL PLANNING FACTORS

In December 2015, the Fixing America's Surface Transportation (FAST) Act was signed into law. The FAST act identified the following ten planning factors which have been incorporated into the MPO Planning Process and this UPWP:

- 1. Support the economic vitality of the metropolitan area, especially by enabling global competitiveness, productivity, and efficiency;
- 2. Increase the safety of the transportation system for motorized and non-motorized users;
- 3. Increase the security of the transportation system for motorized and non-motorized users;
- 4. Increase the accessibility and mobility of people and for freight;
- 5. Protect and enhance the environment, promote energy conservation, improve the quality of life, and promote consistency between transportation improvements and State and local planned growth and economic development patterns;
- 6. Enhance the integration and connectivity of the transportation system, across and between modes, for people and freight;
- 7. Promote efficient system management and operation;
- 8. Improve the resiliency and reliability of the transportation system and reduce or mitigate stormwater impacts of surface transportation;
- 9. Enhance travel and tourism; and,
- 10. Emphasize the preservation of the existing transportation system

In addition to the planning factors noted above, MAP-21 required that State DOTs and MPOs conduct performance-based planning by tracking performance measures and setting data-driven targets to improve those measures. Performance-based planning ensures the most efficient investment of federal transportation funds by increasing accountability, transparency, and providing for better investment decisions that focus on key outcomes related to seven national goals which include:

- Improving Safety;
- Maintaining Infrastructure Condition;
- Reducing Traffic Congestion;
- Improving the Efficiency of the System and Freight Movement;
- Protecting the Environment; and,
- Reducing Delays in Project Delivery.

The FAST Act supplemented the MAP-21 legislation by establishing timelines for State DOTs and MPOs to comply with the requirements of MAP-21. State DOTs are required to establish statewide targets and MPOs have the option to support the statewide targets or adopt their own. The Collier MPO has chosen to support the statewide targets. The transition to performance-based planning is ongoing and has been addressed within the tasks identified in this UPWP, specifically within the LRTP, the TIP, and the TSPR. The Collier MPO intends to coordinate with FDOT and member agencies to fully comply with the performance-based planning requirements.

In November 2021 the Infrastructure Investment and Jobs Act (IIJA) was signed into law. This legislation carries forward the policies, programs, and initiatives established by preceding legislation (FAST Act and MAP-21) to maintain and improve the nation's surface transportation system. The IIJA carries forward and expands on these policies and introduces new policies and programs that address

new and emerging issues that face the nation's transportation system. These issues include mitigating impacts to existing infrastructure due to climate change, developing and maintaining system resiliency, ensuring equity, researching and deploying new technologies, and improving safety for all users.

TABLE 1 – PLANNING FACTOR MATRIX

	Administration	Data Collection	TIP Maintenance & Development	Long Range Planning	Special Projects & Systems Planning	Transit & Transportation Disadvantaged Planning	Regional Coordination	Locally Funded Activities
		F	ederal Planning Fac	tors				
Support the economic vitality of the metropolitan area, especially by enabling global competitiveness, productivity, and efficiency.			<b>√</b>	<b>✓</b>	✓	<b>✓</b>	<b>√</b>	
<ol><li>Increase the safety of the transportation system for motorized and non-motorized users.</li></ol>	<b>√</b>	<b>√</b>	✓	<b>*</b>	✓	✓	✓	
3. Increase the security of the transportation system for motorized and non-motorized users.		✓	<b>√</b>	✓	✓		<b>√</b>	
4. Increase the accessibility and mobility of people and for freight.		<b>√</b>	<b>√</b>	<b>✓</b>	✓	<b>✓</b>	<b>√</b>	
5. Protect and enhance the environment, promote energy conservation, improve the quality of life, and promote consistency between transportation improvements and State and local planned growth and economic development patterns.	4	4	4	·	<b>√</b>	4	4	<b>√</b>
6. Enhance the integration and connectivity of the transportation system, across and between modes, for people and freight.		4	<b>*</b>	·	<b>*</b>	✓	4	
7. Promote efficient system management and operation.		4	✓	<b>√</b>	✓	1	1	
Improve the resiliency and reliability of the transportation system and reduce or mitigate stormwater impacts of surface transportation.		<b>√</b>	<b>*</b>	·	<b>4</b>		<b>√</b>	
9. Enhance travel and tourism.	✓		✓	✓	✓	✓	1	✓
10. Emphasize the preservation of the existing transportation system.		✓	✓	✓	✓		✓	

#### FEDERAL AND STATE PLANNING EMPHASIS AREAS

#### STATE PLANNING EMPHASIS AREAS – 2022

The Florida Department of Transportation Office of Policy Planning develops Planning Emphasis Areas on a two-year cycle in coordination with the development of Metropolitan Planning Organizations' respective unified planning work programs. Emphasis areas set planning priorities, support the Florida Transportation Plan, and give importance to topic areas which MPOs are encouraged to address as they develop their planning programs. Implementation of the seven goals of the Florida Transportation Plan requires embracing innovation; extensive collaboration across jurisdictions, modes and disciplines; an emphasis on customer service; data and performance feedback; and strategic investments for the efficient and effective allocation of resources.

The Collier MPO has considered the four topics shown below and included them in studies identified in this UPWP.

#### Safety

The Florida Transportation Plan and the State's Strategic Highway Safety Plan place top priority on safety, with a state target of zero traffic fatalities and serious injuries. In addition to adopting safety targets, the MPOs must show how their Long Range Transportation Plan (LRTP) and priority projects in their Transportation Improvement Program (TIP) support progress toward those targets. The UPWP should consider enhancements to data analyses and community involvement to better inform the identification and prioritization of safety projects.

#### **Equity**

Executive Order 14008, *Tackling the Climate Crisis at Home and Abroad*, created the "Justice40 Initiative" that aims to deliver 40 percent of the overall benefits of relevant federal investments to disadvantaged communities. This initiative supports Executive Order 13985, *Advancing Racial Equity and Support for Underserved Communities Through the Federal Government*, outlines federal policy and defines equity as the consistent and systematic fair, just, and impartial treatment of individuals. The Florida Transportation Plan seeks transportation choices that improve accessibility and equity by including a key strategy to enhance affordable transportation, service, and information access options for all ages and abilities and throughout underserved communities. The MPOs are key to identifying and implementing improvements based on data-driven project prioritization that considers not only impacts of transportation projects on a community, but also benefits of projects that can enhance opportunities for a community. The UPWP should address approaches to furthering transportation equity.

#### Resilience

With the passage of the FAST Act, resilience was introduced as a federal planning factor: "Improve the resilience and reliability of the transportation system and mitigate stormwater impacts of surface transportation." Resilience is defined as the ability to adapt to changing conditions and prepare for, withstand, and recover from disruption. These conditions can encompass a wide variety of environmental, technological, economic, or social impacts.

MPOs can address resilience within their planning processes by leveraging tools such as the FHWA Resilience and Transportation Planning guide and the FDOT Quick Guide: Incorporating Resilience in the MPO LRTP. It should be noted that while these documents focus primarily on the development of MPO LRTPs and TIPs, addressing resilience should be a consideration within every planning document prepared by an MPO. MPOs should place a particular emphasis on coordination with agency partners responsible for natural disaster risk reduction, or who may be developing local resilience planning initiatives. Additionally, MPOs should consider the additional costs associated with reducing vulnerability of the existing transportation infrastructure. Proactive resiliency planning will help the MPO develop planning documents that are ultimately more realistic and cost-effective.

#### **Emerging Mobility**

Advances in communication and automation technology result in new mobility options, ranging from automated and connected transport, electric vehicles, ridesharing, and micro-mobility, to flying cars and space travel. These changes may be disruptive and transformational, with impacts to safety, vehicle ownership, travel capacity, vehicle miles traveled, land-use, transportation design, future investment demands, supply chain logistics, economy, and the workforce. Implementation of all seven goals of the Florida Transportation Plan can be furthered through both the transformation of major corridors and hubs and the expansion of transportation infrastructure to embrace and support the adoption of emerging mobility.

The UPWP should recognize the important influence of emerging mobility on the multi-modal transportation system and include related planning studies, collaboration efforts, research, or other activities.

#### FEDERAL PLANNING EMPHASIS AREAS – 2022

FHWA and FTA have jointly issued PEAs for FY 22 UPWPs. The following items should be considered when developing tasks associated with the UPWP:

- Tackling the Climate Crisis Transition to a Clean Energy, Resilient Future
- Equity and Justice 40 in Transportation Planning
- Complete Streets
- Public Involvement
- Strategic Highway Network (STRAHNET)/ US Department of Defense (DOD) Coordination
- Federal Land Management Agency (FLMA) Coordination
- Planning and Environment Linkages (PEL)
- Data in Transportation Planning

TABLE 2 – PLANNING EMPHASIS AREAS

	Administration	Data Collection	TIP Maintenance & Development	Long Range Planning	Special Projects & Systems Planning	Transit & Transportation Disadvantaged Planning	Regional Coordination	Locally Funded Activities
		FDO	T Planning Emphasi	is Areas				
1. Safety	✓	✓	✓	✓	✓	✓	<b>✓</b>	
2. Equity	✓	✓		✓	✓	✓	<b>√</b>	
3. Resilience		✓	✓	✓	✓		✓	
4.Emerging Mobility		✓	✓	✓	✓	✓	✓	
	,	Feder	al Planning Emphas	sis Areas				
5. Tackling the climate crisis - Transition to a clean energy, resilient future		4	4	<b>√</b>	<b>√</b>	<b>√</b>	4	
6. Equity and Justice 40 in Transportation Planning	<b>✓</b>	1	✓	<b>√</b>	✓	✓	1	
7. Complete Streets	4	4	4	·	<b>√</b>	<b>√</b>	4	
8. Public Involvement	<b>√</b>		✓	✓	✓	✓	1	
9. Strategic Highway Network (STRAHNET)/ US Department of Defense (DOD) Coordination		<b>√</b>	✓	✓			✓	
10. Federal Land Management Agency (FLMA (Coordination)			✓	✓	✓			
11. Planning and Environment Linkages (PEL)			✓	✓	✓	1	✓	
12. Data in Transportation Planning		<b>√</b>	<b>√</b>	<b>✓</b>	1	1	1	

#### **MPO RESOLUTION**

The Resolution dated May 13, 2022, signed by the Collier MPO Chair, is available in Appendix E.

# ORGANIZATION AND MANAGEMENT OF THE METROPOLITAN PLANNING ORGANIZATION

#### **IDENTIFICATION OF MPO PARTICIPANTS**

The Collier MPO is the primary agency responsible for transportation planning in Collier County. The MPO Board consists of nine voting members representing the county government and three local municipalities, and one non-voting representative from the FDOT. The MPO is a legislative body with the power to develop and adopt plans, and to set priorities for the programming of improvements to the transportation system. The MPO membership includes the following:

#### **COLLIER COUNTY**

Commissioner Rick LoCastro, District 1 Commissioner Andy Solis., District 2 Commissioner Burt Saunders, District 3 Commissioner Penny Taylor, District 4 Commissioner William L. McDaniel, Jr., District 5

#### CITY OF NAPLES

Council Member Ted Blankenship Council Member Paul Perry

#### **CITY OF MARCO ISLAND**

Council Member Greg Folley

#### CITY OF EVERGLADES CITY

Council Member Tony Pernas

#### FLORIDA DEPARTMENT OF TRANSPORTATION

L.K. Nandam, District Secretary, District One

The MPO Board is served by five advisory committees. The advisory committees are summarized as follows:

#### **Technical Advisory Committee (TAC)**

The MPO's TAC is composed of technically qualified representatives of agencies responsible for directing, developing, and improving the transportation system within the Collier County Metropolitan

Planning Area. Committee duties include the coordination of transportation planning and programming activities arising from the review of all transportation technical studies and reports submitted to them.

#### **Citizens Advisory Committee (CAC)**

The MPO's CAC is composed of thirteen (13) individuals representing a cross-section of the geographic community and special interests, such as minorities and persons with disabilities. They are recruited to represent the City of Naples, the City of Marco Island, the City of Everglades City and the County Commission Districts of the unincorporated areas of the county. The CAC provides the MPO Board and staff with the citizen's perspective on the multimodal transportation planning process. The CAC is the focal point of the MPO's public involvement process.

#### Bicycle & Pedestrian Advisory Committee (BPAC)

The MPO's BPAC is composed of twelve (12) at-large voting members representing a wide cross-section of Collier County residents and neighborhoods, bicycle and pedestrian safety professionals, Safe Routes to Schools organizations, transit riders, local bicycle and pedestrian advocacy groups, organizations that encourage active transportation from a community health perspective, and advocates for persons with disabilities and other transportation disadvantaged populations.

The committee is responsible for providing citizen input into the deliberations of bicycle and pedestrian related issues within the community and to advise the MPO on developing a Bicycle and Pedestrian Plan. The BPAC is also involved in recommending priorities for bicycle and pedestrian projects and program implementation.

#### **Congestion Management Committee (CMC)**

The CMC serves the MPO in an advisory capacity on technical matters relating to the update of the MPO's Congestion Management System and the coordination of the CMS with the regional ITS architecture. The committee is responsible for creating and amending the Congestion Management Process (CMP) and for prioritizing candidate CMS projects to be funded from the MPO's CMS boxed funds.

#### **Local Coordinating Board for the Transportation Disadvantaged (LCB)**

The LCB for the Transportation Disadvantaged (TD) has been appointed by the MPO to carry out the duties described in Rule 41-2, Florida Administrative Code, as an integral part of the TD planning and delivery service program.

The LCB is composed of representatives from various State and local agencies, as well as citizen representatives. A member of the MPO Board is appointed to serve as the LCB's Chairman.

#### OPERATIONAL PROCEDURES AND BYLAWS

The MPO operates under an adopted set of Bylaws. The MPO Executive Director reports directly to the MPO Board. The additional MPO staff members are Collier County employees pursuant to a staff services agreement. Administrative services are provided by Collier County under the rules and procedures of Collier County and the State of Florida. Annual audits of the MPO Program are performed as part of the single audit process under the direction of the Clerk of Courts Finance Department.

Official records of MPO business are maintained in the MPO Offices located in the Collier County Growth Management Division, 2885 South Horseshoe Drive, Naples, Florida 34104. All MPO records are available for public inspection during normal business hours.

The Collier MPO's operational procedures fully comply with the public records laws and the Sunshine Laws of the State of Florida.

#### EXECUTED AGREEMENTS

The MPO has various agreements in place with State and local governments and agencies that promote the "3-C" planning process. The following is a list of agreements currently in place:

- Amended and Restated Interlocal Agreement for the Creation of the Collier County MPO FDOT, City of Naples, City of Marco Island, City of Everglades City, Collier County (2/26/15)
- Metropolitan Planning Organization Agreement FDOT/MPO (7/1/20) Agreement for planning funding. *This agreement will be updated 6/22*.
- Staff Services Agreement MPO/Collier County (5/28/19). This agreement is in the process of being updated. Will be approved prior to 5/28/22.
- Lease Agreement MPO/Collier County (5/28/19) This agreement is in the process of being updated. Will be approved prior to 5/28/22.
- Interlocal Agreement Lee and Collier MPO regional coordination (amended 3/20/09)
- Intergovernmental Coordination and Review (ICAR) and Public Transportation Coordination Joint Participation Agreement FDOT/MPO/Collier County Airport Authority, Naples Airport Authority/ Southwest Florida Regional Planning Council (11/25/14) Requested updates to boilerplate. Will update when boilerplate agreement has been updated to new federal law.
- Public Transit Grant Agreement (G1J00) FDOT/MPO (12/31/22)
- Public Transit Grant Agreement (G1V40) FDOT/MPO (12/31/23)

These agreements are currently under review and will be updated as appropriate. Current executed agreements can be accessed by visiting the Collier MPO website at <a href="https://www.colliermpo.org/mpo-agreements-resolutions/">https://www.colliermpo.org/mpo-agreements-resolutions/</a>.

#### **CERTIFICATIONS AND ASSURANCES**

All required certifications and assurances are included in this document in Appendix C.

#### **UPWP TASK OVERVIEW**

The FY 2022/23-2023/24 UPWP covers the fiscal years starting July 1, 2022 and ending June 30, 2024. The specific planning activities to be undertaken over the next two years by MPO staff are organized into eight tasks, each of which includes individual activities. A brief overview of each of these tasks is provided below:

#### 1. Administration

Administrative tasks provide for the primary management of MPO activities, including but not limited to, staff time to organize and conduct MPO Board and advisory committee meetings, public involvement efforts, and to participate in intergovernmental activities. In addition, this section includes all necessary expenditures to maintain operations, capital expenditures, Federal and State compliance documentation and all fiscally related tasks such as audits, progress reporting, maintenance of financial records, and the preparation of annual administrative reports, such as the UPWP, are also included. This task will include any necessary updates to agreements or documents related to the 2020 Census.

### 2. <u>Data Collection / Development</u>

Task activities in this section includes those needed to monitor and analyze travel behavior and factors affecting travel, such as socio-economic, land use, environmental, air quality, safety, security and freight and transportation system data. Evaluation of the data collected in this section is used for both long and short range planning for the transportation system.

#### 3. Transportation Improvement Program Maintenance and Development

This task annually provides for the development of the TIP, a five-year program of transportation improvements. The TIP will be developed in cooperation with FDOT and the local governments. Transportation projects will be drawn from the currently adopted MPO Long Range Transportation Plan to ensure the program's consistency relative to priorities and financial constraints. The prioritization methodology for each State and Federal funding project category will be detailed in the introduction of each pertinent section of the TIP. Regionally significant projects, regardless of funding source, are also included in the Transportation Improvement Program. The TIP also includes a list of multi-modal unfunded State, county and municipal projects that have been prioritized by the MPO Board.

Task activities in this section include establishing project priorities, annually updating the TIP and reviewing transportation plans and reports for use in many other UPWP sections and tasks, including short range planning, the Long Range Transportation Plan (LRTP), Transit Planning, and project planning.

#### **UPWP TASK OVERVIEW (cont.)**

#### 4. Long Range Planning

Updates and amendments to the LRTP include multi-modal aspects of transportation planning such as highway planning, transit planning, reviewing enhancement priorities, bicycle/pedestrian programming, and congestion monitoring of the Systems Planning area. This section is intended to work with the other sections of the UPWP in the development, review, amending and updating of the Long Range Transportation Plan.

#### 5. Special Projects and Systems Planning

This task includes various recurring and non-recurring planning projects, including bicycle and pedestrian planning support and congestion management planning. Complete Streets planning, and Bicycle and Pedestrian planning and support are conducted in order to provide a balanced transportation system to ensure that non-motorized travel options are safe, convenient and offer recreational opportunities. As part of the Congestion Management Process, a recurring Transportation System Performance Report will be completed in the second year of the UPWP.

#### 6. Transit & Transportation Disadvantaged Planning

The UPWP addresses the continuing efforts of the Transit Program and Transportation Disadvantaged (TD) Program. Transit support is provided in order to develop the LRTP, TIP and other plans, programs and technical studies relating to public transportation. In addition, planning services are provided to ensure a coordinated Transportation Disadvantaged (TD) Program in Collier County.

#### 7. Regional Coordination

This task provides for the creation of a region-wide multimodal transportation planning process in accordance with Federal and State guidelines to ensure the coordination of transportation planning and policy activities in FDOT District One. This includes travel expenditures, room rental, and any other necessary costs for regional planning.

#### 8. <u>Locally Funded Activities</u>

This task allows staff to complete requests to prepare resolutions and policy position statements which are not eligible for grant reimbursement. In addition, travel expenses that are not eligible for grant reimbursement will be funded from this task.

# TASK 1 ADMINISTRATION

#### **PURPOSE:**

To conduct activities (including staff travel and capital expenses) including the development and maintenance of administrative reports and grants contract administration. This task also includes all public involvement activities and administrative support for MPO planning and programs in general, including assistance to Federal, State, and local agency staff, as needed. It provides for the administration of the area-wide multimodal transportation planning process in accordance with Federal and State requirements, and for the technical management over each project included in the UPWP.

#### PREVIOUS WORK:

- Ongoing administrative activities
- Staff support for MPO Board and Committee meetings
- Develop and Update the UPWP
- Update Staff Services Agreement and Lease Agreement
- Public Involvement activities in compliance with the Public Participation Plan
- Procurement Activities
- Quarterly invoicing request
- Monthly invoicing activities
- Update to Public Participation Plan in 2020
- Maintained MPO website
- Strategic Plan and Annual Report

#### **REOUIRED ACTIVITIES:**

- Administer MPO Governing Board meetings and all Advisory Committee meetings including meeting advertisement and the preparation of minutes and agenda packages.
- Attend training at conferences, workshops, etc. (MPO staff and Governing Board members) Attend business meetings as required. Including but not limited to FDOT meetings, Title VI, ADA and Environmental Justice training opportunities.
- Perform grant and financial tasks including preparing grant agreements, grant compliance tasks, grant reimbursements, timekeeping, inventory, contract management, invoice payment.
- Purchase of office supplies, computers, printers, software, and audio-visual equipment.
- Rental lease payments for office space and MPO vehicle.
- Monthly payments for phone system, cell phones, website hosting, postage (monthly and annual permit) and administrative functions to run the MPO.
- Payment for MPO insurance.
- Participate in joint FDOT/MPO annual certification reviews and in Federal TMA reviews.
- Procure services, supplies, and equipment (including office supplies, printers, computers, iPads, software purchase and licensing, and audio-visual equipment. This includes preparation of Request for Proposals, Request for Professional Services, purchase orders, contracts, etc. Lease of necessary office equipment (printers, copiers, etc.).
- Review and maintain existing agreements, by-laws, and COOP. Modify as necessary to stay in compliance with federal/state rules and laws.

- Prepare and adopt the two-year UPWP; process modifications and amendments; submit progress reports and invoices.
- Monitor and update the annual Strategic Plan and Annual Report.
- Maintain the Public Participation Plan (PPP) and update as necessary. Conduct all activities to maintain compliance with plan including to maintain and update website, legal ads, press releases, etc.
- Monitor progress towards goals, including Disadvantaged Business Enterprise (DBE) goals and ensure compliance with DBE policy.

End Product/Deliverable(s)	Target Date
Administer MPO Governing Board and	Ongoing
Advisory Committee meetings.	
Progress Reports and Invoices to FDOT	Quarterly
Amendments and Modifications to FY	As Needed
23/24 UPWP	
Draft FY 25/26 UPWP	March 2024
Final FY 25/26 UPWP	May 2024
Strategic Plan and Annual Report	October -
	Annually
Joint FDOT/MPO annual certification	Spring
reviews.	2023/Spring
	2024
Prepare for the 2024 Federal Certification	Summer 2024
review.	
Public Participation Plan (PPP) - Update	Ongoing
as necessary.	
Agenda packages and public notices for	Monthly
MPO Board and advisory committees	
Monitor progress towards goals,	Annually
including Disadvantaged Business	
Enterprise (DBE) goals and ensure	
compliance with DBE policy.	
Updated Bylaws, COOP, and MPO	As needed
Agreements	

**RESPONSIBLE AGENCY:** Collier MPO, Consultant Services

**Task 1 - Financial Tables** 

	Task 1 - Administration								
	Estimated Budget Detail for FY 22/23								
D. 1	D 1 . G .	FHWA	FHWA	FTA					
Budget Category	Budget Category Description	(PL)	(SU)	5305	Trans. Disad.	Total			
A. Perso	A. Personnel Services								
MPO staff sa other deduc	alaries, fringe benefits, and	\$300,000	\$0	\$0	\$0	\$300,000			
	Subtotal:	\$300,000	\$0	\$0	\$0	\$300,000			
B. Consu	ltant Services	,	·		·				
Website ma	intenance, hosting fees, etc.	\$5,000	\$0	\$0	\$0	\$5,000			
	Subtotal:	\$5,000	\$0	\$0	\$0	\$5,000			
C. Trave	el								
Travel and	Professional								
Developme		\$5,000	\$0	\$0	\$0	\$5,000			
	Subtotal:	\$5,000	\$0	\$0	\$0	\$5,000			
D. Othe	er Direct Expenses					Ī			
Puilding or	room Pontal /loaco	\$17,000	\$0	\$0	\$0	\$17,000			
Building or room Rental/lease		\$17,000	ΦU	ΦU	<b>\$</b> U	\$17,000			
Insurance	Insurance		\$0	\$0	\$0	\$6,000			
Cellular Tele	ephone Access and								
expenses		\$3,600	\$0	\$0	\$0	\$3,600			
General Con	oying Expenses, equipment								
lease and pu	urchase, printing charges,								
	urchase, software purchase, maintenance	\$15,000	\$0	\$0	\$0	\$15,000			
General Offi		\$3,000	\$0	\$0	\$0	\$3,000			
Legal Adver		\$2,000	\$0	\$0	\$0	\$2,000			
Motor Pool : /expenses	Motor Pool Rental and Car Maintenance		\$0	\$0	\$0	\$5,000			
/expenses		\$5,000	φU	φU	ψU	φυ,000			
	siness reply permit, freight								
expenses, et	tc.	\$1,200	\$0	\$0	\$0	\$1,200			
Talanhana /	Access, expenses and system								
maintenanc		\$1,000	\$0	\$0	\$0	\$1,000			
	Subtotal:	\$53,800	\$0	\$0	\$0	\$53,800			
	Total:	\$363,800	\$0	\$0	\$0	\$363,800			

Task 1 - Administration							
Estimated Budget Detail for FY 2023/24							
Budget	Budget Category	FHWA	FHWA	FTA	Trans.		
Category	Description	(PL)	(SU)	5305	Disad.	Total	
A. Perso	onnel Services			•	T		
MPO staff sa other deduc	llaries, fringe benefits, and	\$305,000	\$0	\$0	\$0	\$305,000	
other deduc	Subtotal:	\$305,000 \$305,000	\$0 <b>\$0</b>	\$0 \$0	\$0 <b>\$0</b>	\$305,000 \$305,000	
D. Consu		<b>\$303,000</b>	ΦU	<b>J</b> \$0	<b>\$</b> U	\$303,000	
B. Consu	ltant Services			1		1	
Website ma	intenance, hosting fees, etc.	\$5,000	\$0	\$0	\$0	\$5,000	
	Subtotal:	\$5,000	\$0	\$0	\$0	\$5,000	
C. Trave	el			1			
Travel and F	Professional Development	\$5,000	\$0	\$0	\$0	\$5,000	
	Subtotal:	\$5,000	\$0	\$0	\$0	\$5,000	
p. Other	Direct Expenses	\$5,000	Ψ0	Ψ.0	Ψ	\$3,000	
	room Rental/lease	\$17,000	\$0	\$0	\$0	\$17,000	
Insurance	, , , , , , , , , , , , , , , , , , , ,	\$6,000	\$0	\$0	\$0	\$6,000	
	1	40,000	40	40	40	40,000	
expenses	ephone Access and	\$3,600	\$0	\$0	\$0	\$3,600	
•		12,222				, , , , , , ,	
	ying Expenses, equipment ng charges, repairs and						
maintenanc		\$15,000	\$0	\$0	\$0	\$15,000	
Conoral Occ	as Cumplina	¢2 000	¢Ω	¢0	¢Ω	¢2.000	
General Offi		\$3,000	\$0	\$0	\$0	\$3,000	
Legal Advertising		\$2,000	\$0	\$0	\$0	\$2,000	
	Motor Pool Rental and Car Maintenance						
/expenses		\$5,000	\$0	\$0	\$0	\$5,000	
Postage, business reply permit, freight							
	expenses, etc.		\$0	\$0	\$0	\$1,200	
Telephone A	Access, expenses and system	\$1,000	\$0	\$0	\$0	\$1,000	
mamtenalic	Subtotal:			\$0 \$0			
		\$53,800	\$0		\$0	\$53,800	
	Total:	\$368,800	\$0	\$0	\$0	\$368,800	

### TASK 2 DATA COLLECTION / DEVELOPMENT

#### **PURPOSE:**

Develop and monitor the multimodal transportation system to preserve capacity, maximize personal mobility and freight movement, ensure user safety and system security, and maintain the transportation system's integrity. Acquire data to evaluate the system's operating efficiency and conditions to assess current needs, validate the MPO's and FDOT D-1 regional transportation planning model, project future travel demand, and identify future improvements. Coordination with local agencies, jurisdictions and municipalities when reviewing and updating the forecasts and plans is essential. Update GIS database to address current conditions that include, but are not limited to functional classification; roadway network for District One Regional Transportation Demand Model; bicycle & pedestrian facilities inventory; and prepare various overlays for analytical purposes. Coordinate with Collier County staff on use of the County's Interactive Growth Model (CIGM) in analyzing amendments and updates to the Long Range Transportation Plan.

#### **PREVIOUS WORK:**

- Developed GIS maps for bike/pedestrian planning activities.
- Updated TAZs and socioeconomic data for 2045 LRTP.
- Updated socio-economic data and TAZ structures for the 2045 LRTP Update.
- 2045 Long Range Transportation Plan adoption in 2021.
- Adoption of FY 2022 performance measures.

#### **REQUIRED ACTIVITIES:**

- Coordinate with FDOT, local governments, and neighboring MPOs to collect and provide transportation data and information to support MPO, federal, and state planning activities, model development, and performance measures;
- Acquire and analyze data to support performance-based planning efforts such as the Long Range Transportation Plan, MPO Model Development, Transportation Improvement Program, Public Transit Safety Plan, Planning and Corridor Studies, Freight Studies, Complete Streets, Resiliency Studies, Congestion Management Process, etc.;
- Coordinate with federal, state, and local partners to prepare, analyze, and integrate 2020 U.S. Census data into MPO planning activities and efforts;
- Participate in the FDOT Statewide Model Task Force and regional modeling activities to support the FDOT D-1 model development, calibration, validation, and maintenance;
- Collaborate with Collier County to update the County Interactive Growth Model;
- Coordinate with the MPO Congestion Management Committee to evaluate data and data platforms used to analyze system conditions and needs.
- Review functional classifications, boundary information, and TAZ data based on 2020 census.
- Review and provide travel demand model information such as Annual Average Daily Traffic (AADT) and volume-to-capacity rations for planning documents, other agency and citizen's requests.
- Prepare and maintain GIS files, and prepare and maintain maps.
- Coordinate with County staff on the County's Crash Data Management System (CDMS)
- Analyze bike/ped facilities and crash data.

- Complete equity analysis in preparation for 2050 LRTP.
- Continue coordination with jurisdictions, agencies, and municipalities within Collier County and adjacent to Collier County on community master plans, transportation system plans, multimodal mobility plans, Local Road Safety Plan etc. and the data used to update and maintain such information.

End Task/Deliverable(s)	Target Date
Collier Data for 2020 Validation of the	August 2022
District 1 Regional Planning Model	
Updated GIS Files and maps	As needed
Coordinate with the County staff on updates	As needed
to the County Interactive Growth Model	
(CIGM) so that both entities (County and	
MPO) are using the most current and accurate	
TAZ structure and socioeconomic data	
available	
Equity Analysis	June 2024
Bike/Ped Crash Data Analysis	As needed

**RESPONSIBLE AGENCY:** Collier MPO, Consultant Services

**Task 2 - Financial Tables** 

	Task 2 – DATA COLLECTION/DEVELOPMENT Estimated Budget Detail for FY 2022/23							
Budget Category	Budget Category Description	FHWA (PL)	FHWA (SU)	FTA 5305	Trans. Disad.	Total		
A. Pe	rsonnel Servi	ces						
MPO staff s fringe bend other dedu	efits, and	\$60,000	\$0	\$0	\$0	\$60,000		
	Subtotal:	\$60,000	\$0	\$0	\$0	\$60,000		
B. Cor	nsultant Servi	ices						
Contract/C Services	Contract/Consultant Services		\$0	\$0	\$0	\$15,000		
	Subtotal	\$15,000	<b>\$</b> 0	\$0	<b>\$0</b>	\$15,000		
	Total:	\$75,000	\$0	\$0	\$0	\$75,000		

	Task 2 - DATA COLLECTION/DEVELOPMENT Estimated Budget Detail for FY 2023/24							
Budget Category	Budget Category Description	FHWA (PL)	FHWA (SU)	FTA 5305	Trans. Disad.	Total		
A. Pe	rsonnel Servi	ces						
fringe ben	MPO staff salaries, fringe benefits, and other deductions		\$0	\$0	\$0	\$25,000		
	Subtotal:	\$25,000	\$0	\$0	\$0	\$25,000		
B. Coi	nsultant Servi	ices						
Contract/( Services	Consultant	\$15,000	\$0	\$0	\$0	\$15,000		
	Subtotal	\$15,000	\$0	\$0	\$0	\$15,000		
	Total:	\$40,000	\$0	\$0	\$0	\$40,000		

### TASK 3 TIP MONITORING AND DEVELOPMENT

#### **PURPOSE:**

Develop Multimodal Transportation Improvement Programs (TIP) for FY 23/24-27/28 and FY 24/25-28/29 that identify all Federal, State, and locally funded transportation improvements consistent with the requirements of Federal and State laws. Coordinate with FDOT and member agencies to address integration of MAP-21 and FAST Performance Management Measures in the TIP as well as new requirements from the Bipartisan Infrastructure Law (BIL). This section also includes transportation system planning tasks related to contingency of operations and short-range transportation planning and programming.

### PREVIOUS WORK:

- Coordinated with agencies and jurisdictions on transportation plans and programs.
- Annual preparation of TIP and TIP amendments.
- Annual list of project priorities for inclusion in the TIP.
- Adoption of FY 23-27 TIP

### REQUIRED ACTIVITIES

- Develop annual project priorities identifying unfunded highway, transit, bicycle and pedestrian, planning and congestion management projects that are prioritized by the MPO. This activity includes review of applications and associated activities.
- Review FDOT Draft Tentative Work Program and Tentative Work Program for consistency with the LRTP and adopted priorities of the MPO Board.
- Prepare and adopt the TIP. This includes coordinating all efforts with FDOT, local agencies, jurisdictions and the STIP.
- Prepare and process amendments. This includes reviewing amendments for consistency with the TIP and LRTP.
- Coordinate with FDOT and member agencies to address integration of FAST Act Performance Management Measures in performance-based planning.

End Task	Target Date
Annual Project Priority Lists	June – Annually
	June - 2023 June - 2024
TIP Amendments and Modifications	As needed
Adopted Safety Targets and Related	Annually
Performance Measures	

RESPONSIBLE AGENCY: Collier MPO

**Task 3 - Financial Tables** 

Task 3 - TIP Estimated Budget Detail for FY 22/23							
Budget Category	Budget Category Description	FHWA (PL)	FHWA (SU)	FTA 5305	Trans. Disad.	Total	
A. Pei	A. Personnel Services						
MPO staff s	salaries, fringe						
benefits, ar	nd other deductions	\$30,000	\$0	\$0	\$0	\$30,000	
	Subtotal:	\$30,000	\$0	\$0	\$0	\$30,000	
	Total:	\$30,000	\$0	\$0	\$0	\$30,000	

Task 3 - TIP Estimated Budget Detail for FY 23/24						
Budget Category	Budget Category Description	FHWA (PL)	FHWA (SU)	FTA 5305	Trans. Disad.	Total
A. Pei	rsonnel Services					
	salaries, fringe nd other deductions	\$30,000	\$0	\$0	\$0	\$30,000
	Subtotal: \$30,000 \$0 \$0 \$0 \$30,000					
	Total:	\$30,000	\$0	\$0	\$0	\$30,000

### TASK 4 LONG RANGE PLANNING

#### **PURPOSE:**

To begin the update to the 2050 Long Range Transportation Plan and to continue to evaluate plans and programs for consistency with the 2045 Long Range Transportation Plan (LRTP) during development of the plan. FAST Act Performance measures will be integrated into the 2045 LRTP as required. This task will work in coordination with other tasks throughout the UPWP, including Administration, Data Collection/Development, TIP, and Transit and Transportation Disadvantaged.

### **PREVIOUS WORK:**

- Prepared and adopted 2045 LRTP. Transmitted to FDOT
- Began collecting base year data for 2050 LRTP.
- Prepared scope of work for the 2050 LRTP.

### **REQUIRED TASKS:**

- Review projects and studies as needed for consistency with MPO plans.
- Continue to incorporate the Efficient Transportation Decision Making (ETDM) Process into the Long Range Multimodal transportation planning process. Continue to work with FDOT to review projects for the ETDM process as they relate to LRTP projects and priorities and to provide project specific comments as part of the ETDM process. Review purpose and needs statements for projects and provide comments.
- Attend meetings and participate on committees of FDOT District 1 Regional Transportation/Planning Model (RPM) Coordinating Committee, GIS Users Groups, Florida Standard Urban Transportation Model Structure (FSUTMS) Users Groups, and others as needed. Participate in FSUTMS training.
- Participate in freight planning, including updates to the regional freight plan, participation in various freight committees, and coordination with freight stakeholder.
- Participate in on-going studies related to resiliency. Monitor regional and local studies currently underway.
- Prepare any required amendments or updates to the 2045 LRTP as required.
- Begin coordination and development of the 2050 LRTP.
- Utilize consultant assistance for modeling support, data development and evaluation, and other support necessary to complete any required updates to the 2045 LRTP and the 2050 LRTP.
- Coordinate with County and Municipalities to review and comment on Local policy issues, such as Land Development Code and Growth Management Plan regulations as it relates to the Long Range Transportation Plan.

End Task/Deliverable(s)	Target Date
2045 LRTP Amendments	As needed
Data Collection – 2020 Model Validation for 2050 LRTP	September 2022
Socio-Economic forecasts for the 2050 LRTP	June 2024
Public Participation Plan for 2050 LRTP	June 2024
2050 Revenue Projections	June 2024

### **RESPONSIBLE AGENCY: Collier MPO, Consultant Services**

**Task 4 - Financial Tables** 

	Task 4 – Long Range Planning Estimated Budget Detail for FY 22/23							
Budget Category	Budget Category Description	FHWA (PL)	FHWA (SU)	FTA 5305	Trans. Disad.	Total		
A. Person	nel Services							
MPO staff fringe ben other ded	efits, and	\$50,000	\$0	\$0	\$0	\$50,000		
	Subtotal:	\$50,000	\$0	\$0	<b>\$0</b>	\$50,000		
B. Consul	B. Consultant Services							
LRTP		\$28,543	\$250,000	\$0	\$0	\$278,543		
Subtotal:		\$28,543	\$250,000	\$0	\$0	\$278,543		
	Total:	\$78,543	\$250,000	\$0	\$0	\$328,543		

	Task 4 – Long Range Planning Estimated Budget Detail for FY 2023/24						
Budget Category	Budget Category Description	FHWA (PL)	FHWA (SU)	FTA 5305	Trans. Disad.	Total	
A. Per	rsonnel Services						
MPO staff salaries, fringe benefits, and other deductions		\$40,000	\$0	\$0	\$0	\$40,000	
	Subtotal:	\$40,000	\$0	\$0	\$0	\$40,000	
B. Consultant Services							
LRTP		\$6,846	\$300,000	\$0	\$0	\$306,846	
	Subtotal:	\$6,846	\$300,000	\$0	\$0	\$306,846	
	Total:	\$46,846	\$300,000	\$0	\$0	\$346,846	

### TASK 5 SPECIAL PROJECTS AND SYSTEMS PLANNING

#### **PURPOSE:**

To complete various recurring and non-recurring planning projects. These projects will assist in providing a balanced, multimodal transportation system.

### PREVIOUS WORK:

- Annual Work Program priorities for construction of new sidewalks, pathways and bike lanes.
- Served as liaison to FDOT to communicate the need for bicycle and pedestrian facilities on State roads.
- Completed first Transportation System Performance Report.
- Began Congestion Management Process Update, which will continue into this UPWP for completion.
- Completed first Local Road Safety Plan.

### **REOUIRED TASKS:**

- Attend and participate in workshops and seminars sponsored by FHWA, FDOT and other professional organizations as appropriate.
- Coordinate with FDOT and member agencies to address continued integration of Performance Management measures into Bicycle and Pedestrian Planning and Congestion Management Planning.

### **Bicycle/Pedestrian Planning**

- Participate in special events that promote bicycle/pedestrian activities and safety education.
- Participate in meetings/workshops related to bicycle/pedestrian initiatives, including those hosted by FDOT, FHWA, CTST, Naples Pathway Coalition, Blue Zones, Healthy Community Coalition of Collier County, and other agencies.
- Coordinate with FDOT and local governments to ensure that roadway expansion and retrofit projects work towards meeting the bicycle/pedestrian goals identified in the Bicycle and Pedestrian Master Plan.
- Maintain and update the current Bicycle Pedestrian Master Plan as needed, and prior to the LRTP update.
- Depending on new federal and state guidance, prepare documents to address one or more of the following programs:
  - Vision Zero Action Plan
  - o Safe Streets for All
  - Complete Streets
  - o Tackling the Climate Crisis Transition to a Clean Energy, Resilient Future
- Prepare updates to SUNTrail maps as opportunity arises.

### **Congestion Management Planning**

- Complete the Congestion Management Process Update.
- Prepare an updated Transportation System Performance Report prior to completion of the 2050 Long Range Transportation Plan. This document will become a guiding document of the 2050 LRTP.
- Attend Lee TMOC and Collier/Lee/Charlotte TIM Team to the extent feasible
- Attend and participate in technical meetings and workshops related to the CMC, CMP and congestion relief strategies
- Update the Local Road Safety Plan with current data and statistics. This document will become a guiding document of the 2050 LRTP.
- Facilitate "best practices" approach for incorporating CMP measures into existing plans and programs, including preliminary engineering, traffic simulation modeling, and project prioritization.

End Task/Deliverable	Target Date
Congestion Management Process Update	December 2022
Updated Transportation System	June 2024
Performance Report	
Updated Local Road Safety Plan	June 2024
Proposed revisions to SUNTrails Map	As needed
Safe Routes to School Program	As needed
applications and prepare letters of support	
Collier Bicycle/Pedestrian Facility Map	As needed
Update	
Bike/Ped Master Plan Update	June 2024
_	

**RESPONSIBLE AGENCY:** Collier MPO, Consultant Services

## **Task 5 – Financial Tables**

Task 5 - Special Projects & Systems Planning Estimated Budget Detail for FY 2022/23						
Budget Category & Description	FHWA (PL)	FHWA (SU)	FTA 5305	Trans. Disad.	Total	
A. Personnel Serv	vices					
MPO staff salaries, fringe benefits, and other deductions	\$51,000	\$0	\$0	\$0	\$51,000	
Subtotal:	\$51,000	\$0	\$0	\$0	\$51,000	
B. Consultant Servi	ces					
Congestion Management Process Update	\$20,000	\$0	\$0	\$0	\$20,000	
Transportation System Performance Report	\$0	\$100,000	\$0	\$0	\$100,000	
Bike/Ped Master Plan Subtotal:	\$67,133 <b>\$87,133</b>	\$0 <b>\$100,000</b>	\$0 <b>\$0</b>	\$0 <b>\$0</b>	\$67,133 <b>\$187,133</b>	
Total:	\$138,133	\$100,000	\$0	\$0	\$238,133	

Task 5 - Special Projects & Systems Planning Estimated Budget Detail for FY 2023/24						
Budget Category & Description	FHWA (PL)	FHWA (SU)	FTA 5305	Trans. Disad.	Total	
A. Personnel Serv	vices					
MPO staff salaries, fringe benefits, and other deductions	\$80,000	\$0	\$0	\$0	\$80,000	
Subtotal:	\$80,000	\$0	\$0	<b>\$0</b>	\$80,000	
B. Consultant Servi	ces					
Transportation System Performance Report	\$0	\$50,000	\$0	\$0	\$50,000	
Bike/Ped Master Plan	\$54,925	\$0	\$0	\$0	\$54,925	
Subtotal:	\$54,925	\$50,000	\$0	\$0	\$104,925	
Total:	\$134,925	\$50,000	\$0	\$0	\$184,925	

# TASK 6 TRANSIT AND TRANSPORTATION DISADVANTAGED PLANNING

#### **PURPOSE:**

To provide the necessary resources to support a multimodal transportation system in the Collier MPO area. This task includes beginning the Transit Development Plan, the 2050 Long Range Transportation Plan, a multimodal TIP and other plans, programs and technical studies relating to public transportation. This task includes coordination with the transit agency for the reporting of transit asset management target measures and target setting for the required Public Transit Safety Agency Plan. In addition, this task includes overseeing and providing planning services for a coordinated Transportation Disadvantaged (TD) Program in Collier County, in accordance with Chapter 427 of the Florida Statutes (FS) and Florida Administrative Code (F.A.C.) Rule 41-2.

### PREVIOUS WORK

- TDP Major Update
- Park and Ride Study
- Transit Impact Analysis
- Coordinated with PTNE to review and adopt the Transit Asset Management Performance Measures for the Collier Metropolitan Area.
- Ongoing transit and transportation disadvantaged coordination between the Collier MPO and PTNE.
- Staff support to the Local Coordinating Board as required by the TD Planning Grant.
- TDSP Minor Update
- Community Transportation Coordinator (CTC) Evaluation
- Annual TD Planning Grant Requirements

### **REQUIRED TASKS:**

- Conduct and maintain the operations of the MPO including providing administrative support activities such as financial management, contract management, public outreach, personnel matters, procurement of equipment and supplies and general management of Transit Planning at the system level within the MPO.
- MPO staff, Board, and PTNE staff will participate in meetings, trainings, workshops, or seminars related to fixed route which may include fixed routes, ADA or paratransit service.
- Prepare necessary progress reports and requests for reimbursement for Public Transit Grant Agreements. Participate in quarterly coordination meetings with FDOT to discuss status of agreements.
- Participate in quarterly coordination meetings with FDOT to discuss transit issues.
- Project Management and Consultant Services to complete the Transit Development Plan Major Update. Provide comments on the annual reports of the Transit Development Plan prepared by PTNE.
- Coordinate with PTNE on compliance with all Federal requirements to address transit performance measures including, Transit Asset Management and Public Transit Agency Safety Plan

- Consultant and staff services to conduct a Regional Fares/Services study which was identified as a part of the TDP major update.
- Coordinate with PTNE to identify Transit Priorities, review priorities for consistency with the TDP and LRTP.
- Complete designation of CTC in coordination with Commission for Transportation for Disadvantaged (CTD).
- Staff support to the LCB, including preparation of agendas, preparation of meeting materials including legal advertisements of meetings.
- Complete TD activities as required by TD Planning Grant, including annual updates to TDSP and major TDSP update, CTC Evaluation, annual review of bylaws, completion of LCB training, public workshop, etc.
- Prepare and submit grant application for TD Planning Grant. Execute grant agreement and prepare necessary progress reports and requests for reimbursement by the CTD.

End Task/Deliverable(s)	Target Date
Participation in meetings, trainings,	As needed
workshops, or seminars (TD and Transit)	
Regional Fares/Services Study	June 2023
Transit Development Plan Major Update	June 2025
	(Due September
	2025, early
	completion will
	assist with
	LRTP update)
TDD 4 1 D 4 (D 1 1	A 11
TDP Annual Report (Prepared by	Annually
PTNE)- Provide Comments	A 1º 4 1 1
Coordinate with PTNE on compliance	As directed by FDOT
with all Federal requirements to address transit performance measures including,	FDOI
Transit Asset Management and Public	
Transit Agency Safety Plan	
Adopted Transit Priorities	June - Annually
TD Grant Application and Agreement	Annually
LCB Meetings	Quarterly
Minor TDSP Update	May 2023
CTC Designation	June 2023
Major TDSP Update	October 2023
CTC Evaluation	
CTC Evaluation	May - Annually

RESPONSIBLE AGENCY: Collier MPO, Collier County PTNE, Consultant Services

**Task 6 - Financial Tables** 

Task 6 - Transit & TD Planning											
Budget Detail for FY 2022/23											
Budget Category & Description	FHWA PL	FTA 5305 (FY 21)	FTA 5305 (FY 22)	Trans. Disad.	Total	FTA 5305 Soft Match for FY 21 and FY 22					
A. Personnel Services	I		1		I						
MPO staff salaries, fringe benefits, and other deductions	\$1,000	\$58,924	\$64,000	\$22,036	\$145,960	\$30,731					
Subtotal:	\$1,000	\$58,924	\$64,000	\$22,036	\$145,960	\$30,731					
B. Consultant Services	T				T						
Regional Fares and Service Study	\$20,000	\$58,984	\$49,995	\$0	\$128,979	\$27,245					
TDSP Major Update	\$65,000	\$0	\$0	\$0	\$65,000	\$0					
TDP Major Update	\$71,340	\$0	\$0	\$0	\$71,340	\$0					
Subtotal:	\$156,340	\$58,984	\$49,995	\$0	\$265,319	\$27,245					
C. Travel											
MPO Staff and PTNE staff attendance at training and conferences	\$9,000	\$9,600	\$9,600	\$2,000	\$30,200	\$4,800					
Subtotal:	\$9,000	\$9,600	\$9,600	\$2,000	\$30,200	\$4,800					
D. Other Direct Expenses											
Website	\$0	\$0	\$240	\$0	\$240	\$60					
Legal Ads	\$0	\$0	\$0	\$2,760	\$2,760						
Fed Ex/ Postage	\$120	\$120	\$80	\$1,110	\$1,430	\$50					
Office Supplies	\$400	\$400	\$800	\$0	\$1,600	\$300					
Subtotal:	\$520	\$520	\$1,120	\$3,870	\$6,030	\$410					
Total:	\$166,860	\$128,028	\$124,715	\$27,906	\$447,509	\$63,186					

	Task 6 – Transit & TD Planning Budget Detail for FY 2023/24										
Budget Category & Description A. Personnel Services	FHWA PL	Trans. Disad.	Total								
MPO staff salaries, fringe benefits, and other deductions	\$25,000	\$22,036	\$47,036								
Subtotal:	\$25,000	\$22,036	\$47,036								
B. Consultant Services											
TDP Major Update	\$123,883	\$0	\$123,883								
Subtotal:	\$123,883	\$0	\$123,883								
C. Travel											
MPO Staff and PTNE staff attendance at training and conferences	\$7,000	\$2,000	\$9,000								
Subtotal:	\$7,000	\$2,000	\$9,000								
D. Other Direct Expens	es										
Website	\$0	\$0	\$0								
Legal Ads	\$0	\$2,760	\$2,760								
Fed Ex/ Postage	\$120	\$1,110	\$1,230								
Office Supplies	\$400	\$0	\$400								
Subtotal:	\$520	\$3,870	\$4,390								
Total:	\$156,403	\$27,906	\$184,309								

### TASK 7 REGIONAL COORDINATION

#### **PURPOSE:**

Provide for the continuation of a region-wide multimodal transportation planning process in accordance with Federal and State guidelines. To provide training to MPO staff, Board members and advisory committee members to support transportation planning and policy activities in the region.

### PREVIOUS WORK:

- Represented the MPO at local, regional, State and Federal meetings, including quarterly Metropolitan Planning Organization Advisory Council (MPOAC) meetings and Coordinated Urban Transportation Studies (CUTS) meetings.
- Submitted freight projects to MPOAC for prioritization.
- Attendance at Lee MPO TAC and TMOC meetings.
- Conducted Joint Lee/Collier BPAC, CAC, TAC and MPO meets as needed.
- Updated Joint TRIP priorities and regional priorities with Lee County and submitted to FDOT.

### **REQUIRED ACTIVITIES:**

- Conduct Joint Lee/Collier BPAC, CAC, TAC and MPO meetings as needed.
- Staff and MPO Board attend MPOAC meetings and workshops, including freight meetings, noteworthy practices meetings, and MPOAC weekend institute for Governing Board members.
- Staff participate in CUTS meetings and host as required.
- Participate in Lee MPO TAC, BPAC, and TMOC meetings.
- Monitor and participate in statewide plans and programs, including but not limited to FTP, SIS, and Vision Zero.
- Attendance at state and local conferences/meetings on Collier MPO related issues provided by FDOT, FHWA, NHI, USDOT, NTI, etc.
- Monitor and update joint priorities (TRIP, SIS, enhancement, SUNTrail) as necessary. Rank and prioritize for funding.
- Analysis of State and Federal laws and regulations for MPOs, committees and local government officials to aid them in the application of regional transportation policy strategies.
- Coordinate with municipalities to review local plans for consistency with MPO plans.
- Participate in regional freight workshops and seminars.
- Prepare and submit freight priorities as requested.

End Task/Deliverable(s)	Target Date
MPOAC Meeting Participation	Quarterly
CUTS Meeting Participation	Quarterly
Joint Priorities (TRIP, SIS, etc)	Annually – As
	requested by
	FDOT
Joint Lee/Collier MPO Meetings	Annually – As
	needed
Freight Priorities to MPOAC	As requested

**RESPONSIBLE AGENCY: Collier MPO** 

## **Task 7 - Financial Tables**

Task 7- Regional Coordination Estimated Budget Detail for FY 2022/23											
Budget Category & Description	FHWA (PL)	FHWA (SU)	FTA 5305	Trans. Disad.	Total						
A. Personnel Services											
MPO staff salaries, fringe benefits, and other deductions	\$25,000	\$0	0	0	\$25,000						
Subtotal:	\$25,000	<b>\$0</b>	\$0	<b>\$0</b>	\$25,000						
B. Travel											
Travel to MPOAC and any other out of county activities as necessary	\$7,000	\$0	\$0	\$0	\$7,000						
Subtotal:	\$7,000	\$0	\$0	\$0	\$7,000						
Total:	\$32,000	\$0	\$0	\$0	\$32,000						

Task 7- Regional Coordination Estimated Budget Detail for FY 2023/24											
Budget Category & Description	FHWA (PL)	FHWA (SU)	FTA 5305	Trans. Disad.	Total						
A. Personnel Services											
MPO staff salaries, fringe benefits, and other deductions	\$25,000	\$0	0	0	\$25,000						
Subtotal:	\$25,000	\$0	\$0	\$0	\$25,000						
B. Travel											
Travel to MPOAC and any other out of county activities as necessary	\$7,000	\$0	\$0	\$0	\$7,000						
Subtotal:	\$7,000	\$0	\$0	\$0	\$7,000						
Total:	\$32,000	\$0	\$0	\$0	\$32,000						

### TASK 8 LOCALLY FUNDED ACTIVITIES

### **PURPOSE:**

To cover any MPO expenses deemed not eligible or reimbursable by FHWA PL, TD or FTA Section 5305(d) funding.

### **PREVIOUS WORK:**

- Reimbursement of travel and training expenses not eligible for reimbursement from the FHWA PL, TD or FTA Section 5305(d) Grants.
- Payment for staff time to attend safety training and HR training required by Collier County.

### **REQUIRED TASKS:**

End Task/ Deliverable(s)	Target Date
Prepare resolutions and policy positions	As needed
Participate in Collier County required	As needed
Safety and HR training courses	
Payment of any shortfall of consultant or	As needed
personnel costs or any invoices not	
eligible for grant reimbursement.	

**RESPONSIBLE AGENCY: Collier MPO** 

**Task 8 - Financial Tables** 

Task 8 - Locally Funded Activities Estimated Budget Detail for FY 2022/23												
Budget Category & FHWA FHWA FTA Trans. Description (PL) (SU) 5305 Disad. Local Total  A. Miscellaneous Expenses												
Resolutions and policy positions, travel, membership dues, and any other expenses not eligible for grant reimbursement	\$0	\$0	\$0	\$0	\$8,000	\$8,000						
Total:	\$0	\$0	\$0	\$0	\$8,000	\$8,000						

Task 8 - Locally Funded Activities Estimated Budget Detail for FY 2023/24											
Budget Category & FHWA FHWA FTA Trans. Description (PL) (SU) 5305 Disad. Local Total  A. Miscellaneous Expenses											
Resolutions and policy positions, travel, membership dues, and any other expenses not eligible for grant reimbursement	\$0	\$0	\$0	\$0	\$8,000	\$8,000					
Total:	\$0	\$0	\$0	\$0	\$8,000	\$8,000					

SUMMAR	Y TABLES	
4	12	

TABLE 3 – FY 2022/23 AGENCY PARTICIPATION

Task#	Task Description	FHWA	FHWA	FTA Section 5305 (FY 21)	FTA Section 5305(FY 22)	OOT Soft Match	]	Local	TD	Trust	Total	Amount to Consultant
		CPG	CPG	G1V40	G2594							
		PL	SU	Soft Match	Soft Match							
1	Administration	\$ 363,800		\$ -		\$ 80,238	\$	1	\$	-	\$ 444,038	\$ 5,000
2	Data Collection/ Development	\$ 75,000		\$ -		\$ 16,542	\$	1	\$	-	\$ 91,542	\$ 15,000
3	Transportation Improvement Program (TIP)	\$ 30,000		\$ -		\$ 6,617	\$	1	\$	-	\$ 36,617	\$ -
4	Long Range Planning	\$ 78,543	\$ 250,000	\$ -		\$ 17,323	\$	-	\$	-	\$ 345,866	\$ 278,543
5	Special Projects and Systems Planning	\$ 138,133	\$ 100,000	\$ -		\$ 30,466	\$	-	\$	-	\$ 268,599	\$ 187,133
6	Transit and Transportation Disadvantaged	\$ 166,860		\$ 128,028	\$ 124,715	\$ 99,988			\$ 2	7,906	\$ 547,497	\$ 265,319
7	Regional Coordination	\$ 32,000		\$ -		\$ 7,058	\$	-	\$	-	\$ 39,058	\$ -
8	Locally Funded Activities	\$ -		\$ -		\$ -	\$	8,000	\$	-	\$ 8,000	\$ -
	Total fiscal year 2022/23 funds for all tasks	\$ 884,336		\$ 128,028		\$ 258,232	\$	8,000	\$ 2	7,906	\$ 1,306,502	
	Total De-obligation from prior fiscal years	\$ -		\$ -		\$ -	\$	-	\$	-	\$ -	
	Total cost, including carryover, for all tasks	\$ 884,336	\$ 350,000	\$ 128,028	\$ 124,715	\$ 258,232	\$	8,000	<b>\$</b> 2	7,906	\$ 1,781,217	\$ 750,995

	FHWA PL	FHWA SU	FDOT	TD Trust	Collier Co.	Naples	Everglades	Marco Is.	Total
State Support/Match for MPO (1)	\$ -		\$ 258,232	\$ -	\$ -	\$ -	\$ -	\$ -	\$ 258,232
FY 2022/23 Funding	\$ 884,336	\$ 350,000	\$ -	\$ 27,906	\$ -	\$ -	\$ -	\$ -	\$ 1,262,242
FY 2022/23 Local Funding	\$ -		\$ -	\$ -	\$ 5,000	\$ 2,000	\$ -	\$ 1,000	\$ 8,000
5305 Carryover *	\$ -		\$ 252,743	\$ -			\$ -		\$ 252,743
De-Obligation from Prior Fiscal Years			\$ -	\$ -	\$ -	\$ -	\$ -	\$ -	\$ -
Total cost, including carryover, for all tasks	\$ 884,336	\$ 350,000	\$ 510,975	\$ 27,906	\$ 5,000	\$ 2,000	\$ -	\$ 1,000	\$ 1,781,217

<sup>(1)</sup> For FY 2022/2023, FDOT will "soft match" the MPP/PL Funds using toll revenue expenditures as a credit toward the non-Federal matching share.

The amount identified on this line represent the amount of "soft match" required (both State and local) for the amount of Federal PL section 112 funds requested in this UPWP.

<sup>\* -</sup> FTA Section 5305 includes FY 21 and FY 22 funding

TABLE 4 – FY 2022/23 FUNDING SOURCE

Task#	Task Description	FHWA PL Federal	FHWA SU Federal	FTA 5305 Carryforward	FDOT Soft Match	Total Federal Funding	State TD Trust	Local Funding	Total
1	Administration	\$ 363,800			\$ 80,238	\$ 363,800	\$ -	\$ -	\$ 444,038
2	Data Collection/Development	\$ 75,000			\$ 16,542	\$ 75,000	\$ -	\$ -	\$ 91,542
3	(TIP)	\$ 30,000			\$ 6,617	\$ 30,000	\$ -	\$ -	\$ 36,617
4	Long Range Planning	\$ 78,543	\$ 250,000		\$ 17,323	\$ 328,543	\$ -	\$ -	\$ 345,866
5	Special Projects and Systems Planning	\$ 138,133	\$ 100,000		\$ 30,466	\$ 238,133	\$ -	\$ -	\$ 268,599
6	Transit and Transportation Disadvantaged	\$ 166,860		\$ 252,743	\$ 99,988	\$ 166,860	\$ 27,906	\$ 8,000	\$ 555,497
7	Regional Coordination	\$ 32,000			\$ 7,058	\$ 32,000	\$ -	\$ -	\$ 39,058
8	Locally Funded Activities	\$ -			\$ -	\$ -	\$ -	\$ -	\$ -
	tasks	\$ 884,336	\$ 350,000	\$ 252,743	\$ 258,232	\$ 1,234,336	\$ 27,906	\$ 8,000	\$ 1,781,217
State Su	pport/Match for MPO (1)	\$ -	\$ -		\$ 258,232	\$ -	\$ -		\$ 258,232
FY 2022	2/23 Funding	\$ 884,336	\$ 350,000		\$ -	\$ -	\$ 27,906		\$ 1,262,242
FY 2022	2/23 Local Funding	\$ -	\$ -		\$ -	\$ -		\$ 8,000	\$ 8,000
Roll For	ward from Prior Fiscal Year			\$ 252,743	\$ -	\$ -	\$ -		\$ 252,743
Total co	st, including carryover, for all tasks	\$ 884,336	\$ 350,000	\$ 252,743	\$ 258,232	\$ 1,234,336	\$ 27,906	\$ 8,000	\$ 1,781,217

<sup>\*</sup>Soft match includes \$195,046 at .1807% and \$63,186 at 20% to match PTGAs.

TABLE 5 - FY 2023/24 AGENCY PARTICIPATION

Task#	Task Description	FHWA	FHWA	FDOT Soft Match	Local	TD Trust	Total	Amount to Consultant
		CPG	CPG					
		PL	SU					
1	Administration	\$ 368,800	\$ -	\$ 81,340	\$ -	\$ -	\$ 450,140	\$ 5,000
2	Data Collection/ Development	\$ 40,000	\$ -	\$ 8,822	\$ -	\$ -	\$ 48,822	\$ 15,000
3	Transportation Improvement Program (TIP)	\$ 30,000	\$ -	\$ 6,617	\$ -	\$ -	\$ 36,617	\$ -
4	Long Range Planning	\$ 46,846	\$ 300,000	\$ 10,332	\$ -	\$ -	\$ 357,178	\$ 306,846
5	Special Projects and Systems Planning	\$ 134,925	\$ 50,000	\$ 29,758	\$ -	\$ -	\$ 214,683	\$ 104,925
6	Transit and Transportation Disadvantaged	\$ 156,403	\$ -	\$ 34,495	\$ -	\$ 27,906	\$ 218,804	\$ 123,883
7	Regional Coordination	\$ 32,000	\$ -	\$ 7,058	\$ -	\$ -	\$ 39,058	\$ -
8	Locally Funded Activities	\$ -	\$ -	\$ -	\$ 8,000	\$ -	\$ 8,000	\$ -
	Total fiscal year 2022/23 funds for all tasks	\$ 808,974	\$ 350,000	\$ 178,422	\$ 8,000	\$ 27,906	\$ 1,373,302	\$ -
	Total De-obligation from prior fiscal years	\$ -	\$ -	\$ -	\$ -	\$ -	\$ -	\$ -
	Total cost, including carryover, for all tasks	\$ 808,974	\$ 350,000	\$ 178,422	\$ 8,000	\$ 27,906	\$ 1,373,302	\$ 555,654

	FHWA PL	FHWA SU	FDOT	TD Trust	Collier Co.	Naples	Everglades	Marco Is.	Total
State Support/Match for MPO (1)	\$ -	\$ -	\$ 178,422	\$ -	\$ -	\$ -	\$ -	\$ -	\$ 178,422
FY 2023/24 Funding	\$ 808,974	\$ 350,000	\$ -	\$ 27,906	\$ -	\$ -	\$ -	\$ -	\$ 1,186,880
FY 2023/24 Local Funding	\$ -	\$ -	\$ -	\$ -	\$ 5,000	\$ 2,000	\$ -	\$ 1,000	\$ 8,000
De-Obligation from Prior Fiscal Years	\$ -	\$ -	\$ -	\$ -	\$ -	\$ -	\$ -	\$ -	\$ -
Total cost, including carryover, for all tasks	\$ 808,974	\$ 350,000	\$ 178,422	\$ 27,906	\$ 5,000	\$ 2,000	\$ -	\$ 1,000	\$ 1,373,302

<sup>(1)</sup> For FY 2023/2024, FDOT will "soft match" the MPP/PL Funds using toll revenue expenditures as a credit toward the non-Federal matching share.

The amount identified on this line represent the amount of "soft match" required (both State and local) for the amount of Federal PL section 112 funds requested in this UPWP.

### TABLE 6 – FY 2023/24 FUNDING SOURCE

Task#	Task Description	FHWA PL Federal	FHWA SU Federal	FDOT Soft Match	Total Federal Funding	State TD Trust	Local Funding	Total
1	Administration	\$ 368,800		\$ 81,340	\$ 368,800	\$ -	\$ -	\$ 450,140
2	Data Collection/Development	\$ 40,000		\$ 8,822	\$ 40,000	\$ -	\$ -	\$ 48,822
3	Transportation Improvement Program (TIP)	\$ 30,000		\$ 6,617	\$ 30,000	\$ -	\$ -	\$ 36,617
4	Long Range Planning	\$ 46,846	\$ 300,000	\$ 10,332	\$ 346,846	\$ -	\$ -	\$ 357,178
5	Special Projects and Systems Planning	\$ 134,925	\$ 50,000	\$ 29,758	\$ 184,925	\$ -	\$ -	\$ 214,683
6	Transit and Transportation Disadvantaged	\$ 156,403		\$ 34,495	\$ 156,403	\$ 27,906		\$ 218,804
7	Regional Coordination	\$ 32,000		\$ 7,058	\$ 32,000	\$ -	\$ -	\$ 39,058
8	Locally Funded Activities	\$ -		\$ -	\$ -	\$ -	\$ 8,000	\$ 8,000
	Total fiscal year 2023/24 funds for all tasks	\$ 808,974	\$ 350,000	\$ 178,422	\$ 1,158,974	\$ 27,906	\$ 8,000	\$ 1,373,302
					<b>.</b>			
State Supp	port/Match for MPO (1)	\$ -	\$ -	\$ 178,422	\$ -	\$ -		\$ 178,422
FY 2023/24 Funding		\$ 808,974	\$ 350,000	\$ -	\$ -	\$ 27,906		\$ 1,186,880
FY 2023/24 Local Funding		\$ -	\$ -	\$ -	\$ -		\$ 8,000	\$ 8,000
Total cost	, including carryover, for all tasks	\$ 808,974	\$ 350,000	\$ 178,422	\$ 1,158,974	\$ 27,906	\$ 8,000	\$ 1,373,302

APPENDICES	
47	

### APPENDIX A – COMMONLY USED ACRONYMS

Acronym Full Name

AADT Annual Average Daily Traffic ADA Americans with Disability Act

AMPO Association of Metropolitan Planning Organizations

ARRA American Recovery and Reinvestment Act

AASHTO American Association of State Highway and Transportation Officials

AUIR Annual Update and Inventory Report
BCC Board of County Commissioners
BIL Bipartisan Infrastructure Law

**BPAC** Bicycle & Pedestrian Advisory Committee

**CAC** Citizens Advisory Committee

**CAT** Collier Area Transit

CEMP County Emergency Management Plan

**CFR Code of Federal Regulations Community Impact Assessment CIA CIE Capital Improvement Element CIGM Collier Inter-Active Growth Model CIP Capital Improvement Program CMC Congestion Management Committee CMP Congestion Management Process Congestion Management System CMS Comprehensive Operational Analysis COA** 

**COOP** Continuity of Operations Plan

**CORSIM** Corridor Simulation

CR County Road

CRA Community Redevelopment Agency
CTC Community Transportation Coordinator

CTD (Florida) Commission for the Transportation Disadvantaged

CTST Community Traffic Safety Team

CUTR Center for Urban Transportation Research
CUTS Coordinated Urban Transportation Studies

DBE Disadvantaged Business Enterprise
DOPA Designated Official Planning Agency
DRI Development of Regional Impact
EAR Evaluation and Appraisal Report
EMS Emergency Medical Services

ETAT Environmental Technical Advisory Team ETDM Efficient Transportation Decision Making

F.A.C. Florida Administrative Code

FAP Federal Aid Program

FAST Fixing America's Surface Transportation
FDOT Florida Department of Transportation

FHREDI Florida's Heartland Rural Economic Development Initiative

### COMMONLY USED ACRONYMS

Acronym Full Name

FHWA Federal Highway Administration

FM Financial Management

FS Florida Statutes

FSUTMS Florida Standard Urban Transportation Model Structure

FTA Florida Transit Administration FTP Florida Transportation Plan

FY Fiscal Year

**GIS** Geographical Information System

ICAR Intergovernmental Coordination and Review ICE Intergovernmental Coordination Element IIJA Infrastructure Investment and Jobs Act

IJR Interchange Justification Report

IT Information Technology

ITS Intelligent Transportation Systems
JARC Job Access Reverse Commute
JPA Joint Participation Agreement

LAP Local Agency Program

LCB Local Coordinating Board for the Transportation Disadvantaged

LEP Limited English Proficiency
LinC Lee in Collier Transit Service

LOS Level of Service

LRTP Long Range Transportation Plan

MAP-21 Moving Ahead for Progress in the 21st Century

MMP Master Mobility Plan

MMTPP Metropolitan Multimodal Transportation Planning Process

MPO Metropolitan Planning Organization (includes references to the organization,

**MPO Board, Staff and Committees)** 

MPOAC Metropolitan Planning Organization Advisory Council

MPP Metropolitan Planning Program
NTD National Transit Database

PD&E Project Development & Environment

PEA Planning Emphasis Area
PIP Public Involvement Plan
PL Highway Planning Funds

PTNE Public Transit and Neighborhood Enhancement

PTOP Public Transportation Operation Plan

QRC Quick Response Code RFP Request for Proposal

ROW Right-of-Way

SCE Sociocultural Effects

SE Socioeconomic

SHS State Highway System

### **COMMONLY USED ACRONYMS**

**Acronym** Full Name

SIS Strategic Intermodal System

SR State Road

SSPP System Safety Program Plan

**SWFRPC** Southwest Florida Regional Planning Council

**TAC** Technical Advisory Committee

TAZ Traffic Analysis Zone

TD Transportation Disadvantaged

TDM Transportation Demand Management

TDP Transit Development Plan

TDSP Transportation Disadvantaged Service Plan
TIP Transportation Improvement Program
TMA Transportation Management Area
TSM Transportation Systems Management

TRIP Transportation Regional Incentive Program

ULAM Urban Land Allocation Model UPWP Unified Planning Work Program

**USC** United States Code

**USDOT** United States Department of Transportation

UZA Urbanized Area
VE Value Engineering

**ZDATA Zonal Data (land use and socio-economic)** 

### APPENDIX B – PLANNING STUDIES IN THE MPO AREA

This list is compiled and/or updated by the Collier MPO staff for the purposes of regional planning. It is included here for reference.

**SR 29 (in Collier County)** – FDOT is completing a PD&E study that looks at several alternatives to provide more capacity through Immokalee. An alternative has been endorsed by the MPO Board, but the PD&E has not been approved by FHWA. This project has been going on since 2007. The Collier MPO 2045 Needs Plan and Cost Feasible Plan include this project

<u>Old US 41 (Lee/Collier County)</u> – FDOT is completing a PD&E study to evaluate alternatives for capacity and sidewalk improvements.

<u>Collier Blvd.</u> (Bridge Location Analysis from Golden Gate Parkway to Golden Gate Main Canal) – The design of this project reached approximately 60% plan phase and then was placed on hold. Collier County is revising the plans and permits and completing a study to look at the current traffic and future traffic to recommend a bridge crossing location. It is anticipated that a bridge crossing location will be recommended to the BCC.

<u>Veteran's Memorial Blvd. Study</u> – Collier County is studying from just west of the new High School entrance to Old US41 and the continuing on to US41. This work is being coordinated with the FDOT PD&E that is currently ongoing for Old US41 in Lee and Collier Counties. The purpose of this study is to more clearly define the corridor for the roadway and to start the environmental permitting process.

<u>Immokalee Area Transportation Network Study</u> – Collier County has initiated a multi-modal transportation planning study that will compile transportation and mobility projects to complete connections and expand mobility in the Immokalee area. The project will develop recommendations that identify enhancements to mobility for all transportation users including bicycle and pedestrians, transit riders and well as vehicles. It is anticipated that the tools developed from this plan could be used by the MPO, CRA, the County and other agencies to identify resources and advance projects.

### I-75 Masterplan Studies

The Southwest Connect<sup>TM</sup> I-75 South Corridor Master Plan is evaluating improvements to I-75 in both Collier and Lee counties. The project team has completed the traffic analysis and currently evaluating alternatives along the corridor. The range of improvements under consideration include widening, managed lanes, modifying existing interchanges, and evaluating the need for new interchanges. The Master Plan tentative schedule includes public outreach in the fall of 2022 and will draft the Master Plan by the end of 2022.

APPENDIX C – STATEMENTS AND ASSURANCES				
	52			

525-010-08 POLICY PLANNING

# UNIFIED PLANNING WORK PROGRAM (UPWP) STATEMENTS AND ASSURANCES

#### DEBARMENT and SUSPENSION CERTIFICATION

As required by the USDOT regulation on Governmentwide Debarment and Suspension at 49 CFR 29.510

- (1) The Collier MPO hereby certifies to the best of its knowledge and belief, that it and its principals:
  - (a) Are not presently debarred, suspended, proposed for debarment, declared ineligible, or voluntarily excluded from covered transactions by any federal department or agency;
  - (b) Have not, within a three-year period preceding this proposal, been convicted of or had a civil judgment rendered against them for commission of fraud or a criminal offense in connection with obtaining, attempting to obtain, or performing a public (federal, state or local) transaction or contract under a public transaction, violation of federal or state antitrust statutes; or commission of embezzlement, theft, forgery, bribery, falsification or destruction of records, making false statements, or receiving stolen property;
  - (c) Are not presently indicted for or otherwise criminally or civilly charged by a governmental entity (federal, state or local) with commission of any of the offenses listed in paragraph
     (b) of this certification; and
  - (d) Have not, within a three-year period preceding this certification, had one or more public transactions (federal, state or local) terminated for cause or default.
- (2) The Collier MPO also hereby certifies that if, later, it becomes aware of any information contradicting the statements of paragraphs (a) through (d) above, it will promptly provide that information to the U.S.D.O.T.

Name:	Councilman Paul Perry	Date	
Title:	MPO Chairman (or designee)		

#### LOBBYING CERTIFICATION for GRANTS, LOANS and COOPERATIVE AGREEMENTS

In accordance with Section 1352 of Title 31, United States Code, it is the policy of the Collier MPO that:

- (1) No Federal or state appropriated funds have been paid or will be paid by or on behalf of the Collier MPO, to any person for influencing or attempting to influence an officer or employee of any Federal or state agency, or a member of Congress or the state legislature in connection with the awarding of any Federal or state contract, the making of any Federal or state grant, the making of any Federal or state loan, extension, continuation, renewal, amendment, or modification of any Federal or state contract, grant, loan, or cooperative agreement.
- (2) If any funds other than Federal appropriated funds have been paid or will be paid to any person for influencing or attempting to influence an officer or employee of any Federal agency, a Member of Congress, an officer or employee of Congress, or an employee of a Member of Congress in connection with this Federal contract, grant, loan or cooperative agreement, the undersigned shall complete and submit Standard Form-LLL, "Disclosure Form to Report Lobbying," in accordance with its instructions.
- (3) The Collier MPO shall require that the language of this certification be included in the award documents for all subawards at all tiers (including subgrants and contracts and subcontracts under grants, subgrants, loans, and cooperative agreement), which exceeds \$100,000, and that all such subrecipients shall certify and disclose accordingly.
- (4) This certification is a material representation of fact upon which reliance was placed when this transaction was made or entered into. Submission of this certification is a prerequisite for making or entering into this transaction imposed by Section 1352, Title 31, U.S. Code. Any person who fails to file the required certification shall be subject to a civil penalty of not less than \$10,000 and not more than \$100,000 for each failure.

Name:	Councilman Paul Perry	Date
Title:	MPO Chairman (or designee)	

#### DISADVANTAGED BUSINESS ENTERPRISE UTILIZATION

It is the policy of the Collier MPO that disadvantaged businesses, as defined by 49 Code of Federal Regulations, Part 26, shall have an opportunity to participate in the performance of MPO contracts in a nondiscriminatory environment. The objectives of the Disadvantaged Business Enterprise Program are to ensure non-discrimination in the award and administration of contracts, ensure firms fully meet eligibility standards, help remove barriers to participation, create a level playing field, assist in development of a firm so it can compete successfully outside of the program, provide flexibility, and ensure narrow tailoring of the program.

The Collier MPO, and its consultants shall take all necessary and reasonable steps to ensure that disadvantaged businesses have an opportunity to compete for and perform the contract work of the Collier MPO, in a non-discriminatory environment.

The Collier MPO shall require its consultants to not discriminate on the basis of race, color, national origin and sex in the award and performance of its contracts. This policy covers in part the applicable federal regulations and the applicable statutory references contained therein for the Disadvantaged Business Enterprise Program Plan, Chapters 337 and 339, Florida Statutes, and Rule Chapter 14-78, Florida Administrative Code

Name:	Councilman Paul Perry	Date
Title:	MPO Chairman (or designee)	

#### TITLE VI/ NONDISCRIMINATION ASSURANCE

Pursuant to Section 9 of US DOT Order 1050.2A, the Collier MPO assures the Florida Department of Transportation (FDOT) that no person shall on the basis of race, color, national origin, sex, age, disability, family or religious status, as provided by Title VI of the Civil Rights Act of 1964, the Civil Rights Restoration Act of 1987, the Florida Civil Rights Act of 1992 and other nondiscrimination authorities be excluded from participation in, be denied the benefits of, or be otherwise subjected to discrimination or retaliation under any program or activity.

The Collier MPO further assures FDOT that it will undertake the following with respect to its programs and activities:

- Designate a Title VI Liaison that has a responsible position within the organization and access to the Recipient's Chief Executive Officer.
- Issue a policy statement signed by the Chief Executive Officer, which expresses its
  commitment to the nondiscrimination provisions of Title VI. The policy statement shall be
  circulated throughout the Recipient's organization and to the general public. Such
  information shall be published where appropriate in languages other than English.
- Insert the clauses of Appendices A and E of this agreement in every contract subject to the Acts and the Regulations
- Develop a complaint process and attempt to resolve complaints of discrimination against sub-recipients. Complaints against the Recipient shall immediately be forwarded to the FDOT District Title VI Coordinator.
- 5. Participate in training offered on Title VI and other nondiscrimination requirements.
- If reviewed by FDOT or USDOT, take affirmative action to correct any deficiencies found within a reasonable time period, not to exceed ninety (90) calendar days.
- Have a process to collect racial and ethnic data on persons impacted by your agency's programs.

THIS ASSURANCE is given in consideration of and for the purpose of obtaining any and all federal funds, grants, loans, contracts, properties, discounts or other federal financial assistance under all programs and activities and is binding. The person whose signature appears below is authorized to sign this assurance on behalf of the Recipient.

Name:	Councilman Paul Perry	Date	
Title:	MPO Chairman (or designee)		

## PLORIDA DEPARTMENT OF TRANSPORTATION UNIFIED PLANNING WORK PROGRAM (UPWP) STATEMENTS AND ASSURANCES

#### APPENDICES A and E

During the performance of this contract, the contractor, for itself, its assignees and successors in interest (hereinafter referred to as the "Contractor") agrees as follows:

- (1) Compliance with Regulations: The Contractor shall comply with the Regulations relative to nondiscrimination in Federally-assisted programs of the U.S. Department of Transportation (hereinafter, "USDOT") Title 49, Code of Federal Regulations, Part 21, as they may be amended from time to time, (hereinafter referred to as the Regulations), which are herein incorporated by reference and made a part of this Agreement.
- (2) Nondiscrimination: The Contractor, with regard to the work performed during the contract, shall not discriminate on the basis of race, color, national origin, sex, age, disability, religion or family status in the selection and retention of subcontractors, including procurements of materials and leases of equipment. The Contractor shall not participate either directly or indirectly in the discrimination prohibited by section 21.5 of the Regulations, including employment practices when the contract covers a program set forth in Appendix B of the Regulations.
- (3) Solicitations for Subcontractors, including Procurements of Materials and Equipment: In all solicitations made by the Contractor, either by competitive bidding or negotiation for work to be performed under a subcontract, including procurements of materials or leases of equipment; each potential subcontractor or supplier shall be notified by the Contractor of the Contractor's obligations under this contract and the Regulations relative to nondiscrimination on the basis of race, color, national origin, sex, age, disability, religion or family status.
- (4) Information and Reports: The Contractor shall provide all information and reports required by the Regulations or directives issued pursuant thereto, and shall permit access to its books, records, accounts, other sources of information, and its facilities as may be determined by the Florida Department of Transportation, the Federal Highway Administration, Federal Transit Administration, Federal Aviation Administration, and/or the Federal Motor Carrier Safety Administration to be pertinent to ascertain compliance with such Regulations, orders and instructions. Where any information required of a Contractor is in the exclusive possession of another who fails or refuses to furnish this information the Contractor shall so certify to the Florida Department of Transportation, the Federal Highway Administration, Federal Transit Administration, Federal Aviation Administration, and/or the Federal Motor Carrier Safety Administration as appropriate, and shall set forth what efforts it has made to obtain the information.
- (5) Sanctions for Noncompliance: In the event of the Contractor's noncompliance with the nondiscrimination provisions of this contract, the Florida Department of Transportation shall impose such contract sanctions as it or the Federal Highway Administration, Federal Transit Administration, Federal Aviation Administration, and/or the Federal Motor Carrier Safety Administration may determine to be appropriate, including, but not limited to:
  - Withholding of payments to the Contractor under the contract until the Contractor complies, and/or
  - ь. Cancellation, termination or suspension of the contract, in whole or in part.

- (6) Incorporation of Provisions: The Contractor shall include the provisions of paragraphs (1) through (7) in every subcontract, including procurements of materials and leases of equipment, unless exempt by the Regulations, or directives issued pursuant thereto. The Contractor shall take such action with respect to any subcontract or procurement as the Florida Department of Transportation, the Federal Highway Administration, Federal Transit Administration, Federal Aviation Administration, and/or the Federal Motor Carrier Safety Administration may direct as a means of enforcing such provisions including sanctions for noncompliance. In the event a Contractor becomes involved in, or is threatened with, litigation with a subcontractor or supplier as a result of such direction, the Contractor may request the Florida Department of Transportation toenter into such litigation to protect the interests of the Florida Department of Transportation, and, in addition, the Contractor may request the United States to enter into such litigation to protect the interests of the United States.
- (7) Compliance with Nondiscrimination Statutes and Authorities: Title VI of the Civil Rights Act of 1964 (42 U.S.C. § 2000d et seq., 78 stat. 252), (prohibits discrimination on the basis of race, color, national origin); and 49 CFR Part 21; The Uniform Relocation Assistance and Real Property Acquisition Policies Act of 1970, (42 U.S.C. § 4601), (prohibits unfair treatment of persons displaced or whose property has been acquired because of Federal or Federal-aid programs and projects); Federal-Aid Highway Act of 1973, (23 U.S.C. § 324 et seq.), (prohibits discrimination on the basis of sex); Section 504 of the Rehabilitation Act of 1973, (29 U.S.C. § 794 et seq.), as amended, (prohibits discrimination on the basis of disability); and 49 CFR Part 27; The Age Discrimination Act of 1975, as amended, (42 U.S.C. § 6101 et seq.), (prohibits discrimination on the basis of age); Airport and Airway Improvement Act of 1982, (49 USC § 471, Section 47123), as amended, (prohibits discrimination based on race, creed, color, national origin, or sex); The Civil Rights Restoration Act of 1987, (PL 100-209), (Broadened the scope, coverage and applicability of Title VI of the Civil Rights Act of 1964, The Age Discrimination Act of 1975 and Section 504 of the Rehabilitation Act of 1973, by expanding the definition of the terms "programs or activities" to include all of the programs or activities are Federally funded or not); Titles II and III of the Americans with Disabilities Act, which prohibit discrimination on the basis of disability in the operation of public entities, public and private transportation systems, places of public accommodation, and certain testing entities (42 U.S.C. §§ 12131 12189) as implemented by Department of Transportation regulations at 49 C.F.R. parts 37 and 38; The Federal Aviation Administration's Non-discrimination assume propulations and Low-Income Populations, which ensures non-discrimination against minority populations by discouraging programs, policies, and activities with disproportionately hi

APPENDIX D – RESPONSE TO COMMENTS	
59	

Agency	Comment Type	Comment	Response	Page
TAC -	Editorial	The CIGM target date	The target date has been revised to reflect that this	24
Collier		shown in Task 2 is March	task is ongoing.	
County		2021. Should it be 2023?		
FDOT	Enhancement	Financial Management	Acknowledged. The FM #s have been revised on the	Cover pg.
		(FM) #s PL: 439314-4-14-	cover pg.	
		01 & SU: 439314-4-14-02		
FDOT	Enhancement	Federal Aid Program	Acknowledged. The FAP # has been revised on the	Cover pg.
		(FAP): # 0313-060-M	cover pg.	
FDOT	Enhancement	SU Fund Amount for FY	Acknowledged. The total SU funds have been	
		23 and FY 24 anticipated at	revised to \$700,000	
		\$700,000	·	
FDOT	Editorial	Great job Brandy!	Thank you for your positive comments.	
		Everything is included,	J J 1	
		very concise, reader		
		friendly, accurate and well		
		organized! Kudos to you!!		
FHWA	Critical	The SU Funds are not listed	Acknowledged. FDOT is working to revise the	43-46
		in FDOT's "Tentative	spreadsheet. The final UPWP amounts will match	
		UPWP Funds" \$450,000 in	the referenced spreadsheet.	
		Year 1 (22/23) & and 2		
		(23/24)		
FHWA	Critical	Task 4 - \$350,000 (SU)	Understood. The scope of work for the LRTP will	29
		consultant for the LRTP in	be sent to FDOT and FHWA prior to starting the	
		22/23. FHWA must review	task.	
		& approve the scope of		
		work prior to MPO starting		
		the task. This will be noted		
		in the UPWP Approval		
		Letter.		
FHWA	Critical	Task 4 - \$46,846 (PL) &	Understood. The scope of work for the LRTP will	29
		\$400,000 (SU) consultant	be sent to FDOT and FHWA prior to starting the	
		for the LRTP in 23/24.	task.	
		FHWA must review &		
		approve the scope of work		
		prior to MPO starting the		
		task. This will be noted in		
		the UPWP Approval Letter.		
FHWA	Critical	Task 5 - \$20,000 (SU) for	This task is a continuation from the previous UPWP.	32
		the CMP in 22/23 FHWA	FHWA has reviewed and approved the scope of	
		must review & approve the	services previously.	
		scope of work prior to		
		MPO starting the task.		
		This will be noted in the		
		UPWP Approval Letter.		
FHWA	Critical	Task 5 - \$100,000 (SU) for	Understood. The scope of work for the TSPR will	32
		the Trans System Perf.	be sent to FDOT and FHWA prior to starting the	
		Report in 22/23 FHWA	task.	

Agency	Comment Type	Comment	Response	Page
		must review & approve the scope of work prior to MPO starting the task. This will be noted in the UPWP Approval Letter.		
FHWA	Other	When submitting the final UPWP for approval, please include a copy of all documents to all the reviewing agencies.	Understood. Signed agreements and certifications will be included in the final document.	General
FHWA	Critical	Task 5 - \$67,133 (PL) for the Bike/Ped Master Plan in 22/23. FHWA must review & approve the scope of work prior to MPO starting the task. This will be noted in the UPWP approval letter.	Understood. The scope of work for the BPMP will be sent to FDOT and FHWA prior to starting the task.	32
FHWA	Critical	Task 5 - \$50,000 (SU) for the Trans System Perf. Report in 23/24. FHWA must review & approve the scope of work prior to MPO starting the task. This will be noted in the UPWP approval letter.	Understood. The scope of work for the TSPR will be sent to FDOT and FHWA prior to starting the task.	32
FHWA	Critical	Task 5 - \$54,925 (PL) for the Bike/Ped Master Plan in 23/24. FHWA must review & approve the scope of work prior to MPO starting the task. This will be noted in the UPWP approval letter	Understood. The scope of work for the BPMP will be sent to FDOT and FHWA prior to starting the task.	32
FHWA	Other	Note, any equipment purchases equal to or greater than \$5,000 must have FHWA prior review and approval.	Understood.	
FTA Region IV	Other	If funding is being carried over from the prior-year UPWP, carry over amounts and activities should be listed in the document.	Understood. Carryover funding and activities have been listed in Task 6.	
FTA Region IV		Please identify any incomplete work elements or activities financed with Federal planning assistance awarded in previous fiscal years as carryover activities.	Activities have been listed as continued from previous fiscal years have been shown as carryover activities.	General
FTA Region IV		If any programmed 5305(d) funds are estimates, coordination with the State DOT may be required for UPWP modifications or	Understood. The MPO will coordinate with the State DOT to ensure that accurate amounts are reflected in the UPWP as actual funding is updated	General

Agency	Comment Type	Comment	Response	Page
		amendment after review of		
		FTA apportionments.		
FTA		If planning activities are	Understood. PTNE has been notified that any	General
Region		proposed for funding under	planning activities proposed for funding under FTA	
IV		FTA Section 5307 or other	Section 5307 must be listed in the UPWP. They	
		FTA program, please	have not identified any studies at this point. If a	
		ensure they're listed and	study is identified in the future, the UPWP will be	
		programmed in the UPWP	amended to include the study and funding.	
		(even if being undertaken		
		by the transit agency and		
		not the TPO).		
FTA		The metropolitan	Understood. This is noted in the purpose and	General
Region		transportation planning	required activities of Task 6.	
IV		process should provide for		
		the establishment and use		
		of a performance-based		
		approach		
		includes Transit Asset		
		Management (TAM) and		
		Public Transportation		
		Agency Safety Plans		
		(PTASP), which require		
		integration into the TIP and		
		LRTP to the maximum		
		extent practicable		

APPENDIX E – MPO RESOLUTION											
	63										

#### **RESOLUTION 2022-04**

RESOLUTION OF THE COLLIER METROPOLITAN PLANNING ORGANIZATION AUTHORIZING THE MPO CHAIR TO EXECUTE THE METROPOLITAN PLANNING ORGANIZATION AGREEMENT AND THE 2022/23-2023/24 UNIFIED PLANNING WORK PROGRAM APPROVED ON MAY 13, 2022.

**WHEREAS**, the Collier Metropolitan Planning Organization (MPO) has the authority to execute the Metropolitan Planning Organization Agreement (the "Agreement") (per 23 U.S.C § 134, 23 CFR § 450 and F.S. § 339.175) and the 2022/23-2023/24 Unified Planning Work Program (the "UPWP) (per 23 CFR § 450.308(b) and F.S. § 339.175(9); and

**WHEREAS**, on May 13, 2022, the MPO Chair reviewed and approved the FY 2022/23-2023/24 UPWP and the Agreement.

### NOW, THEREFORE, BE IT RESOLVED BY THE COLLIER METROPOLITAN PLANNING ORGANIZATION THAT:

- 1. The Collier MPO has the authority to execute the attached: (a) Metropolitan Planning Organization Agreement, and (b) the 2022/23-2023/24 Unified Planning Work Program.
- 2. The Collier MPO authorizes its Chair to execute the UPWP and the Agreement.
- 3. The Collier MPO authorizes its Chair to sign any other related documents that may be required to process the UPWP and the Agreement.

This Resolution was PASSED and DULY ADOPTED by the Collier Metropolitan Planning Organization Board on May 13, 2022.

Attest:	COLLIER COUNTY METROPOLITAN PLANNING ORGANIZATION
By: Anne McLaughlin Collier MPO Executive Director	By:  Council Member Paul Perry MPO Chairman
Approved as to form and legality:	
Scott R. Teach, Deputy County Attorney	

# EXECUTIVE SUMMARY COMMITTEE ACTION ITEM 7B

Endorse Updated Shared-Use Non-Motorized (SUN) Trail Alignment for the Florida Greenways and Trails System Map

**<u>OBJECTIVE:</u>** For the Committee to endorse the updated SUN Trail alignment for the Florida Greenways and Trails System Map.

<u>CONSIDERATIONS</u>: The Florida Department of Environmental Protection, Office of Greenways and Trails (OGT) is updating the Florida Greenways and Trails System Plan, including the Opportunity and Priority maps. The previous update occurred in 2018. The deadline for submitting is May 31<sup>st</sup>. Individuals and stakeholders (including local governments and MPOs) may submit comments. More information can be found at this link: <u>Florida Greenways and Trails System Plan and Maps | Florida Department of Environmental Protection</u>

The MPO's process and timeline for meeting the May 31st submittal deadline is as follows:

April 19: BPAC review and endorse
 April 25: TAC/CAC review and endorse

May 13: MPO Board approvalMay 31: OGT submittal deadline

The Naples Pathways Coalition (NPC) is recommending an update to the MPO's SUN Trail alignment based on the analysis and public input produced thus far on the Feasibility Study for the Paradise Coast Trail, which is ongoing at this time. The proposed alignment, **Attachment 1**, is a further refinement of the recommended alignment shown in the MPO's Bicycle and Pedestrian Master Plan (2019).

Staff will provide an update at the meeting on the action taken by the BPAC.

**STAFF RECOMMENDATION:** For the Committee to endorse the updated SUN Trail alignment shown in **Attachment 1** for the MPO to submit for inclusion in the Florida Greenways and Trails System map.

Prepared By: Anne McLaughlin, Executive Director

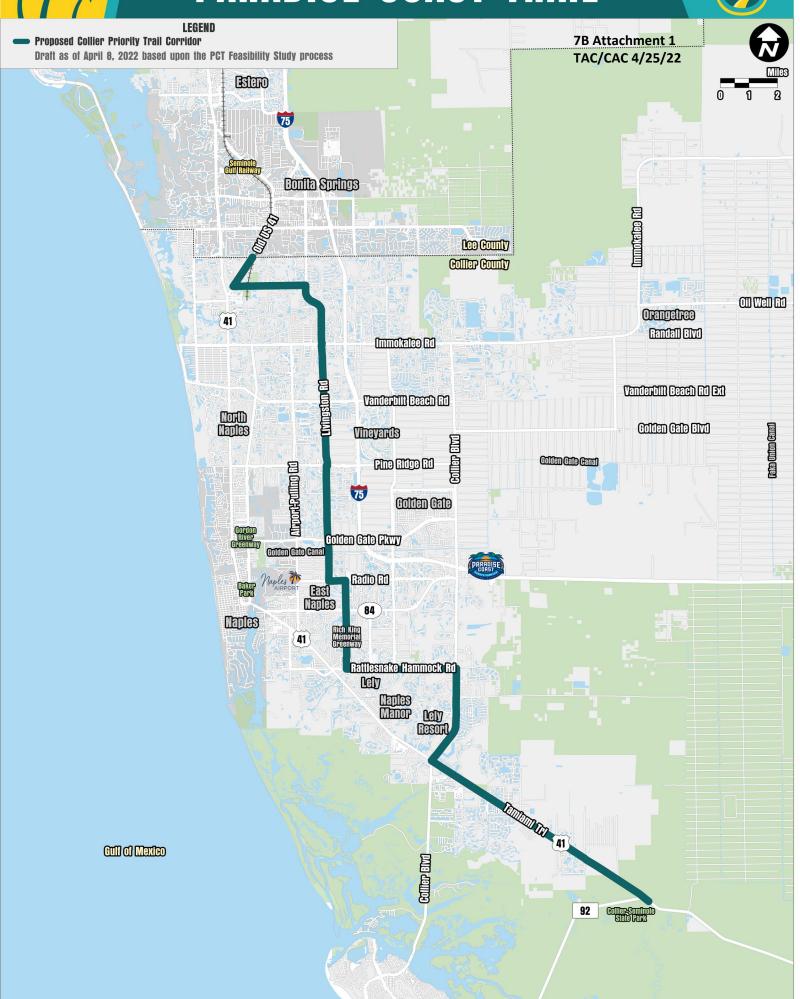
#### **ATTACHMENT(S):**

1. Proposed Collier Priority Trail Corridor based on Paradise Coast Trail Feasibility Study process.



# PARADISE COAST TRAIL





## EXECUTIVE SUMMARY REPORTS AND PRESENTATIONS ITEM 8A

#### Everglades City Copeland Ave Sidewalk & SR 90 at Oasis Visitor Center Project Presentation

**OBJECTIVE:** For the committee to receive a presentation from FDOT on the Everglades City Copeland Avenue Sidewalk and the SR 90 at the Oasis Visitor Center projects.

**CONSIDERATIONS:** David Agacinski, FDOT, will give a presentation on the Everglades City Copeland Avenue Sidewalk project (FPN 437096-1) and new dedicated turn lanes on SR 90 (US 41) at the Oasis Visitor Center (FPN 441975-1).

**STAFF RECOMMENDATION:** That the committee receive the presentation and have the opportunity ask questions.

#### **ATTACHMENT(S):**

1. FDOT Copeland Ave Sidewalks and SR 90 at Oasis Visitor Center presentation

Prepared By: Scott Philips, Principal Planner

FPID 437096-1-52-01: Copeland Ave (CR 29) Sidewalk from Chokoloskee Bay Bridge to North of Broadway Ave and FPID 441975-1-52-01: SR 90 (US 41) at Oasis Visitor Center

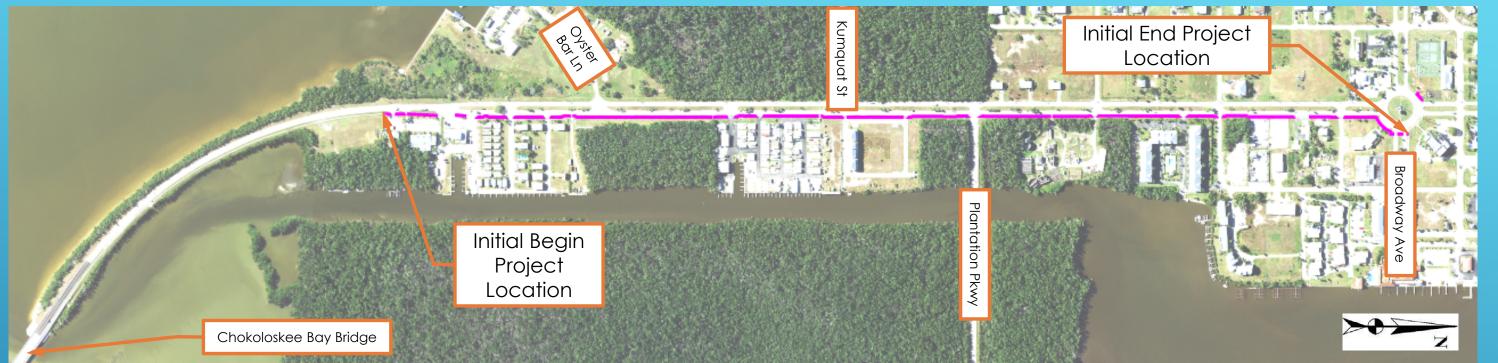








### FPID 437096-1-52-01: Copeland Ave (CR 29) Sidewalk from Chokoloskee Bay Bridge to North of Broadway Ave



### **Initial Project Scope**

Replace the existing deteriorated 4'-5' wide asphalt path with a 6' wide concrete sidewalk along the east side of Copeland Ave from 1000' south of Oyster Bar Ln to Broadway Ave





### FPID 437096-1-52-01: Copeland Ave (CR 29) Sidewalk from Chokoloskee Bay Bridge to North of Broadway Ave



### <u>Updated Project Scope</u>

Begin Project: add an additional 1,600' of 6' wide concrete sidewalk to the south to connect to the existing concrete sidewalk just north of the Chokoloskee Bay Bridge

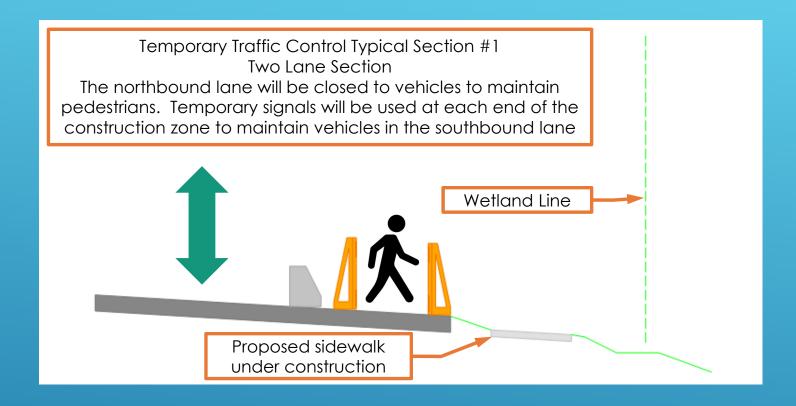
End Project: modify the existing roundabout to provide a continuous sidewalk around the roundabout

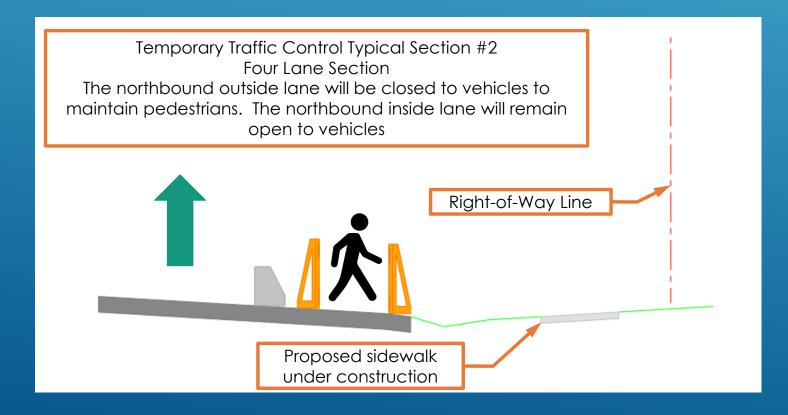
These additional improvements were incorporated into the project by working with Collier County and the Collier MPO to secure additional construction funding





### FPID 437096-1-52-01: Copeland Ave (CR 29) Sidewalk from Chokoloskee Bay Bridge to North of Broadway Ave







### FPID 441975-1-52-01: SR 90 (US 41) at Oasis Visitor Center



National Park Service submitted an application to add turn lanes at the Oasis Visitor Center along SR 90 (US 41) to help improve safety for turning vehicles due to the high-speed nature of the corridor

### FPID 441975-1-52-01: SR 90 (US 41) at Oasis Visitor Center



### **Project Scope**

Construct a dedicated eastbound left turn lane and a dedicated westbound right turn lane with a bicycle keyhole lane at the Oasis Visitor Center entrance

# FPID 437096-1-52-01: Copeland Ave (CR 29) Sidewalk from Chokoloskee Bay Bridge to North of Broadway Ave and

FPID 441975-1-52-01: SR 90 (US 41) at Oasis Visitor Center

### **Project Schedule**

Let to Construction: June 2022
Approximate Begin Construction Date: September 2022
Approximate End Construction Date: June 2023

### **Contact Information**

FDOT Project Manager: David Agacinski

Phone: (239) 225-1924

Email: david.agacinski@dot.state.fl.us









# EXECUTIVE SUMMARY REPORTS AND PRESENTATIONS ITEM 8B

#### **Update on Draft 2022 Transportation Regional Incentive Program (TRIP) Priorities**

**OBJECTIVE:** For the committee to receive an update on the 2022 TRIP priorities.

<u>CONSIDERATIONS:</u> Each year, Lee County and Collier MPO staff coordinate the review of proposed additions, deletions and adjustments to the prior year's priority list. The draft list for 2022 is shown in **Attachment 1.** 

The Joint 2022 Lee County/Collier MPO TRIP priorities will go to the Committee in May for endorsement, and to the MPO Board in June for adoption.

**STAFF RECOMMENDATION:** That the committee receive an update on the 2022 TRIP priorities and have the opportunity ask questions.

#### **ATTACHMENT(S):**

1. Draft 2022 Joint Lee/Collier TRIP Priorities

Prepared By: Anne McLaughlin, Executive Director

#### Joint TRIP Priorities for Lee and Collier for 2022

Sponsor	Route	From	То	Proposed Improvement	Requested Phase	Total Cost	Requested TRIP Funds	Staff Priority Order	State Funding Level	Fiscal Year	(1) Utilizing or relieveing an SIS Facility	(2) SIS Connectiv ity	(3) County Enterprise Zones, Rural Area Economic Concern	(4) Corridor Managemen t Techniques	(5) Production Readiness	(6) TRIP Funding Not Receive d	(7) Job Access and Economic Stimulus	(8) Peformance on Previous TRIP Projects	(9) Overmatc h	(10) Public Private Partnerships	
2021/2022																					
Lee County	Corkscrew Road	E.of Ben Hill Griffin	Bella Terra	2L to 4L	CST	\$24,525,000	\$6,975,000	Funded	\$ 2,651,966	FY 21/22	3	3	0	3	5	0	4	2	3	0	23
Lee County	Ortiz	Colonial Blvd	SR 82	2L to 4L	CST	\$16,520,000	\$4,000,000				3	0	2	3	5	0	4	2	3	0	22
2022/2023																					
Lee County	Corkscrew Road	Bella Terra	Alico Road	2L to 4L	CST	\$16,068,000	\$4,000,000				3	3	0	3	5	0	4	2	3	0	23
Lee County	Three Oaks Ext.	Fiddlesticks Canal Crossing	Pony Drive	New 4L	CST	\$60,774,000	\$8,000,000				3	0	0	3	5	0	4	2	3	0	20
2023/2024																					
Collier County	Collier Blvd	Const	Golden Gate Pkwy	4L to 6L	Des/Build	\$38,664,000	\$5,000,000				3	3	0	3	5	0	4	2	3	0	23
Lee County	Three Oaks Ext.	Pony Drive	Daniels Parkway	New 4L	CST	\$31,720,000	\$7,500,000				3	0	0	3	5	0	4	2	3	0	20
Collier County	Vanderbilt Beach Rd	US 41	E. of Goodlette	4L to 6L	CST	\$8,428,875	\$4,214,438	Funded	\$ 4,214,438	FY 24/25	3	0	0	3	5	0	4	2	1	0	18
Collier County	Veterans Memorial Boulevard	High School Entrance	US 41	New 4L/6L	CST	\$14,800,000	\$6,000,000				3	0	0	3	5	0	4	2	1	0	18
Lee County	Burnt Store Rd	Van Buren Pkwy	Charlotte Co/L	2L to 4L	PE	\$8,320,000	\$4,100,000				3	3	0	3	1	0	4	2	1	0	17
2024/2025																					
Collier County	Vanderbilt Beach Rd	16th Street	Everglades Blvd	New 2L	CST	\$19,050,000	\$4,125,000				3	0	3	3	5	0	4	2	3	0	23
Lee County	Ortiz Avenue	SR 82	Luckett Road	2L to 4L	CST	\$28,475,000	\$5,000,000				3	0	2	3	5	0	4	2	3	0	22
Collier County	Santa Barbara/Logan Blvd.	Painted Leaf Lane	Pine Ridge Road	Operational Imp.	CST	\$8,000,000	\$4,000,000				3	0	0	3	5	0	4	2	1	0	18
Collier County	Goodlette Road	Vanderbilt Beach Road	Immokalee Road	2L to 4L	CST	\$5,500,000	\$2,750,000	Funded	\$ 2,750,000	FY 23/24	3	0	0	3	5	0	4	2	1	0	18
2025/2026																					
Lee County	Alico Extension	Alico Road	SR 82	New 4L	CST	\$106,540,000	\$8,000,000				3	3	0	5	5	0	4	2	5	0	27
Lee County	Ortiz Avenue	Luckett Road	SR 80	2L to 4L	CST	\$28,418,000	\$5,000,000				3	0	2	3	5	0	4	2	3	0	22
2026/2027																					
																		1			
2027/2028		•														-					
Collier County	Oil Well Road	Everglades	Oil Well Grade Rd.	2L to 6L	CST	\$54,000,000	\$6,000,000				3	3	3	3	5	0	4	2	3	0	26
Collier County	Immokalee Road	At Livingston Road		Major Intersect.	PE	\$4,500,000	\$1,000,000				3	3	0	3	1	0	4	2	3	0	19
Collier County	Immokalee Road - Shoulder Project	Logan Blvd	Livingston Rd	Shoulders	CST	\$15,000,000					3	0	0	3	5	0	4	2		0	17
Collier County	Randall Blvd	Everglades	8th	2L to 6L		•					3	0	0	3		0	4	2		0	12
Collier County	Everglades Blvd	VBR Ext.	Oil Well	2L to 4L							3	0	0	3		0	4	2		0	12

# EXECUTIVE SUMMARY REPORTS AND PRESENTATIONS ITEM 8C

#### **Update on Draft FY 2023-2027 Transportation Improvement Program (TIP)**

**OBJECTIVE:** For the Committee to receive an update on the draft FY 2023-2027 TIP.

**CONSIDERATIONS:** Project Sheets based on FDOT's Draft Tentative Work Program were provided to the Committee for review in January. The project sheets were subsequently updated to reflect the February snapshot provided by FDOT. These are shown in **Attachment 1.** The anticipated April snapshot has just been released. Staff will provide an update at the meeting on any changes to the project sheets.

The narrative component of the TIP has been updated based on comments made by the Technical Advisory Committee in March. Specifically:

- "guidance" added after the word "further" on p13, last sentence
- Under Local Funds (p22) clarified that up to 50% match for CIGP and TRIP is required
- "Mandarin Greenway" added in crossed-out text to Naples CIP after "Orchid Dr" Part II Section B, p2

Staff will continue to update the draft TIP in response to comments and FDOT's Work Program up until the Committees endorse the final draft in May and the MPO Board adopts it in June.

STAFF RECOMMENDATION: That the committee receive an update on the draft FY 2023-2027 TIP, which can be viewed in its entirety on-line at the following link: <u>DRAFT 23-27 TIP FOR PUBLIC COMMENT - Feb Snapshot 04-14-2022</u>. Please submit all comments by COB Monday, May 2<sup>nd</sup>.

#### **ATTACHMENT(S):**

1. FY2023-2027 TIP Project Sheets (February snapshot)

Prepared By: Anne McLaughlin, Executive Director

4175402 SR 29 FROM OIL WELL ROAD TO SUNNILAND NURSERY ROAD

SIS

**Project Description:** Widen from 2 lanes to 4, segment of larger project

258,212

ADD LANES & RECONSTRUCT

0

Total Project Cost: 7,698,212

**Prior Years Cost:** 

Future Years Cost:

Lead Agency: FDOT Length: 4.762

**2045 LRTP**: p6-2, Table 6-1

Phase	Fund	2022/23	2023/24	2024/25	2025/26	2026/27	Total
PE	ACNP	0	1,300,000	0	0	0	1,300,000
PE	DI	0	6,140,000	0	0	0	6,140,000
		0	0	0	0	0	0
		0	0	0	0	0	0
		0	0	0	0	0	0
Total		0	7,440,000	0	0	0	7,440,000





**Work Summary:** 

4175405 SR 29 FROM CR 846 E TO N OF NEW MARKET ROAD W SIS

**Project Description:** Immokaleee Bypass, Freight Priority Prior Years Cost: 6,050,576

Work Summary: NEW ROAD CONSTRUCTION Future Years Cost: 0

Total Project Cost: 12,924,516

**Lead Agency:** FDOT **Length:** 3.484 **2045 LRTP:** p6-2, Table 6-1

Phase	Fund	2022/23	2023/24	2024/25	2025/26	2026/27	Total
ROW	ACNP	0	855,791	5,708,149	0	0	6,563,940
ENV	DS	0	250,000	0	0	0	250,000
ENV	TALT	0	0	60,000	0	0	60,000
		0	0	0	0	0	0
		0	0	0	0	0	0
Total		0	1.105.791	5.768.149	0	0	6.873.940





4175406 SR 29 FROM N OF NEW MARKET RD TO SR 82 SIS

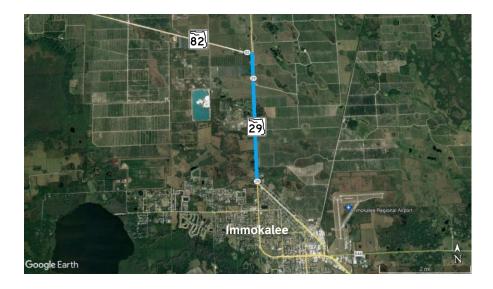
**Project Description:** Widen from 2 to 4 lanes (one segment of larger project) Freight Priority Prior Years Cost: 40,396,898

Future Years Cost: 0

Work Summary: ADD LANES & RECONSTRUCT Total Project Cost: 74,829,266

**Lead Agency:** FDOT **Length:** 1.005 **2045 LRTP:** p6-2, Table 6-1

Phase	Fund	2022/23	2023/24	2024/25	2025/26	2026/27	Total
CST	ACNP	0	0	0	0	4,079,987	4,079,987
CST	DI	0	0	0	0	29,672,381	29,672,381
ENV	TALT	380,000	0	0	300,000	0	680,000
		0	0	0	0	0	0
		0	0	0	0	0	0
Total		380,000	0	0	300,000	33,752,368	34,432,368





4178784 SR 29 FROM SR 82 TO HENDRY C/L SIS

**Project Description:** Widen from 2 to 4 lanes (segment of larger project) Prior Years Cost: 45,340

Future Years Cost: 0

Work Summary: ADD LANES & RECONSTRUCT Total Project Cost: 95,340

**Lead Agency:** FDOT **Length:** 1.869 **2045 LRTP:** p6-2, Table 6-2

Phase	Fund	2022/23	2023/24	2024/25	2025/26	2026/27	Total
ENV	ACNP	50,000	0	0	0	0	50,000
		0	0	0	0	0	0
		0	0	0	0	0	0
		0	0	0	0	0	0
		0	0	0	0	0	0
Total		50,000	0	0	0	0	50,000





4258432 I-75 (SR 93) AT SR 951 SIS

Project Description:Ultimate Interchange ImprovementPrior Years Cost:132,459,000

Work Summary: INTERCHANGE IMPROVEMENT Total Project Cost: 132,659,000

**Lead Agency:** FDOT **Length:** 0 **2045 LRTP:** P6-2, Table 6-1

Phase	Fund	2022/23	2023/24	2024/25	2025/26	2026/27	Total
ENV	DS	80,000	0	0	0	0	80,000
ENV	TALT	20,000	100,000	0	0	0	120,000
		0	0	0	0	0	0
		0	0	0	0	0	0
		0	0	0	0	0	0
Total		100,000	100,000	0	0	0	200,000





Future Years Cost:

4308481 SR 82 FROM HENDRY COUNTY LINE TO GATOR SLOUGH LANE SIS

**Project Description:** Widen from 2-4 lanes (segment of larger project) Prior Years Cost: 5,843,953

Future Years Cost: 0

Work Summary: ADD LANES & RECONSTRUCT Total Project Cost: 45,504,855

**Lead Agency:** FDOT **Length:** 3.826 **2045 LRTP:** P6-2, Table 6-1

Phase	Fund	2022/23	2023/24	2024/25	2025/26	2026/27	Total
RRU	DDR	500,000	0	0	0	0	500,000
CST	DI	38,355,767	0	0	0	0	38,355,767
CST	DIH	5,135	0	0	0	0	5,135
ENV	DDR	800,000	0	0	0	0	800,000
		0	0	0	0	0	0
Total	_	39,660,902	0	0	0	0	39,660,902





4351112 SR 951 (Collier Blvd) FROM MANATEE RD TO N OF TOWER RD

Project Description:PLACE HOLDERPrior Years Cost:7,040,242

Work Summary: ADD LANES & REHABILITATE PVMNT Future Years Cost:

Total Project Cost:

**Lead Agency:** FDOT **Length:** 2045 LRTP: P6 2, Table 6 1

Phase	Fund	2022/23	2023/24	2024/25	2025/26	2026/27	Total
		0	0	0	0	0	0
		0	0	0	0	0	0
		0	0	0	0	0	0
		0	0	0	0	0	0
		0	0	0	0	0	0
Total		0	0	0	0	0	0





4404411 AIRPORT PULLING RD FROM VANDERBILT RD TO IMMOKALEE RD

Project Description: Prior Years Cost: 0

Future Years Cost: 0

Work Summary: ADD THRU LANE(S) Total Project Cost: 9,856,200

**Lead Agency:** COLLIER COUNTY **Length:** 1.97 **2045 LRTP:** P6-2, Table 6-1

Phase	Fund	2022/23	2023/24	2024/25	2025/26	2026/27	Total
Filase	ruliu	2022/23	2023/24	2024/25	2025/20	2020/21	i Olai
PDE	TLWR	4,928,100	0	0	0	0	4,928,100
CST	LF	4,928,100	0	0	0	0	4,928,100
		0	0	0	0	0	0
		0	0	0	0	0	0
Total		9,856,200	0	0	0	0	9,856,200





4452962 I-75 AT PINE RIDGE ROAD SIS

**Project Description:** Prior Years Cost: 1,014,749

Work Summary: INTERCHANGE IMPROVEMENT Total Project Cost: 6,464,749

**Lead Agency:** FDOT **Length:** 0.046 **2045 LRTP:** P6 2, Table 6 1

Phase	Fund	2022/23	2023/24	2024/25	2025/26	2026/27	Total
CST	DI	5,450,000	0	0	0	0	5,450,000
		0	0	0	0	0	0
		0	0	0	0	0	0
		0	0	0	0	0	0
		0	0	0	0	0	0
Total		5.450.000	0	0	0	0	5.450.000





Future Years Cost:

4463381 VANDERBILT BEACH RD FROM US 41 TO E OF GOODLETTE FRANK

Project Description: Prior Years Cost: 0

Work Summary: ADD LANES & RECONSTRUCT Future Years Cost: 7,709,830

\*\*Total Project Cost: 8,428,876

**Lead Agency:** COLLIER COUNTY **Length:** 0.995 **2045 LRTP:** P6-2, Table 6-1

Total		0	719.046	0	0	0	719.046
		0	0	0	0	0	0
		0	0	0	0	0	0
CST	TRWR	0	0	0	0	0	0
CST	TRIP	0	0	0	0	0	0
CST	LF	0	719,046	0	0	0	719,046
Phase	Fund	2022/23	2023/24	2024/25	2025/26	2026/27	Total





4463411 GOODLETTE FRANK RD FROM VANDERBILT RD TO IMMOKALEE RD

Project Description: Prior Years Cost: 0

Future Years Cost: 0

Work Summary: ADD LANES & RECONSTRUCT Total Project Cost: 5,500,000

**Lead Agency:** COLLIER COUNTY **Length:** 1.757 **2045 LRTP:** P6-2, Table 6-1

Phase	Fund	2022/23	2023/24	2024/25	2025/26	2026/27	Total
CST	LF	0	0	2,750,000	0	0	2,750,000
CST	TRIP	0	0	386,136	0	0	386,136
CST	TRWR	0	0	2,363,864	0	0	2,363,864
		0	0	0	0	0	0
		0	0	0	0	0	0
Total		0	0	5,500,000	0	0	5,500,000





4464121 CR 951 (COLLIER BLVD) FROM GOLDEN GATE CANAL TO GREEN BLVD

Prior Years Cost: **Project Description:** 0 Future Years Cost:

**Work Summary:** WIDEN/RESURFACE EXIST LANES Total Project Cost: 3,200,000

Lead Agency: **COLLIER COUNTY** 2045 LRTP: P6-2, Table 6-1 Length: 2.04

Phase	Fund	2022/23	2023/24	2024/25	2025/26	2026/27	Total
PE	CIGP	0	1,600,000	0	0	0	1,600,000
PE	LF	0	1,600,000	0	0	0	1,600,000
		0	0	0	0	0	0
		0	0	0	0	0	0
		0	0	0	0	0	0
Total		0	3.200.000	0	0	0	3.200.000





0

4414801 EDEN PARK ELEMENTARY

**MOVED FROM BIKE & PED** 

Project Description: SOUTH SIDE OF CARSON RD FROM WESTCLOX TO CARSON LAKES CIR 6' SW Prior Years Cost: 258,212

Future Years Cost: 0

Work Summary: SIDEWALK Total Project Cost: 921,545

Lead Agency: COLLIER COUNTY Length: 0.75 2045 LRTP: P6-2, Table 6-1

Phase	Fund	2022/23	2023/24	2024/25	2025/26	2026/27	Total
CST	SR2T	663,333	0	0	0	0	663,333
		0	0	0	0	0	0
		0	0	0	0	0	0
		0	0	0	0	0	0
		0	0	0	0	0	0
Total		663,333	0	0	0	0	663,333





4462521 SCHOOL FLASHER COLLIER COUNTY ITS

Project Description:COLLIER COUNTY TSMCAPrior Years Cost:0

Future Years Cost: 0

Work Summary: ITS SURVEILLANCE SYSTEM Total Project Cost: 457,500

Lead Agency: COLLIER COUNTY Length: 0 2045 LRTP: P6-2, Table 6-1

Phase	Fund	2022/23	2023/24	2024/25	2025/26	2026/27	Total
CST	SU	457,500	0	0	0	0	457,500
		0	0	0	0	0	0
		0	0	0	0	0	0
		0	0	0	0	0	0
		0	0	0	0	0	0
Total		457,500	0	0	0	0	457,500



B-2 SECTION B - SAFETY

4463232 CORKSCREW RD SOUTH FROM LEE COUNTY CURVE TO COLLIER COUNTY CURVE

Project Description: MPO Safety Priority 2019 (Phase 1 Project #4453231 FY21-25 TIP) Prior Years Cost: 1,478,586

Future Years Cost: 0

Work Summary: WIDEN/RESURFACE EXIST LANES Total Project Cost: 2,799,586

Lead Agency: COLLIER COUNTY Length: 1.005 2045 LRTP: P6-2, Table 6-1

Phase	Fund	2022/23	2023/24	2024/25	2025/26	2026/27	Total
CST	SU	0	1,321,000	0	0	0	1,321,000
		0	0	0	0	0	0
		0	0	0	0	0	0
		0	0	0	0	0	0
		0	0	0	0	0	0
Total		0	1,321,000	0	0	0	1,321,000





B-3 SECTION B - SAFETY

4465501 SHADOWLAWN ELEMENTARY - SRTS

**Project Description:** Linwood Ave: Airport Road to Commercial Drive Prior Years Cost: 45,340

Future Years Cost: 0

Work Summary: SIDEWALK Total Project Cost: 907,799

Lead Agency: COLLIER COUNTY Length: 0.51 2045 LRTP: P6-2, Table 6-1

Phase	Fund	2022/23	2023/24	2024/25	2025/26	2026/27	Total
PE	SR2T	90,943	0	0	0	0	90,943
CST	SR2T	0	0	771,516	0	0	771,516
		0	0	0	0	0	0
		0	0	0	0	0	0
		0	0	0	0	0	0
Total		90,943	0	771,516	0	0	862,459





B-4 SECTION B - SAFETY

4494841 LAVERN GAYNOR ELEMENTARY SCHOOL - SAFE ROUTES TO SCHOOL

Project Description: Prior Years Cost: 0

Future Years Cost: 0

Work Summary: SIDEWALK Total Project Cost: 1,036,169

Lead Agency: COLLIER COUNTY Length: 0 2045 LRTP: P6-2, Table 6-1

Phase	Fund	2022/23	2023/24	2024/25	2025/26	2026/27	Total
PE	SR2T	0	0	185,673	0	0	185,673
CST	SR2T	0	0	0	0	850,496	850,496
		0	0	0	0	0	0
		0	0	0	0	0	0
		0	0	0	0	0	0
Total		0	0	185,673	0	850,496	1,036,169





B-5 SECTION B - SAFETY

4350431 COLLIER COUNTY SCOUR COUNTERMEASURE AT VARIOUS LOCATIONS

**Project Description:** COLLIER COUNTY TSMCA Prior Years Cost: 27,399

Future Years Cost: 0

Work Summary: BRIDGE-REPAIR/REHABILITATION Total Project Cost: 1,964,584

**Lead Agency**: FDOT **Length**: 29.362 **2045 LRTP**: P6-18

Phase	Fund	2022/23	2023/24	2024/25	2025/26	2026/27	Total
PE	BRRP	0	200,000	0	0	0	200,000
CST	BRRP	0	0	1,731,755	0	0	1,731,755
CST	DIH	0	0	5,430	0	0	5,430
		0	0	0	0	0	0
		0	0	0	0	0	0
Total		0	200.000	1.737.185	0	0	1.937.185





C-1 SECTION C - BRIDGES

4441851 CR 846 OVER DRAINAGE CANAL

Project Description: Prior Years Cost: 0

Future Years Cost: 0

Work Summary: BRIDGE REPLACEMENT Total Project Cost: 2,459,296

Lead Agency: COLLIER COUNTY Length: 1.005 2045 LRTP: P6-18

Phase	Fund	2022/23	2023/24	2024/25	2025/26	2026/27	Total
LAR	ACBR	0	0	2,459,296	0	0	2,459,296
		0	0	0	0	0	0
		0	0	0	0	0	0
		0	0	0	0	0	0
		0	0	0	0	0	0
Total		0	0	2.459.296	0	0	2.459.296





C-2 SECTION C - BRIDGES

4051061 COLLIER MPO IDENTIFIED OPERATIONAL IMPROVEMENTS FUNDING

Project Description: MPO SU FUNDS HELD FOR COST OVER-RUNS, FUTURE PROGRAMMING Prior Years Cost: NA

Future Years Cost: NA

Work Summary: TRAFFIC OPS IMPROVEMENT Total Project Cost: NA

Lead Agency: COLLIER MPO Length: NA 2045 LRTP: P6-17, Table 6-8

Phase Fund 2022/23 2023/24 2024/25 2025/26 2026/27 Total

CST GFSU 740,315 0 0 0 0 0 CST SU 59,145 0 0 133,310 134,604

Total 799,460 0 0 133,310 134,604 0





4126661 COLLIER COUNTY TSMCA

Project Description:

Work Summary: TRAFFIC CONTROL DEVICES/SYSTEM

Lead Agency: COLLIER COUNTY Length: 3.484

Phase	Fund	2022/23	2023/24	2024/25	2025/26	2026/27	Total
OPS	DDR	0	360,203	371,009	389,559	0	1,120,771
OPS	DITS	327,295	0	0	0	197,359	524,654
		0	0	0	0	0	0
		0	0	0	0	0	0
		0	0	0	0	0	0
Total		327,295	360,203	371.009	389,559	197.359	1.645.425





**2045 LRTP**: P6-18





4136271 CITY OF NAPLES TSMCA

**Project Description:** 

Work Summary: TRAFFIC CONTROL DEVICES/SYSTEM

Lead Agency: NAPLES Length: 1.005

Phase	Fund	2022/23	2023/24	2024/25	2025/26	2026/27	Total
OPS	DDR	47,765	143,013	147,303	154,668	0	492,749
OPS	DITS	61,884	0	0	0	0	61,884
		0	0	0	0	0	0
		0	0	0	0	0	0
		0	0	0	0	0	0
Total		109,649	143,013	147,303	154,668	0	554,633





**2045 LRTP:** P6-18





4371031 COLLIER TMC OPS FUND COUNTY WIDE

Project Description: Prior Years Cost: 45,340

Work Summary: OTHER ITS Future Years Cost: N/A
Total Project Cost: N/A

Lead Agency: COLLIER COUNTY Length: 0.001 2045 LRTP: P6-18

Total		79.500	79.500	79.500	79.500	0	318.000
		0	0	0	0	0	0
		0	0	0	0	0	0
		0	0	0	0	0	0
		0	0	0	0	0	0
OPS	DDR	79,500	79,500	79,500	79,500	0	318,000
Phase	Fund	2022/23	2023/24	2024/25	2025/26	2026/27	Total





4371041 NAPLES TMC OPERATIONS FUNDING CITY WIDE

Project Description:

Prior Years Cost:

N/A

Work Summary: OTHER ITS Future Years Cost: N/A
Total Project Cost: N/A

**Lead Agency:** NAPLES **Length:** 0 **2045 LRTP:** P6-18

Phase	Fund	2022/23	2023/24	2024/25	2025/26	2026/27	Total
OPS	DDR	28,500	28,500	28,500	28,500	0	114,000
		0	0	0	0	0	0
		0	0	0	0	0	0
		0	0	0	0	0	0
		0	0	0	0	0	0
Total		28.500	28.500	28.500	28.500	0	114.000





4379251 SIGNAL TIMING COUNTY ROADS AT VARIOUS LOCATIONS

**Project Description:** CMC PRIORITY 2015-03 Prior Years Cost:

Work Summary: TRAFFIC SIGNAL UPDATE Total Project Cost: 452,561

Lead Agency: COLLIER COUNTY Length: 0.001 2045 LRTP: P6-2, Table 6-1

Phase	Fund	2022/23	2023/24	2024/25	2025/26	2026/27	Total
CST	CM	0	0	0	452,561	0	452,561
		0	0	0	0	0	0
		0	0	0	0	0	0
		0	0	0	0	0	0
		0	0	0	0	0	0
Total		0	0	0	452.561	0	452.561





Future Years Cost:

0

0



4404351 COLLIER COUNTY TRAFFIC SIGNAL TIMING OPTIMIZATION AT VARIOUS LOCATIONS

Project Description:CMC PRIORITY 2016-02Prior Years Cost:Future Years Cost:

Work Summary: TRAFFIC SIGNAL UPDATE Total Project Cost: 50,000

Phase	Fund	2022/23	2023/24	2024/25	2025/26	2026/27	Total
CST	SU	50,000	0	0	0	0	50,000
		0	0	0	0	0	0
		0	0	0	0	0	0
		0	0	0	0	0	0
		0	0	0	0	0	0
Total		50,000	0	0	0	0	50,000







4462501 FIBER OPTIC & FPL

Project Description: FIBER OPTIC & POWER INFRASTRUCTURE 18 LOCATIONS - CMC PRIORITY 2019-02 Prior Years Cost: 0

Future Years Cost: 0

Work Summary: ITS COMMUNICATION SYSTEM Total Project Cost: 1,100,000

Phase	Fund	2022/23	2023/24	2024/25	2025/26	2026/27	Total
PDE	TLWR	0	0	1,100,000	0	0	1,100,000
		0	0	0	0	0	0
		0	0	0	0	0	0
		0	0	0	0	0	0
Total		0	0	1.100.000	0	0	1.100.000





4462511 TRAVEL TIME DATA COLLIER COUNTY ITS

**Project Description:** CMC PRIORITY 2019-03 Prior Years Cost: 0

Work Summary: ITS COMMUNICATION SYSTEM Future Years Cost: 0

Total Project Cost: 701,000

Phase	Fund	2022/23	2023/24	2024/25	2025/26	2026/27	Total
CST	SA	0	0	136,981	0	0	136,981
CST	SU	0	0	564,019	0	0	564,019
		0	0	0	0	0	0
		0	0	0	0	0	0
		0	0	0	0	0	0
Total		0	0	701.000	0	0	701.000





4462531 BICYCLE DETECTION CITY OF NAPLES ITS

**Project Description:** CMC PRIORITY 2019-08 Prior Years Cost: 0

Work Summary: ITS SURVEILLANCE SYSTEM Future Years Cost: 0

Total Project Cost: 67,429

**Lead Agency:** NAPLES **Length:** 0 **2045 LRTP:** P6-2, Table 6-1

Phase	Fund	2022/23	2023/24	2024/25	2025/26	2026/27	Total
CST	SU	0	67,429	0	0	0	67,429
		0	0	0	0	0	0
		0	0	0	0	0	0
		0	0	0	0	0	0
		0	0	0	0	0	0
Total		0	67,429	0	0	0	67,429





4462541 VEHICLE COUNT STATION COLLIER COUNTY ITS

**Project Description:** CMC PRIORITY 2019-07 Prior Years Cost: 0

Future Years Cost: 0

Work Summary: TRAFFIC CONTROL DEVICES/SYSTEM Total Project Cost: 312,562

Phase	Fund	2022/23	2023/24	2024/25	2025/26	2026/27	Total
CST	SU	0	0	312,562	0	0	312,562
		0	0	0	0	0	0
		0	0	0	0	0	0
		0	0	0	0	0	0
		0	0	0	0	0	0
Total		0	0	312,562	0	0	312,562





4463171 HARBOUR ROUNDABOUT FROM CRAYTON RD TO HARBOUR DR

**Project Description:** CMC PRIORITY 2019-01 Prior Years Cost: 0

Future Years Cost: 0

Work Summary: ROUNDABOUT Total Project Cost: 892,211

Lead Agency: NAPLES Length: 0.033 2045 LRTP: P6-2, Table 6-1

Phase	Fund	2022/23	2023/24	2024/25	2025/26	2026/27	Total
CST	SU	0	892,211	0	0	0	892,211
		0	0	0	0	0	0
		0	0	0	0	0	0
		0	0	0	0	0	0
		0	0	0	0	0	0
Total		0	892,211	0	0	0	892,211





4463172 MOORING ROUNDABOUT FROM CRAYTON RD TO MOORLING LINE DR

**Project Description:** CMC PRIORITY 2019-04 Prior Years Cost: 0

Future Years Cost: 0

Work Summary: ROUNDABOUT Total Project Cost: 852,533

Lead Agency: CITY OF NAPLES Length: 0 2045 LRTP: P6-2, Table 6-1

Phase	Fund	2022/23	2023/24	2024/25	2025/26	2026/27	Total
PE	SU	0	0	126,000	0	0	126,000
CST	SU	0	0	0	726,533	0	726,533
		0	0	0	0	0	0
		0	0	0	0	0	0
		0	0	0	0	0	0
Total		0	0	126,000	726,533	0	852.533





4463421 TRAFFIC CONTROL DEVICES/SYSTEM

**Project Description:** CMC PRIORITY 2019-09 - 13 Intersections on Santa Barbara & Golden Gate Pkwy Prior Years Cost: 0

Work Summary: TRAFFIC CONTROL DEVICES/SYSTEM Future Years Cost: 0

\*\*Summary: TRAFFIC CONTROL DEVICES/SYSTEM\*\*

Total Project Cost: 894,000

Phase	Fund	2022/23	2023/24	2024/25	2025/26	2026/27	Total
PE	SU	0	116,000	0	0	0	116,000
CST	SU	0	0	778,000	0	0	778,000
		0	0	0	0	0	0
		0	0	0	0	0	0
		0	0	0	0	0	0
Total		0	116,000	778,000	0	0	894,000





4464511 US 41 AND GOLDEN GATE AT US 41 AND GOLDEN GATE PKWY

**Project Description:** CMC PRIORITY 2019-05 Prior Years Cost: 0

Future Years Cost: 0

Work Summary: INTERSECTION IMPROVEMENT Total Project Cost: 1,666,884

**Lead Agency:** FDOT **Length:** 0.006 **2045 LRTP:** P6-2, Table 6-1

Phase	Fund	2022/23	2023/24	2024/25	2025/26	2026/27	Total
PE	DIH	5,000	0	0	0	0	5,000
PE	SU	265,000	0	0	0	0	265,000
ROW	SU	0	0	211,008	0	0	211,008
CST	SU	0	0	0	0	1,185,876	1,185,876
		0	0	0	0	0	0
Total		270,000	0	211,008	0	1,185,876	1,666,884





4495261 ITS FIBER OPTIC & FPL SIS

**Project Description:** CMC PRIORITY 2021-03 Prior Years Cost: 0

Future Years Cost: 0

Work Summary: ITS COMMUNICATION SYSTEM Total Project Cost: 831,000

Phase	Fund	2022/23	2023/24	2024/25	2025/26	2026/27	Total
CST	SU	0	0	0	831,000	0	831,000
		0	0	0	0	0	0
		0	0	0	0	0	0
		0	0	0	0	0	0
		0	0	0	0	0	0
Total		0	0	0	831,000	0	831,000





4380912 COUNTY BARN ROAD FROM RATTLESNAKE HAMMOCK TO SR 84 (DAVIS BLVD) (Formerly project 4380311)

**Project Description:** BPAC PRIORITY 2013-2017 Prior Years Cost: 258,212

Future Years Cost:

Work Summary: BIKE PATH/TRAIL Total Project Cost: 2,137,588

Phase	Fund	2022/23	2023/24	2024/25	2025/26	2026/27	Total
CST	ACSU	957,568	0	0	0	0	957,568
CST	SU	551,219	0	0	0	0	551,219
CST	TALU	370,589	0	0	0	0	370,589
		0	0	0	0	0	0
		0	0	0	0	0	0
Total		1,879,376	0	0	0	0	1,879,376





4380922 CR 901/VANDERBILT DR FROM VANDERBILT BEACH RD TO 109TH AVENUE N (Formerly project 4380921)

Project Description:COLLIER COUNTY TSMCAPrior Years Cost:151,000

Future Years Cost: 0

Work Summary: SIDEWALK Total Project Cost: 860,075

Phase	Fund	2022/23	2023/24	2024/25	2025/26	2026/27	Total
CST	SU	706,568	0	0	0	0	706,568
CST	TALU	2,507	0	0	0	0	2,507
		0	0	0	0	0	0
		0	0	0	0	0	0
		0	0	0	0	0	0
Total		709.075	0	0	0	0	709.075





4380932 GREEN BLVD FROM SANTA BARBARA BLVD TO SUNSHINE BLVD

BIKE LANE/SIDEWALK

**Project Description:** BPAC PRIORITY 2017-03, 16-03, 15-03, 14-06 Prior Years Cost: 226,000

Future Years Cost:

Lead Agency: COLLIER COUNTY Length: 1.005 2045 LRTP: P6-2, Table 6-1

Phase	Fund	2022/23	2023/24	2024/25	2025/26	2026/27	Total
CST	SU	1,084,670	0	0	0	0	1,084,670
		0	0	0	0	0	0
		0	0	0	0	0	0
		0	0	0	0	0	0
		0	0	0	0	0	0
Total		1.084.670	0	0	0	0	1.084.670





**Work Summary:** 

(Formerly project 4380931)

1,310,670

**Total Project Cost:** 

4404361 ORCHID DRIVE SIDEWALK AND BIKE LANE CONNECTION

**Project Description:** BPAC PRIORITY 2015 & 2016-08

Work Summary: BIKE LANE/SIDEWALK

Lead Agency: NAPLES Length: 1.127

Phase	Fund	2022/23	2023/24	2024/25	2025/26	2026/27	Total
CST	SU	0	0	0	0	349,407	349,407
		0	0	0	0	0	0
		0	0	0	0	0	0
		0	0	0	0	0	0
		0	0	0	0	0	0
Total		0	0	0	0	349,407	349,407





**Revised Project Name** 

Revised Termini /Map Pending

Prior Years Cost: 45,340

Future Years Cost:

Total Project Cost: 394,747

**2045 LRTP:** P6-2, Table 6-1

4404371 SOUTH GOLF DR FROM GULF SHORE BLVD TO W US 41

**Project Description:** BPAC PRIORITY 2017-05, 16-05, 15-05, 14-09 Prior Years Cost: 300,156

Future Years Cost: 0

Work Summary: BIKE LANE/SIDEWALK Total Project Cost: 2,280,905

**Lead Agency:** NAPLES **Length:** 2.537 **2045 LRTP:** P6-2, Table 6-1

Phase	Fund	2022/23	2023/24	2024/25	2025/26	2026/27	Total
CST	CM	0	993,193	0	0	0	993,193
CST	DS	0	35,617	0	0	0	35,617
CST	SU	0	30,342	0	0	0	30,342
CST	TALT	0	549,759	0	0	0	549,759
CST	TALU	0	371,838	0	0	0	371,838
Total		0	1,980,749	0	0	0	1,980,749





4433753 COLLIER COUNTY LAKE TRAFFORD ROAD SIDEWALK AND BIKE LANES

**Project Description:** BPAC PRIORITY 2017-13, 16-13, 15-03; 5' BIKE LANES Prior Years Cost: 0

Future Years Cost: 0

Work Summary: SIDEWALK Total Project Cost: 800,460

Phase	Fund	2022/23	2023/24	2024/25	2025/26	2026/27	Total
CST	SU	0	0	800,460	0	0	800,460
		0	0	0	0	0	0
		0	0	0	0	0	0
		0	0	0	0	0	0
		0	0	0	0	0	0
Total		0	0	800,460	0	0	800,460





4433754 COLLIER COUNTY LAKE TRAFFORD ROAD SIDEWALK AND BIKE LANES

Project Description:BPAC PRIORITY 2017-13, 16-13, 15-03; 5' BIKE LANESPrior Years Cost:Future Years Cost:

Work Summary: SIDEWALK Total Project Cost: 572,675

Phase	Fund	2022/23	2023/24	2024/25	2025/26	2026/27	Total
CST	SU	0	0	572,675	0	0	572,675
		0	0	0	0	0	0
		0	0	0	0	0	0
		0	0	0	0	0	0
		0	0	0	0	0	0
Total		0	0	572,675	0	0	572,675





4475141 LIVINGSTON FPL TRAIL EXT FROM RADIO RD TO COLLIER COUNTY LINE

**Project Description:** Joint Collier County/MPO SUNTrail Application 2019 Prior Years Cost:

Work Summary: BIKE PATH/TRAIL Total Project Cost: 1,100,000

Lead Agency: COLLIER COUNTY Length: 2045 LRTP: P4-45

Phase	Fund	2022/23	2023/24	2024/25	2025/26	2026/27	Total
PDE	TLWR	0	0	1,100,000	0	0	1,100,000
		0	0	0	0	0	0
		0	0	0	0	0	0
		0	0	0	0	0	0
Total		0	0	1.100.000	0	0	1.100.000





Future Years Cost:

4480691 WIGGINS PASS SIDEWALK FROM VANDERBILT DR TO US 41

Project Description:BPAC 2020 Priority Rank 2Prior Years Cost:Future Years Cost:

Work Summary: SIDEWALK Total Project Cost: 2,429,213

Phase	Fund	2022/23	2023/24	2024/25	2025/26	2026/27	Total
PE	SU	0	0	320,409	0	0	320,409
CST	SU	0	0	0	0	2,108,804	2,108,804
		0	0	0	0	0	0
		0	0	0	0	0	0
		0	0	0	0	0	0
Total		0	0	320,409	0	2,108,804	2,429,213





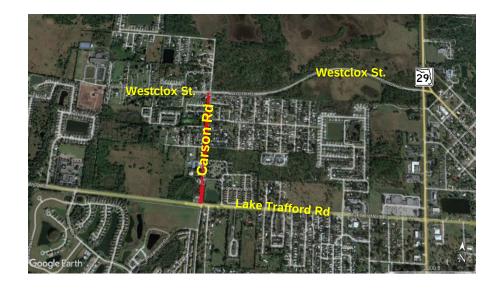
4481251 IMMOKALEE CITY SIDEWALKS - VARIOUS LOCATIONS

Project Description:BPAC 2020 Priority Rank 1Prior Years Cost:161,097

Future Years Cost: 0

Work Summary: SIDEWALK Total Project Cost: 880,143

Phase	Fund	2022/23	2023/24	2024/25	2025/26	2026/27	Total
CST	SU	0	719,046	0	0	0	719,046
		0	0	0	0	0	0
		0	0	0	0	0	0
		0	0	0	0	0	0
		0	0	0	0	0	0
Total		0	719,046	0	0	0	719,046





4481261 GOODLETTE-FRANK RD SIDEWALKS - VARIOUS LOCATIONS

Project Description:BPAC 2020 Priority Rank 2Prior Years Cost:Future Years Cost:

Work Summary: SIDEWALK Total Project Cost: 652,006

Phase	Fund	2022/23	2023/24	2024/25	2025/26	2026/27	Total
PE	SU	116,350	0	0	0	0	116,350
CST	SU	0	0	162,456	0	0	162,456
CST	TALU	0	0	373,200	0	0	373,200
		0	0	0	0	0	0
		0	0	0	0	0	0
Total		116,350	0	535,656	0	0	652,006





4481271 COLLIER ALTERNATE - MULTIPLE SEGMENTS

Project Description:BPAC 2020 Priority Rank 2 - Alternate Bike LanesPrior Years Cost:130,000

Future Years Cost: 0

Work Summary: BIKE LANE/SIDEWALKS Total Project Cost: 1,173,099

Lead Agency: MARCO ISLAND Length: 1.667 2045 LRTP: P6-17, Table 6-8

Phase	Fund	2022/23	2023/24	2024/25	2025/26	2026/27	Total
CST	SU	0	1,043,099	0	0	0	1,043,099
		0	0	0	0	0	0
		0	0	0	0	0	0
		0	0	0	0	0	0
		0	0	0	0	0	0
Total		0	1,043,099	0	0	0	1,043,099





4481281 PINE ST SIDEWALKS FROM BECCA AVE TO US-41

Project Description:BPAC 2020 Priority Rank 2Prior Years Cost:0

Future Years Cost: 0

Work Summary: SIDEWALK Total Project Cost: 329,230

Lead Agency: CITY OF NAPLES Length: 2045 LRTP: P6-17, Table 6-8

Phase	Fund	2022/23	2023/24	2024/25	2025/26	2026/27	Total
PE	SU	58,719	0	0	0	0	58,719
CST	SU	0	0	270,511	0	0	270,511
		0	0	0	0	0	0
		0	0	0	0	0	0
		0	0	0	0	0	0
Total		58.719	0	270.511	0	0	329.230





4481291 NAPLES MANOR SIDEWALK - VARIOUS LOCATION 4 SEGMENTS

Project Description:BPAC 2020 Priority Rank 2 (Caldwell, Holland and Shultz)Prior Years Cost:0

Work Summary: SIDEWALK Future Years Cost: 0

Total Project Cost: 1,663,478

Phase Fund 2 PE SU CST SU	2022/23	2023/24	2024/25	2025/26	2026/27	Total	
PE	SU	0	300,264	0	0	0	300,264
CST	SU	0	0	0	1,363,214	0	1,363,214
		0	0	0	0	0	0
		0	0	0	0	0	0
		0	0	0	0	0	0
Total		0	300.264	0	1.363.214	0	1.663.478





4481301 GOLDEN GATE SIDEWALKS - VARIOUS LOCATIONS 4 SEGMENTS

Project Description:BPAC 2020 Priority Rank 2Prior Years Cost:Future Years Cost:

Work Summary: SIDEWALK Total Project Cost: 267,511

Phase         Fund         2022/23         2023/24         2024/25           PE         SU         0         0         0           0         0         0         0	2025/26	2026/27	Total				
PE	SU	0	0	0	267,511	0	267,511
		0	0	0	0	0	0
		0	0	0	0	0	0
		0	0	0	0	0	0
0 0	0	0	0	0			
Total		0	0	0	267,511	0	267,511





4481311 NAPLES SIDEWALKS ON 26TH AVE

Project Description:BPAC 2020 Priority Rank 5Prior Years Cost:Future Years Cost:

Work Summary: SIDEWALK Total Project Cost: 733,588

Phase	Fund	2022/23	2023/24	2024/25	2025/26	2026/27	Total
PE	SU	0	55,000	0	0	0	55,000
CST	SU	0	0	0	678,588	0	678,588
		0	0	0	0	0	0
		0	0	0	0	0	0
		0	0	0	0	0	0
Total		0	55,000	0	678.588	0	733,588





4482651 PHASE 3 EVERGLADES CITY BIKE/PED MASTERPLAN

Project Description:BPAC 2020 Priority Rank 3 (Hibiscus, Broadway)Prior Years Cost:Future Years Cost:

Work Summary: SIDEWALK Total Project Cost: 430,000

**Lead Agency:** FDOT **Length:** 2045 LRTP: P6-17, Table 6-8

Phase	Fund	2022/23	2023/24	2024/25	2025/26	2026/27	Total
PE	SU	0	0	0	62,328	0	62,328
PE	TALU	0	0	0	367,672	0	367,672
		0	0	0	0	0	0
		0	0	0	0	0	0
		0	0	0	0	0	0
Total		0	0	0	430,000	0	430,000





4493971 VANDERBILT BEACH RD FROM AIRPORT RD TO LIVINGSTON RD

Project Description:Multi-Modal Corridor Study CMC 2020 Priority Project 2Prior Years Cost:0

Work Summary: PRELIMINARY ENGINEERING Future Years Cost: 0

Total Projec 431,000 431,000

Phase         Fund         2022/23         2023/24         2024/25         2025/26         2026/27           PLN         SU         0         0         0         431,000         0           0         0         0         0         0         0           0         0         0         0         0         0           0         0         0         0         0         0	Total						
PLN	SU	0	0	0	431,000	0	431,000
		0					
		0	0	0	0	0	0
		0	0	0	0	0	0
0 0	0	0	0	0			
Total		0	0	0	431,000	0	431,000





4495141 91ST AVE N. SIDEWALK FROM VANDERBILT DR TO US 41

**Project Description:** CMC 2021 Priority Project No. 1 Prior Years Cost: 0

Future Years Cost: 0

Work Summary: SIDEWALK Total Project Cost: 1,137,458

Phase	Fund	2022/23	2023/24	2024/25	2025/26	2026/27	Total
PE	SU	0	0	169,216	0	0	169,216
CST	SU	0	0	0	0	609,209	609,209
CST	TALU	0	0	0	0	359,033	359,033
		0	0	0	0	0	0
		0	0	0	0	0	0
Total		0	0	169,216	0	968,242	1,137,458





0001511 TOLL OPERATIONS EVERGLADES PARKWAY ALLIGATOR ALLEY SIS

Project Description: Prior Years Cost: NA

Future Years Cost: NA

Work Summary: TOLL PLAZA Total Project Cost: NA

**Lead Agency:** FDOT **Length:** 1 **2045 LRTP:** P6-18

000 24.865.000	4.385.000	4.385.000	5.325.000	5.385.000	5.385.000		Total
0 0	0	0	0	0	0		
0 0	0	0	0	0	0		
0 0	0	0	0	0	0		
0 0	0	0	0	0	0		
24,865,000	4,385,000	4,385,000	5,325,000	5,385,000	5,385,000	TO02	OPS
/27 Total	2026/27	2025/26	2024/25	2023/24	2022/23	Fund	Phase





4082611 COLLIER CO ROADWAY & BRIDGE MAINT INTERSTATE SYSTEM

Project Description: Prior Years Cost: NA

Future Years Cost: NA

Work Summary: ROUTINE MAINTENANCE Total Project Cost: 70,000

**Lead Agency:** FDOT **Length:** 3.484 **2045 LRTP:** P6-18

Phase	Fund	2022/23	2023/24	2024/25	2025/26	2026/27	Total
MNT	D	35,000	35,000	0	0	0	70,000
		0	0	0	0	0	0
		0	0	0	0	0	0
		0	0	0	0	0	0
		0	0	0	0	0	0
Total		35.000	35.000	0	0	0	70.000





4082621 COLLIER CO (PRIMARY) ROADWAY & BRIDGE MAINT PRIMARY SYSTEM

Project Description: Prior Years Cost:

Future Years Cost:

Work Summary: ROUTINE MAINTENANCE Total Project Cost:

**Lead Agency:** FDOT **Length:** 0 **2045 LRTP:** P6-18

Phase	Fund	2022/23	2023/24	2024/25	2025/26	2026/27	Total
MNT	D	50,000	50,000	0	0	0	100,000
		0	0	0	0	0	0
		0	0	0	0	0	0
		0	0	0	0	0	0
		0	0	0	0	0	0
Total		50,000	50,000	0	0	0	100,000





4125741 COLLIER COUNTY HIGHWAY LIGHTING

Project Description: Prior Years Cost:

Future Years Cost:

Work Summary: ROUTINE MAINTENANCE Total Project Cost:

Lead Agency: FDOT Length: NA 2045 LRTP: P6-18

Phase	Fund	2022/23	2023/24	2024/25	2025/26	2026/27	Total
MNT	D	476,282	386,913	0	0	0	863,195
		0	0	0	0	0	0
		0	0	0	0	0	0
		0	0	0	0	0	0
		0	0	0	0	0	0
Total		476,282	386,913	0	0	0	863,195





4129182 COLLIER COUNTY ASSET MAINTENANCE

Project Description: Prior Years Cost:

Future Years Cost:

Work Summary: ROUTINE MAINTENANCE Total Project Cost:

**Lead Agency:** FDOT **Length:** 0 **2045 LRTP:** P6-18

Phase	Fund	2022/23	2023/24	2024/25	2025/26	2026/27	Total
MNT	D	2,928,898	2,928,898	2,913,898	3,083,010	200,000	12,054,704
		0	0	0	0	0	0
		0	0	0	0	0	0
		0	0	0	0	0	0
		0	0	0	0	0	0
Total		2.928.898	2.928.898	2.913.898	3.083.010	200.000	12.054.704





4135371 NAPLES HIGHWAY LIGHTING DDR FUNDING

Project Description: Prior Years Cost:

Future Years Cost:

Work Summary: ROUTINE MAINTENANCE Total Project Cost:

**Lead Agency:** CITY OF NAPLES **Length:** 0 **2045 LRTP:** P6-18

Phase	Fund	2022/23	2023/24	2024/25	2025/26	2026/27	Total
MNT	D	180,198	165,567	0	0	0	345,765
		0	0	0	0	0	0
		0	0	0	0	0	0
		0	0	0	0	0	0
		0	0	0	0	0	0
Total		180,198	165,567	0	0	0	345,765





4331733 SR 84 DAVIS BLVD FROM SANTA BARBARA BLVD TO SR 951 COLLIER BLVD

Project Description: Prior Years Cost:

Future Years Cost:

Work Summary: LANDSCAPING Total Project Cost:

**Lead Agency:** FDOT **Length:** 2.549 **2045 LRTP:** P6-18

Phase	Fund	2022/23	2023/24	2024/25	2025/26	2026/27	Total
PE	DIH	5,000	0	0	0	0	5,000
CST	DS	865,000	0	0	0	0	865,000
		0	0	0	0	0	0
		0	0	0	0	0	0
		0	0	0	0	0	0
Total		870,000	0	0	0	0	870,000





4353891 ALLIGATOR ALLEY FIRE STATION @ MM63 SIS

**Project Description:** EMERGENCY SERVICES/FIRE STATION Prior Years Cost:

Future Years Cost:

Work Summary: MISCELLANEOUS STRUCTURE Total Project Cost: P6-18

Lead Agency: COLLIER COUNTY Length: 1.054 2045 LRTP:

Phase	Fund	2022/23	2023/24	2024/25	2025/26	2026/27	Total
PDE	TLWR	1,400,000	1,400,000	1,100,000	1,400,000	1,400,000	6,700,000
CAP	DSB2	1,400,000	0	0	0	0	0
		0	0	0	0	0	0
		0	0	0	0	0	0
		0	0	0	0	0	0
Total		2.800.000	1.400.000	1,100,000	1.400.000	1.400.000	6.700.000





4379081 SR 45 (US 41) FROM GOLDEN GATE PARKWAY TO 5TH AVENUE SOUTH

**Project Description:** ROW SURVEY FOR DRAINAGE PROJECT Prior Years Cost:

Future Years Cost:

Work Summary: FLEXIBLE PAVEMENT RECONSTRUCT Total Project Cost: 110,000

**Lead Agency:** FDOT **Length:** 2.107 **2045 LRTP:** P6-18

Phase	Fund	2022/23	2023/24	2024/25	2025/26	2026/27	Total
PE	DDR	110,000	0	0	0	0	110,000
		0	0	0	0	0	0
		0	0	0	0	0	0
		0	0	0	0	0	0
		0	0	0	0	0	0
Total		110,000	0	0	0	0	110,000





4415121 SR 45 (US 41) FROM S OF DUNRUSS CREEK TO S OF GULF PARK DR

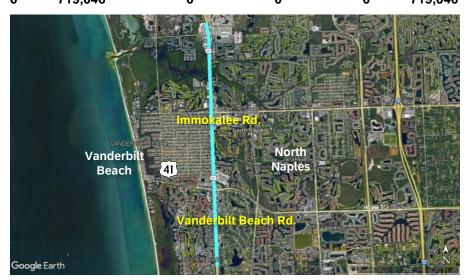
Project Description: Prior Years Cost:

Future Years Cost:

Work Summary: RESURFACING Total Project Cost:

**Lead Agency:** FDOT **Length:** 4.735 **2045 LRTP:** P6-18

Phase	Fund	2022/23	2023/24	2024/25	2025/26	2026/27	Total
CST	DDR	0	719,046	0	0	0	719,046
CST	DIH	0	0	0	0	0	0
CST	DS	0	0	0	0	0	0
		0	0	0	0	0	0
		0	0	0	0	0	0
Total		0	719,046	0	0	0	719,046





4415611 SR 90 FROM WHISTLER'S COVE TO COLLIER BLVD

Project Description: Prior Years Cost: 133,308

Future Years Cost: 0

Work Summary: RESURFACING Total Project Cost: 4,972,116

**Lead Agency:** FDOT **Length:** 1.405 **2045 LRTP:** P6-18

Phase	Fund	2022/23	2023/24	2024/25	2025/26	2026/27	Total
CST	ACNR	4,424,104	0	0	0	0	4,424,104
CST	DDR	506,932	0	0	0	0	506,932
CST	DIH	41,080	0	0	0	0	41,080
CST	DS	0	0	0	0	0	0
		0	0	0	0	0	0
Total		4.972.116	0	0	0	0	4.972.116





4440083 I-75 (SR 93) [E OF BRDG NOS. 030243/030244 - TOLL] W/O MP 33.989-46.0 SIS

Project Description: Prior Years Cost:

Future Years Cost: 0

Work Summary: RESURFACING Total Project Cost: 25,324,453

**Lead Agency:** FDOT **Length:** 24.138 **2045 LRTP:** P6-18

Phase	Fund	2022/23	2023/24	2024/25	2025/26	2026/27	Total
CST	DS	1,380,912	0	0	0	0	1,380,912
CST	DSB2	23,943,541	0	0	0	0	23,943,541
		0	0	0	0	0	0
		0	0	0	0	0	0
		0	0	0	0	0	0
Total		25,324,453	0	0	0	0	25,324,453

map pending from FDOT



4440084 I-75 (SR 93) FROM MILE POINT 33.989 TO MILE POINT 46.000

Project Description: Prior Years Cost: 0

Future Years Cost:

SIS

Work Summary: RESURFACING Total Project Cost: 24,682,301

**Lead Agency:** FDOT **Length:** 12.011 **2045 LRTP:** P6-18

Phase	Fund	2022/23	2023/24	2024/25	2025/26	2026/27	Total
CST	DSB2	0	0	24,682,301	0	0	24,682,301
		0	0	0	0	0	0
		0	0	0	0	0	0
		0	0	0	0	0	0
		0	0	0	0	0	0
Total		0	0	24,682,301	0	0	24,682,301

map pending from FDOT



4475561 I-75 (SR 93) FROM SR 951 TO LEE COUNTY LINE SIS

Project Description: Prior Years Cost:

Future Years Cost:

Work Summary: RESURFACING Total Project Cost: 36,800,544

**Lead Agency:** FDOT **Length:** 13.035 **2045 LRTP:** P6-18

Phase	Fund	2022/23	2023/24	2024/25	2025/26	2026/27	Total
CST	ACNP	0	36,800,544	0	0	0	36,800,544
		0	0	0	0	0	0
		0	0	0	0	0	0
		0	0	0	0	0	0
		0	0	0	0	0	0
Total		0	36,800,544	0	0	0	36,800,544





4489291 SR 29 FROM N OF WAGON WHEEL RD TO S OF I-75 SIS

Project Description: Prior Years Cost:

Future Years Cost:

Work Summary: RESURFACING Total Project Cost: 7,307,898

**Lead Agency:** FDOT **Length:** 4.203 **2045 LRTP:** P6-18

Phase	Fund	2022/23	2023/24	2024/25	2025/26	2026/27	Total
PE	DDR	1,056,491	0	0	0	0	1,056,491
PE	DIH	10,000	0	0	0	0	10,000
CST	DDR	0	0	668,141	0	0	668,141
CST	DIH	0	0	5,430	0	0	5,430
CST	SA	0	0	5,567,836	0	0	5,567,836
Total		1,066,491	0	6,241,407	0	0	7,307,898





4489301 SR 45 (US 41) FROM N OF THOMASSON DR TO S OF SW BLVD

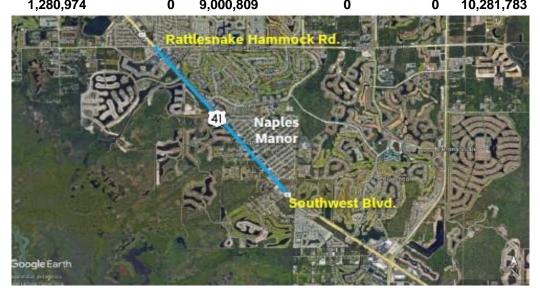
Project Description: Prior Years Cost:

Future Years Cost: 0

Work Summary: RESURFACING Total Project Cost: 10,281,783

**Lead Agency**: FDOT **Length**: 2.873 **2045 LRTP**: p6-18

Phase	Fund	2022/23	2023/24	2024/25	2025/26	2026/27	Total
PE	DDR	1,270,974	0	0	0	0	1,270,974
PE	DIH	10,000	0	0	0	0	10,000
CST	ACNR	0	0	7,958,998	0	0	7958998
CST	DDR	0	0	1,036,381	0	0	1036381
CST	DIH	0	0	5,430	0	0	5430
Total		1,280,974	0	9,000,809	0	0	10,281,783





4491431 SR 29 NORTH OF PANTHER REFUGE SIS

Project Description: Prior Years Cost: 1,000,000

Future Years Cost: 0

Work Summary: PEDESTRIAN/WILDLIFE UNDERPASS Total Project Cost: 1,005,000

**Lead Agency**: FDOT **Length**: 1.52 **2045 LRTP**: p6-18

Phase	Fund	2022/23	2023/24	2024/25	2025/26	2026/27	Total
PE	DIH	5,000	0	0	0	0	5,000
		0	0	0	0	0	0
		0	0	0	0	0	0
		0	0	0	0	0	0
		0	0	0	0	0	0
Total		5,000	0	0	0	0	5,000





4496681 IMMOKALEE COMMUNITY - FROM E OF MAIN ST (SR 29) TO E OF TRADEPORT PKWY

Project Description: Prior Years Cost:

Future Years Cost: 0

Work Summary: RESURFACING Total Project Cost: 998,719

**Lead Agency**: FDOT **Length**: 1.01 **2045 LRTP**: p6-18

Phase	Fund	2022/23	2023/24	2024/25	2025/26	2026/27	Total
CST	LF	180,097	0	0	0	0	180,097
CST	SCRC	818,622	0	0	0	0	818,622
		0	0	0	0	0	0
		0	0	0	0	0	0
		0	0	0	0	0	0
Total		998,719	0	0	0	0	998,719





4393144 COLLIER COUNTY MPO FY 2022/2023-2023/2024 UPWP

Project Description: UPWP Prior Years Cost: NA

Future Years Cost: NA

Work Summary: TRANSPORTATION PLANNING Total Project Cost: NA

Lead Agency: MPO Length: NA 2045 LRTP: P6-2, Table 6-1

Phase	Fund	2022/23	2023/24	2024/25	2025/26	2026/27	Total
PLN	PL	855,793	780,431	0	0	0	1,636,224
		0	0	0	0	0	0
		0	0	0	0	0	0
		0	0	0	0	0	0
		0	0	0	0	0	0
Total	_	855,793	780,431	0	0	0	1.636.224





G-1 SECTION G - PLANNING

4393145 COLLIER COUNTY MPO FY 2024/2025-2025/2026 UPWP SIS

Project Description: UPWP Prior Years Cost: NA

Future Years Cost: NA

Work Summary: TRANSPORTATION PLANNING Total Project Cost: 1,589,204

**Lead Agency:** MPO **Length:** 3.484 **2045 LRTP:** P6-2, Table 6-1

Phase	Fund	2022/23	2023/24	2024/25	2025/26	2026/27	Total
PLN	PL	0	0	789,816	799,388	0	1,589,204
		0	0	0	0	0	0
		0	0	0	0	0	0
		0	0	0	0	0	0
		0	0	0	0	0	0
Total		0	0	789.816	799.388	0	1.589.204





4393146 COLLIER COUNTY MPO FY 2026/2027-2027/2028 UPWP SIS

Project Description: UPWP Prior Years Cost: NA

Future Years Cost: NA

Work Summary: TRANSPORTATION PLANNING Total Project Cost: NA

Lead Agency: MPO Length: NA 2045 LRTP: P6-2, Table 6-1

Phase	Fund	2022/23	2023/24	2024/25	2025/26	2026/27	Total
PLN	PL	0	0	0	0	799,388	799,388
		0	0	0	0	0	0
		0	0	0	0	0	0
		0	0	0	0	0	0
		0	0	0	0	0	0
Total		0	0	0	0	799,388	799,388





G-3 SECTION G - PLANNING

4101201 COLLIER COUNTY FTA SECTION 5311 OPERATING ASSISTANCE

Project Description: RURAL & SMALL AREAS PARATRANSIT OPERATING & ADMIN ASST

Work Summary: OPERATING/FIXED ROUTE

Lead Agency: COLLIER COUNTY Length: NA

Phase	Fund	2022/23	2023/24	2024/25	2025/26	2026/27	Total
OPS	DU	404,525	379,787	484,276	581,826	657,432	2,507,846
OPS	LF	404,525	379,787	484,276	581,826	657,432	2,507,846
		0	0	0	0	0	0
		0	0	0	0	0	0
		0	0	0	0	0	0
Total		809,050	759,574	968,552	1,163,652	1,314,864	5,015,692





NA NA

NA

p5-3, Table 5-1

Prior Years Cost:

**Future Years Cost:** 

**Total Project Cost:** 

2045 LRTP:



H-1 SECTION H - TRANSIT

4101391 COLLIER COUNTY STATE TRANSIT BLOCK GRANT OPERATING ASSISTANCE

Project Description: COLLIER COUNTY TSMCA Prior Years Cost: N/A

Work Summary: OPERATING/ADMIN. ASSISTANCE Future Years Cost: N/A

Total Project Cost: N/A

Lead Agency: COLLIER COUNTY Length: 3

Phase	Fund	2022/23	2023/24	2024/25	2025/26	2026/27	Total
OPS	DDR	896,534	0	0	1,256,532	1,301,549	3,454,615
OPS	DPTO	259,876	1,184,401	1,219,934	0	0	2,664,211
OPS	DS	0	0	0	0	0	0
OPS	LF	1,156,410	1,184,401	1,219,934	1,256,532	1,301,549	6,118,826
		0	0	0	0	0	0
Total		2,312,820	2,368,802	2,439,868	2,513,064	2,603,098	12,237,652





p5-3, Table 5-1

2045 LRTP:



H-2 SECTION H - TRANSIT

4101461 COLLIER COUNTY FTA SECTION 5307 CAPITAL ASSISTANCE

**Project Description:** 

Work Summary: CAPITAL FOR FIXED ROUTE

Lead Agency: COLLIER COUNTY Length: NA

Phase	Fund	2022/23	2023/24	2024/25	2025/26	2026/27	Total
CAP	FTA	3,418,565	3,760,421	4,136,463	4,550,109	4,741,514	20,607,072
CAP	LF	854,641	940,105	1,034,116	1,137,527	1,185,379	5,151,768
		0	0	0	0	0	0
		0	0	0	0	0	0
		0	0	0	0	0	0
Total		4,273,206	4,700,526	5,170,579	5,687,636	5,926,893	25,758,840

ride CAT COLLIER AREA TRANSIT

Prior Years Cost: 226,000

Future Years Cost: N/A

Total Project Cost: N/A

**2045 LRTP:** p5-3, Table 5-1





H-3 SECTION H - TRANSIT

4101462 COLLIER COUNTY FTA SECTION 5307 OPERATING ASSISTANCE

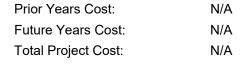
Project Description: FIXED ROUTE OPERATING ASSISTANCE

Work Summary: OPERATING FOR FIXED ROUTE

Lead Agency: COLLIER COUNTY Length: NA

Phase	Fund	2022/23	2023/24	2024/25	2025/26	2026/27	Total
OPS	FTA	442,610	807,700	798,900	500,000	75,490	2,624,700
OPS	LF	442,610	807,700	798,900	500,000	75,490	2,624,700
		0	0	0	0	0	0
		0	0	0	0	0	0
		0	0	0	0	0	0
Total	•	885.220	1.615.400	1.597.800	1.000.000	150.980	5.249.400





**2045 LRTP:** p5-3, Table 5-1





H-4 SECTION H - TRANSIT

4340301 COLLIER CO./BONITA SPRINGS UZA FTA SECTION 5339 CAPITAL ASSISTANCE

Project Description: PURCHASE VEHICLES & EQUIPMENT Prior Years Cost: N/A

Work Summary: CAPITAL FOR FIXED ROUTE Total Project Cost: N/A

Lead Agency: COLLIER COUNTY Length: NA

Phase	Fund	2022/23	2023/24	2024/25	2025/26	2026/27	Total
CAP	FTA	463,031	509,334	560,267	616,294	592,009	2,740,935
CAP	LF	115,758	127,333	140,067	154,073	148,002	685,233
		0	0	0	0	0	0
		0	0	0	0	0	0
		0	0	0	0	0	0
Total		578,789	636,667	700,334	770,367	740,011	3,426,168





N/A

p5-3, Table 5-1

**Future Years Cost:** 

2045 LRTP:



H-5 SECTION H - TRANSIT

4417841 IMMOKALEE ARPT ENVIRONMENTAL STUDY FOR RUNWAY 9/27 EXTENSION

Project Description:

Work Summary: AVIATION ENVIRONMENTAL PROJECT

Lead Agency: **COLLIER COUNTY** Length: NA 2025/26 Total **Phase Fund** 2022/23 2023/24 2024/25 2026/27 CAP DDR 0 0 0 10,000 0 10,000 CAP FAA 0 0 0 180,000 0 180,000 LF CAP 0 0 0 10,000 0 10,000 0 0 0 0 0 0 0 0 0 0 0





Total

Prior Years Cost: 258,212

Future Years Cost:

Total Project Cost: 458,212

**2045 LRTP:** p5-7, Table 5-3



J-1 SECTION J- AVIATION

4463531 NAPLES MUNICIPAL AIRPORT SOUTH QUADRANT BOX AND T-HANGARS

Project Description:COLLIER COUNTY TSMCAPrior Years Cost:Future Years Cost:

Work Summary: AVIATION REVENUE/OPERATIONAL

**Lead Agency:** NAPLES AIRPORT AUTH **Length:** 3.484 **2045 LRTP:** p5-7, Table 5-3

Phase	Fund	2022/23	2023/24	2024/25	2025/26	2026/27	Total
CAP	DDR	0	0	0	0	2,500,000	2,500,000
CAP	DPTO	0	0	0	2,500,000	0	2,500,000
		0	0	0	0	0	0
		0	0	0	0	0	0
		0	0	0	0	0	0
Total		0	0	0	2,500,000	2,500,000	5,000,000





J -2 SECTION J - AVIATION

**Total Project Cost:** 

SIS

5,000,000

4463581 IMMOKALEE REGIONAL ARPT AIRPARK BLVD EXTENSION

SIS

Project Description: Prior Years Cost: 226,000

Future Years Cost: N/A

Work Summary: AVIATION CAPACITY PROJECT Total Project Cost: 3,226,000

Lead Agency: COLLIER COUNTY Length: NA 2045 LRTP: p5-7, Table 5-3

Phase	Fund	2022/23	2023/24	2024/25	2025/26	2026/27	Total
CAP	DPTO	0	0	0	0	3,000,000	3,000,000
		0	0	0	0	0	0
		0	0	0	0	0	0
		0	0	0	0	0	0
		0	0	0	0	0	0
Total		0	0	0	0	3,000,000	3,000,000





J-3 SECTION J - AVIATION

4463591 IMMOKALEE REGIONAL ARPT PERIMETER ROAD / TAXIWAY A MODIFICATION

Project Description: Prior Years Cost: 263,700

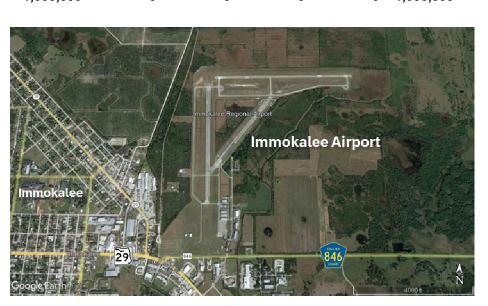
Future Years Cost: 0

### Jork Summary: AVIATION PRESERVATION PROJECT Total Project Cost: 1.263.700

Work Summary: AVIATION PRESERVATION PROJECT Total Project Cost: 1,263,700

Lead Agency: COLLIER COUNTY Length: NA 2045 LRTP: p5-7, Table 5-3

Phase	Fund	2022/23	2023/24	2024/25	2025/26	2026/27	Total
CAP	DDR	50,000	0	0	0	0	50,000
CAP	FAA	900,000	0	0	0	0	900,000
CAP	LF	50,000	0	0	0	0	50,000
		0	0	0	0	0	0
		0	0	0	0	0	0
Total		1,000,000	0	0	0	0	1,000,000





J-4 SECTION J - AVIATION

4463601 MARCO ISLAND EXED ARPT MAINTENANCE FACILITY

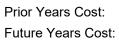
**Project Description:** 

Work Summary: AVIATION REVENUE/OPERATIONAL

Lead Agency: COLLIER COUNTY Length: NA

Phase	Fund	2022/23	2023/24	2024/25	2025/26	2026/27	Total
CAP	DPTO	0	0	0	600,000	0	600,000
CAP	LF	0	0	0	150,000	0	150,000
		0	0	0	0	0	0
		0	0	0	0	0	0
		0	0	0	0	0	0
Total		0	0	0	750,000	0	750,000





Total Project Cost: 750,000

**2045 LRTP:** p5-7, Table 5-3





J-5 SECTION J - AVIATION

4463611 **IMMOKALEE REGIONAL ARPT FUEL FARM** 

**Project Description:** 

**Work Summary:** AVIATION REVENUE/OPERATIONAL

Lead Agency: **COLLIER COUNTY** Length:

Phase	Fund	2022/23	2023/24	2024/25	2025/26	2026/27	Total
CAP	DPTO	0	0	0	0	800,000	800,000
CAP	LF	0	0	0	0	200,000	200,000
		0	0	0	0	0	0
		0	0	0	0	0	0
		0	0	0	0	0	0
Total		0	0	0	0	1,000,000	1,000,000







J-6 **SECTION J - AVIATION** 

Prior Years Cost:

2045 LRTP:

Future Years Cost: **Total Project Cost:** 

1,000,000

p5-7, Table 5-3

4463621 MARCO ISLAND EXEC ARPT FUEL FARM EXPANSION

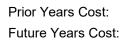
**Project Description:** 

Work Summary: AVIATION REVENUE/OPERATIONAL

Lead Agency: COLLIER COUNTY Length: N/A

Phase	Fund	2022/23	2023/24	2024/25	2025/26	2026/27	Total
CAP	DPTO	0	300,000	0	0	0	300,000
CAP	LF	0	75,000	0	0	0	75,000
		0	0	0	0	0	0
		0	0	0	0	0	0
		0	0	0	0	0	0
Total		0	375,000	0	0	0	375,000





Total Project Cost: 375,000

**2045 LRTP:** p5-7, Table 5-3





J-7 SECTION J- AVIATION

4463851 NAPLES MUNICIPAL AIRPORT EAST QUADRANT APRON CONSTRUCTION

Project Description:Prior Years Cost:Future Years Cost:Future Years Cost:

Work Summary: AVIATION CAPACITY PROJECT Total Project Cost: 10,300,000

**Lead Agency:** FDOT **Length:** 2045 LRTP: p5-7, Table 5-3

Phase	Fund	2022/23	2023/24	2024/25	2025/26	2026/27	Total
CAP	DPTO	0	0	0	515,000	0	515,000
CAP	FAA	0	0	0	9,270,000	0	9,270,000
CAP	LF	0	0	0	515,000	0	515,000
		0	0	0	0	0	0
		0	0	0	0	0	0
Total		0	0	0	10,300,000	0	10,300,000





J-8 SECTION J - AVIATION

4487171 IMMOKALEE REGIONAL ARPT ENVIRONMENTAL ASSESSMNT AIRPARK EXTENSION

Project Description:

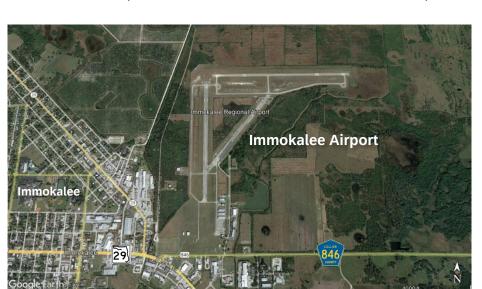
Prior Years Cost:

Future Years Cost:

Work Summary: AVIATION ENVIRONMENTAL PROJECT Total Project Cost: 166,700

Lead Agency: COLLIER COUNTY Length: N/A 2045 LRTP: p5-7, Table 5-3

Total		0	0 <b>166,700</b>	0	0	0	0 166,700
		0	0	0	0	0	0
CAP	LF	0	8,335	0	0	0	8,335
CAP	FAA	0	150,030	0	0	0	150,030
CAP	DDR	0	8,335	0	0	0	8,335
Phase	Fund	2022/23	2023/24	2024/25	2025/26	2026/27	Total





J-9 SECTION J - AVIATION

4503161 MARCO ISLAND AIRPORT JET-A REFUELER

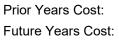
**Project Description:** 

Work Summary: AVIATION REVENUE/OPERATIONAL

Lead Agency: COLLIER COUNTY Length:

Phase	Fund	2022/23	2023/24	2024/25	2025/26	2026/27	Total
CAP	DDR	0	0	200,000	0	0	200,000
CAP	LF	0	0	50,000	0	0	50,000
		0	0	0	0	0	0
		0	0	0	0	0	0
		0	0	0	0	0	0
Total		0	0	250,000	0	0	250,000





Total Project Cost: 250,000

**2045 LRTP:** p5-7, Table 5-3





J-10 SECTION J - AVIATION

# EXECUTIVE SUMMARY DISTRIBUTION ITEM 10A

Administrative Modification #4 to the FY 2022-2026 Transportation Improvement Program (TIP)

**OBJECTIVE:** To distribute an Administrative Modification to the FY 2022-2026 TIP.

<u>CONSIDERATIONS</u>: The MPO processed an Administrative Modification requested by Collier County to reflect a change to the following project in the FY 2022-2026 TIP. The MPO Director has confirmed that FDOT concurs with this change.

**440435 – 1: Collier County Traffic Signal Timing -** Move \$50,000 from Construction (CST) in FY23 to Preliminary Engineering (PE) in FY22 for a net change of \$0. The modification is necessary to correct a programming error in that there is no construction phase. The revised signal timing will be implemented as part of the design phase.

The Administrative Modification shown in **Attachment 1** became effective upon approval by the MPO Executive Director. The actions taken are consistent with the MPO's Public Participation Plan (PPP) which states that Administrative Modifications do not require public review and comment, are included as distribution items in the Citizens and Technical Advisory Committees (CAC/TAC) and MPO Board agenda packets, posted on the MPO website and distributed via listservs.

**STAFF RECOMMENDATION:** For the Committee to receive notice of Administrative Modification #4 to the FY 2022-2026 TIP.

Prepared By: Anne McLaughlin, MPO Director

Attachments:

1. Administrative Modification #4 FY2022-2026 TIP

## TIP Administrative Modification for MPO Executive Director Approval for FY 2021/22 through FY 2025/26 TIP

<u>Action</u>	<u>FPN</u>	Project Name	Description & Limits	Requested By	<u>Fund</u>	Phase	FY	Amount
Move \$50,000 from CST in FY23 to PE in FY22 for a net change of \$0	440435-1	Collier County Traffic Signal Timing Optimization at Various Locations	NA	Collier County	SU	PE	22	50,000
Move \$50,000 from CST in FY23 to PE in FY22 for a net change of \$0	440435-1	Collier County Traffic Signal Timing Optimization at Various Locations	NA	Collier County	SU	CST	23	-\$50,000
Total Change								\$0

Responsible Agency: Collier County

TIP Reference Page: Section D Congestion Management p8

2040 LRTP Reference Page: p6-2, Table 6-1

COLLIER METROPOLITAN PLANNING ORGANIZATION

Approved By:

Anne McLaughlin, MPO Executive Director

Date.

e: 3

#### 4404351 COLLIER COUNTY TRAFFIC SIGNAL TIMING OPTIMIZATION AT VARIOUS LOCATIONS

Project Description:

Prior Years Cost: N/A

Future Years Cost: N/A
Total Project Cost: N/A

Work Summary: TRAFFIC SIGNAL UPDATE 2045 LRTP: P6-2, Table 6-1

Lead Agency: COLLIER COUNTY Length: N/A

2021/22 2022/23 2023/24 2024/25 2025/26 Phase Fund Total 401,000 0 PΕ SU 0 0 0 401,000 0 0 0 0 0 0

0

0

401,000



Total

## McLaughlinAnne

From: TischMichael

Sent: Wednesday, March 30, 2022 12:27 PM

**To:** Peters, Victoria

**Cc:** McLaughlinAnne; LantzLorraine; KhawajaAnthony; McClearyMark; OrdonezChristopher;

PhilipsScott; OteroBrandy

**Subject:** FPN 440435-1 Collier County Traffic Signal Timing Optimization at Various Locations -

Funding Re-allocation within Project

#### Victoria,

Per our phone conversation this morning, the above project was programmed with \$50k in the construction phase, but those dollars need to be shifted to the design phase for a total of \$401k. The justification is that we do not have a construction phase, just design.

FPN:	4404351	Project/Location :	COLLIER COUNTY TRAFFIC SIGNAL TIMING OPTIMIZATION AT VARIOUS LOCATIONS	Phase	Fund	2020/2021	2021/2022	2022/2023	2023/2024	2024/2025
Desci	TRAFFIC SI	GNAL UPDATE	of the same of the	PE	SU	\$0	\$351,000	\$0	\$0	\$0
			00 End Mile Post: 0.000	CST	SU	\$0	\$0	\$50,000	\$0	\$0
Comme		begin mile rose rose	Life Mile 1 Oct Over	Projec	t Total:	\$0	\$351,000	\$50,000	\$0	\$0

Please let me know if you have any questions or concerns.

#### Regards,

Michael P. Tisch, FCCM Project Manager



## Transportation Management Services Department Transportation Engineering Division

2885 South Horseshoe Drive Naples, Florida 34104 (239) 252-5839 (Direct)

Michael.Tisch@colliercountyfl.gov

Under Florida Law, e-mail addresses are public records. If you do not want your e-mail address released in response to a public records request, do not send electronic mail to this entity. Instead, contact this office by telephone or in writing.